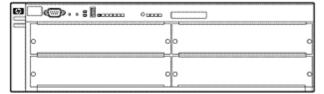
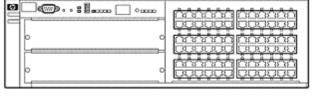
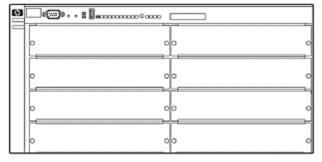
Overview



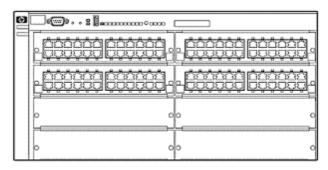
HP 4204 vl Switch Chassis



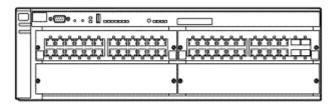
HP 4202-72 vl Switch



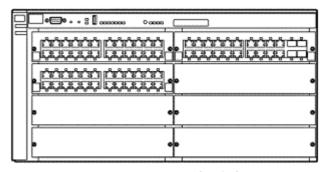
HP 4208 vl Switch Chassis



HP 4208-96 vl Switch



HP 4204-44G-4SFP vl Switch



HP 4208-68G-4SFP vl Switch

Models

HP 4204 vl Switch Chassis	J8770A
HP 4202-72 vl Switch	J8772B
HP 4208 vl Switch Chassis	J8773A
HP 4208-96 vl Switch	J8775B
HP 4204-44G-4SFP vl Switch	J9064A
HP 4208-68G-4SFP vl Switch	J9030A



Overview

Key features

- Access layer
- Layer 2 plus Static IP routing
- Scalable 10/100/1000 connectivity
- 10-GbE uplinks

Product overview

The HP 4200 vl Switch Series consists of modular chassis that provide a flexible, cost-effective LAN solution as an alternative to stackables. These switches offer a proven chassis form factor with high quality and reliability in 10/100, 10/100/1000, and 10-Gigabit scalable solutions that integrate easily into any network.

Features and Benefits

Quality of Service (QoS)

- Traffic prioritization (IEEE 802.1p): allows real-time traffic classification into eight priority levels mapped to eight queues
- Class of Service (CoS): sets the IEEE 802.1p priority tag based on IP address, IP Type of Service (ToS), Layer 3 protocol, TCP/UDP port number, source port, and DiffServ
- Layer 4 prioritization: enables prioritization based on TCP/UDP port numbers

Management

• **Uni-Directional Link Detection** (UDLD): monitors cable between two switches and shuts down the ports on both ends if the cable is broken, turning the bi-directional link into uni-directional; this prevents network problems such as loops

Connectivity

Auto-MDIX: automatically adjusts for straight-through or crossover cables on all 10/100 and 10/100/1000 ports

Performance

• **Architecture**: up to 76.8 Gbps crossbar switching fabric provides wire-speed intra- and inter-module switching with up to 48 million pps throughput built on HP custom-designed ASIC technology

Resiliency and high availability

- IEEE 802.3ad Link Aggregation Control Protocol (LACP) and HP port trunking: support up to 60 trunks, each with up to 8 links (ports) per trunk
- IEEE 802.1s Multiple Spanning Tree Protocol: provides high link availability in multiple VLAN environments by allowing multiple spanning trees; encompasses IEEE 802.1D Spanning Tree Protocol and IEEE 802.1w Rapid Spanning Tree Protocol
- Hot-swappable modules: permit modules and mini-GBICs to be added or swapped without interrupting the network
- Optional redundant power supply: provides uninterrupted power; allows hot-swapping of one of the two supplies when
 installed

Manageability

- **sFlow** (RFC 3176): wire-speed traffic accounting and monitoring
- RMON and XRMON: provide advanced monitoring and reporting capabilities for statistics, history, alarms, and events
- Dual flash images: provides independent primary and secondary operating system files for backup while upgrading



Overview

- Multiple configuration files: allows a configuration file to be stored to flash image
- Friendly port names: allow assignment of descriptive names to ports
- **Stacking capability**: single IP address management for a virtual stack of up to 16 switches, including the HP 2500 Series, 2510 Series, 2600 Series, 2800 Series, 2810 Series, 2900 Series, 3400 cl Series, 3500 yl Series, 4200 vl Series, 6108, 6200 yl, and 6400 cl Series Switches
- Find-Fix-Inform: finds and fixes common network problems automatically, then informs administrator
- **Software updates**: free downloads from the Web
- Troubleshooting: ingress and egress port monitoring enable network problem solving

Layer 2 switching

- VLAN support and tagging: supports IEEE 802.1Q (4,094 VLAN IDs) and 256 VLANs simultaneously
- GARP VLAN Registration Protocol (GVRP): allows automatic learning and dynamic assignment of VLANs

Layer 3 routing

 Basic IP routing: enables automatic routing to the connected VLANs and up to 16 static routes, including one default route, in IP networks

Security

- Multiple user authentication methods:
 - IEEE 802.1X: industry-standard method of user authentication using an IEEE 802.1X supplicant on the client in conjunction with a RADIUS server
 - O Web-based authentication: similar to IEEE 802.1X, it provides a browser-based environment to authenticate clients that do not support the IEEE 802.1X supplicant
 - MAC-based authentication: client is authenticated with the RADIUS server based on the client's MAC address
- Authentication flexibility:
 - Multiple IEEE 802.1X users per port: provides authentication of up to eight IEEE 802.1X users per port; prevents user
 "piggybacking" on another user's IEEE 802.1X authentication
- Dynamic ARP protection: blocks ARP broadcasts from unauthorized hosts, preventing eavesdropping or theft of network data
- Port security: allows access only to specified MAC addresses, which can be learned or specified by the administrator
- MAC address lockout: prevents particular configured MAC addresses from connecting to the network
- **Secure File Transfer Protocol** (FTP): allows secure file transfer to and from the switch; protects against unwanted file downloads or unauthorized copying of switch configuration file
- RADIUS/TACACS+: eases switch management security administration by using a password authentication server
- **Source-port filtering**: allows only specified ports to communicate with each other
- Secure Shell (SSHv2): encrypts all transmitted data for secure, remote command-line interface (CLI) access over IP networks
- Secure Sockets Layer (SSL): encrypts all HTTP traffic, allowing secure access to the browser-based management GUI in the switch
- Switch management logon security: can require either RADIUS or TACACS+ authentication for secure switch CLI logon
- **Custom banner**: displays security policy when users log in to the switch
- STP BPDU port protection: blocks Bridge Protocol Data Units (BPDUs) on ports that do not require BPDUs, preventing forged BPDU attacks

Convergence

- IP multicast (data-driven IGMPv3): automatically prevents flooding of IP multicast traffic
- **IEEE 802.1AB Link Layer Discovery Protocol** (LLDP): is an automated device discovery protocol for easy mapping by network management applications



Overview

• **LLDP-MED** (Media Endpoint Discovery): is a standard extension of LLDP that stores values for parameters such as QoS and VLAN to automatically configure network devices such as IP phones

Warranty and Support

- **Lifetime warranty**: for as long as you own the product with advance replacement and next-business-day delivery (available in most countries)*
- **Electronic and telephone support**: limited electronic and telephone support is available from HP; refer to: www.hp.com/networking/warranty for details on the support provided and the period during which support is available
- **Software releases**: refer to: www.hp.com/networking/warranty for details on the software releases provided and the period during which software releases are available for your product(s)



^{*} Hardware warranty replacement for as long as you own the product, with next business day advance replacement (available in most countries) with a five-year hardware warranty replacement for the disk drive included with HP AllianceONE Services zl Module, HP Threat Management Services zl Module, HP PCM+ Agent with AllianceONE Services zl Module, and HP E-MSM765 zl Mobility Controller. For details, refer to the HP Software License, Warranty, and Support booklet at: www.hp.com/networking/warranty.

Technical Specifications

HP 4204 vl Switch Chassis Ports 4 open module slots

(J8770A)

Supports a maximum of 96 autosensing 10/100 ports or 96 autosensing

10/100/1000 ports or 16 mini-GBICs or 4 10-GbE ports, or a combination

Power supplies 2 power supply slots

includes: 1 x J4839A (HP ql/xl/vl Switch Redundant Power Supply)

Physical characteristics Dimensions 15.3(d) x 17.4(w) x 5.25(h) in. (38.86 x 44.2 x

13.34 cm) (3U height)

Weight 20.75 lb. (9.41 kg), Fully loaded

Fabric Motorola PowerPC MPC8245 @ 330 MHz, 24 MB Memory and processor

flash, 64 MB SDRAM; packet buffer size: 36 MB

Mounting Mounts in an EIA-standard 19 in. telco rack or equipment cabinet (hardware

included); horizontal surface mounting only

Performance Latency <6 us (FIFO)

> **Throughput** Up to 24 million pps

Switch fabric speed 38.4 Gbps

Environment Operating temperature 32°F to 104°F (0°C to 40°C)

Operating relative

humidity

15% to 95% @ 104°F (40°C), noncondensing

Nonoperating/Storage

temperature

-40°F to 158°F (-40°C to 70°C)

Nonoperating/Storage

relative humidity

15% to 95% @ 149°F (65°C), noncondensing

Altitude up to 15,000 ft. (4.6 km)

Acoustic Power: 64.2 dB; DIN 45635T.19 per ISO 7779

Electrical characteristics Maximum heat

dissipation

2152 BTU/hr (2270 kJ/hr)

Voltage 100-127 / 200-240 VAC

Current 8.2 / 3.8 A Maximum power rating 630 W Frequency 50 / 60 Hz

Notes Maximum power rating and maximum heat

> dissipation are he worst-case theoretical maximum numbers provided for planning the infrastructure with 100% traffic, all ports plugged

in, and all modules populated.

Safety CSA 22.2 No. 950; UL 60950; EN 60950

Emissions FCC Class A; VCCI Class A; EN 55022/CISPR 22 Class A; CISPR 22 Class A; EN

55024; IEC/EN 61000-3-2; IEC/EN 61000-3-3

Immunity EN EN 55024, CISPR 24

> **ESD** IEC 61000-4-2 Radiated IEC 61000-4-3 **EFT/Burst** IEC 61000-4-4



Technical Specifications

 Surge
 IEC 61000-4-5

 Conducted
 IEC 61000-4-6

 Power frequency
 IEC 61000-4-8

magnetic field

Voltage dips and IEC 61000-4-11

interruptions

Harmonics EN 61000-3-2, IEC 61000-3-2 **Flicker** EN 61000-3-3, IEC 61000-3-3

Management HP PCM+; HP PCM (included); command-line interface; Web browser;

configuration menu; out-of-band management (DB-9 serial port console);

IEEE 802.3 Ethernet MIB; Repeater MIB; Ethernet Interface MIB

Notes When using mini-GBICs with this product, mini-GBICs with revision "B" (product

number ends with the letter "B", e.g., J4858B, J4859B) or later are required. When using mini-GBICs with this product, mini-GBICs with revision "B" or later (product number ends with the letter "B" or later, e.g., J4858B, J4859C) are

required.

Services 3-year, 4-hour onsite, 13x5 coverage for hardware (UE241E)

3-year, 4-hour onsite, 24x7 coverage for hardware (UE242E)

3-year, 4-hour onsite, 24x7 coverage for hardware, 24x7 software phone

support (UE243E)

3-year, 24x7 SW phone support, software updates (UE263E)

Installation with minimum configuration, system-based pricing (U4827E) Installation with HP-provided configuration, system-based pricing (U4831E)

4-year, 4-hour onsite, 13x5 coverage for hardware (UR876E) 4-year, 4-hour onsite, 24x7 coverage for hardware (UR877E)

4-year, 4-hour onsite, 24x7 coverage for hardware, 24x7 software phone

(UR878E)

4-year, 24x7 SW phone support, software updates (UR879E) 5-year, 4-hour onsite, 13x5 coverage for hardware (UR880E) 5-year, 4-hour onsite, 24x7 coverage for hardware (UR881E)

5-year, 4-hour onsite, 24x7 coverage for hardware, 24x7 software phone

(UR882E)

5-year, 24x7 SW phone support, software updates (UR883E)

3 Yr 6 hr Call-to-Repair Onsite (UW347E) 4 Yr 6 hr Call-to-Repair Onsite (UW348E) 5 Yr 6 hr Call-to-Repair Onsite (UW349E)

Refer to the HP website at: www.hp.com/networking/services for details on the service-level descriptions and product numbers. For details about services and response times in your area, please contact your local HP sales office.

HP 4202-72 vl Switch (J8772B)

Ports

2 open module slots

72 autosensing 10/100 ports (IEEE 802.3 Type 10Base-T, IEEE 802.3u Type

100Base-TX); Media Type: Auto-MDIX; Duplex: half or full

Supports a maximum of 120 autosensing 10/100 ports or 48 Gigabit ports or

8 mini-GBICs or 2 10-GbE ports, or a combination



Technical Specifications

Power supplies 2 power supply slots

includes: 1 x J4839A (HP gl/xl/vl Switch Redundant Power Supply)

Physical characteristics Dimensions 15.3(d) x 17.4(w) x 5.25(h) in. (38.86 x 44.2 x

13.34 cm) (3U height)

Weight 23.81 lb. (10.8 kg), Fully loaded

Motorola PowerPC MPC8245 @ 330 MHz, 24 MB **Memory and processor Fabric**

flash, 64 MB SDRAM; packet buffer size: 36 MB

Mounting Mounts in an EIA-standard 19 in. telco rack or equipment cabinet (hardware

included); horizontal surface mounting only

Performance Latency <6 us (FIFO)

> Throughput up to 22.4 million pps

33.6 Gbps Switch fabric speed

Environment 32°F to 104°F (0°C to 40°C) Operating temperature

> Operating relative 15% to 95% @ 104°F (40°C), noncondensing

humidity

Nonoperating/Storage temperature

Nonoperating/Storage

relative humidity

15% to 95% @ 149°F (65°C), noncondensing

-40°F to 158°F (-40°C to 70°C)

Altitude up to 15,000 ft. (4.6 km)

Acoustic Power: 64.2 dB; DIN 45635T.19 per ISO 7779

Electrical characteristics Maximum heat 2152 BTU/hr (2270 kJ/hr)

dissipation

Voltage 100-127 / 200-240 VAC

Current 8.2 / 3.8 A **Maximum power rating** 630 W **Frequency** 50 / 60 Hz

Notes Maximum power rating and maximum heat

> dissipation are the worst-case theoretical maximum numbers provided for planning the infrastructure with 100% traffic, all ports plugged

in, and all modules populated.

Safety CSA 22.2 No. 950; UL 60950; EN 60950

Emissions FCC Class A; VCCI Class A; EN 55022/CISPR 22 Class A; CISPR 22 Class A; EN

55024; IEC/EN 61000-3-2; IEC/EN 61000-3-3

Immunity EN EN 55024, CISPR 24

> **ESD** IEC 61000-4-2 Radiated IEC 61000-4-3 **EFT/Burst** IEC 61000-4-4 Surge IEC 61000-4-5 **Conducted** IEC 61000-4-6

Technical Specifications

Power frequency

IEC 61000-4-8

magnetic field

Voltage dips and

IEC 61000-4-11

interruptions

Harmonics EN 61000-3-2, IEC 61000-3-2 **Flicker** EN 61000-3-3, IEC 61000-3-3

Management HP PCM+; HP PCM (included); command-line interface; Web browser;

configuration menu; out-of-band management (DB-9 serial port console);

IEEE 802.3 Ethernet MIB; Repeater MIB; Ethernet Interface MIB

Notes When using mini-GBICs with this product, mini-GBICs with revision "B" (product

number ends with the letter "B", e.g., J4858B, J4859B) or later are required. When using mini-GBICs with this product, mini-GBICs with revision "B" or later (product number ends with the letter "B" or later, e.g., J4858B, J4859C) are

required.

Services 3-year, 4-hour onsite, 13x5 coverage for hardware (UE247E)

3-year, 4-hour onsite, 24x7 coverage for hardware (UE248E)

3-year, 4-hour onsite, 24x7 coverage for hardware, 24x7 software phone

support (UE249E)

3-year, 24x7 SW phone support, software updates (UE265E)

Installation with minimum configuration, system-based pricing (U4827E) Installation with HP-provided configuration, system-based pricing (U4831E)

4-year, 4-hour onsite, 13x5 coverage for hardware (UR892E) 4-year, 4-hour onsite, 24x7 coverage for hardware (UR893E)

4-year, 4-hour onsite, 24x7 coverage for hardware, 24x7 software phone

(UR894E)

4-year, 24x7 SW phone support, software updates (UR895E) 5-year, 4-hour onsite, 13x5 coverage for hardware (UR896E) 5-year, 4-hour onsite, 24x7 coverage for hardware (UR897E)

5-year, 4-hour onsite, 24x7 coverage for hardware, 24x7 software phone

(UR898E)

5-year, 24x7 SW phone support, software updates (UR899E)

3 Yr 6 hr Call-to-Repair Onsite (UW353E) 4 Yr 6 hr Call-to-Repair Onsite (UW354E) 5 Yr 6 hr Call-to-Repair Onsite (UW355E)

Refer to the HP website at: www.hp.com/networking/services for details on the service-level descriptions and product numbers. For details about services and response times in your area, please contact your local HP sales office.

HP 4208 vl Switch Chassis Ports

(J8773A)

8 open module slots

Supports a maximum of 192 autosensing 10/100 ports or 192 autosensing 10/100/1000 ports or 32 mini-GBICs or 4 10-GbE ports, or a combination

Power supplies 2 power supply slots

includes: 1 x J4839A (HP gl/xl/vl Switch Redundant Power Supply)

Physical characteristics Dimensions 15.3(d) x 17.4(w) x 8.75(h) in. (38.86 x 44.2 x

22.23 cm) (5U height)

Weight 26.85 lb. (12.18 kg), Fully loaded



Technical Specifications

Memory and processor Fabric Motorola PowerPC MPC8245 @ 330 MHz, 24 MB

flash, 64 MB SDRAM; packet buffer size: 36 MB

Mounting Mounts in an EIA-standard 19 in. telco rack or equipment cabinet (hardware

included); horizontal surface mounting only

Performance Latency <6 µs (FIFO)

Throughput up to 48 million pps

Switch fabric speed 76.8 Gbps

Environment Operating temperature 32°F to 104°F (0°C to 40°C)

Operating relative

humidity

15% to 95% @ 104°F (40°C), noncondensing

Nonoperating/Storage

temperature

-40°F to 158°F (-40°C to 70°C)

Nonoperating/Storage

relative humidity

15% to 95% @ 149°F (65°C), noncondensing

Altitude up to 15,000 ft. (4.6 km)

Acoustic Power: 63.1 dB; DIN 45635T.19 per ISO 7779

Electrical characteristics Maximum heat

Maximum hea

2152 BTU/hr (2270 kJ/hr)

dissipation

Voltage 100-127 / 200-240 VAC

Current 8.2 / 3.8 A

Maximum power rating 630 W

Frequency 50 / 60 Hz

Notes Maximum power rating and maximum heat

dissipation are the worst-case theoretical maximum numbers provided for planning the infrastructure with 100% traffic, all ports plugged

in, and all modules populated.

Safety CSA 22.2 No. 950; UL 60950; EN 60950

Emissions FCC Class A: VCCI Class A: EN 55022/CISPR 22 Class A: CISPR 22 Class A: EN

55024; IEC/EN 61000-3-2; IEC/EN 61000-3-3

Immunity EN EN 55024, CISPR 24

 ESD
 IEC 61000-4-2

 Radiated
 IEC 61000-4-3

 EFT/Burst
 IEC 61000-4-4

 Surge
 IEC 61000-4-5

 Conducted
 IEC 61000-4-6

 Power frequency
 IEC 61000-4-8

magnetic field

Voltage dips and IEC 61000-4-11

interruptions

Harmonics EN 61000-3-2, IEC 61000-3-2 **Flicker** EN 61000-3-3, IEC 61000-3-3

Technical Specifications

Management HP PCM+; HP PCM (included); command-line interface; Web browser;

configuration menu; out-of-band management (DB-9 serial port console);

IEEE 802.3 Ethernet MIB; Repeater MIB; Ethernet Interface MIB

Notes When using mini-GBICs with this product, mini-GBICs with revision "B" (product

number ends with the letter "B", e.g., J4858B, J4859B) or later are required. When using mini-GBICs with this product, mini-GBICs with revision "B" or later (product number ends with the letter "B" or later, e.g., J4858B, J4859C) are

required.

Services 3-year, 4-hour onsite, 13x5 coverage for hardware (UE244E)

3-year, 4-hour onsite, 24x7 coverage for hardware (UE245E)

3-year, 4-hour onsite, 24x7 coverage for hardware, 24x7 software phone

support (UE246E)

3-year, 24x7 SW phone support, software updates (UF787E)

Installation with minimum configuration, system-based pricing (U4827E) Installation with HP-provided configuration, system-based pricing (U4831E)

4-year, 4-hour onsite, 13x5 coverage for hardware (UR908E) 4-year, 4-hour onsite, 24x7 coverage for hardware (UR909E)

4-year, 4-hour onsite, 24x7 coverage for hardware, 24x7 software phone

(UR910E)

4-year, 24x7 SW phone support, software updates (UR911E) 5-year, 4-hour onsite, 13x5 coverage for hardware (UR912E) 5-year, 4-hour onsite, 24x7 coverage for hardware (UR913E)

5-year, 4-hour onsite, 24x7 coverage for hardware, 24x7 software phone

(UR914E)

5-year, 24x7 SW phone support, software updates (UR915E)

3 Yr 6 hr Call-to-Repair Onsite (UW350E) 4 Yr 6 hr Call-to-Repair Onsite (UW351E) 5 Yr 6 hr Call-to-Repair Onsite (UW352E)

Refer to the HP website at: www.hp.com/networking/services for details on the service-level descriptions and product numbers. For details about services and response times in your area, please contact your local HP sales office.

HP 4208-96 vl Switch

(J8775B)

Included accessories

4 HP 24-port 10/100-TX vl Modules (J8765B)

Ports 4 open module slots

96 autosensing 10/100 ports (IEEE 802.3 Type 10Base-T, IEEE 802.3u Type

100Base-TX); Media Type: Auto-MDIX; Duplex: half or full

Supports a maximum of 192 autosensing 10/100 ports or 96 autosensing 10/100/1000 ports or 16 mini-GBICs or 4 10-GbE ports, or a combination

Power supplies 2 power supply slots

includes: 1 x J4839A (HP gl/xl/vl Switch Redundant Power Supply)

Physical characteristics Dimensions 15.3(d) x 17.4(w) x 8.75(h) in. (38.86 x 44.2 x

22.23 cm) (5U height)

Weight 32.3 lb. (14.65 kg), Fully loaded

Memory and processor Fabric Motorola PowerPC MPC8245 @ 330 MHz, 24 MB

flash, 64 MB SDRAM; packet buffer size: 36 MB

Technical Specifications

Mounting Mounts in an EIA-standard 19 in. telco rack or equipment cabinet (hardware

included); horizontal surface mounting only

Performance Latency <6 μs (FIFO)

Throughput up to 48 million pps

Switch fabric speed 76.8 Gbps

Environment Operating temperature 32°F to 104°F (0°C to 40°C)

Operating relative

humidity

15% to 95% @ 104°F (40°C), noncondensing

Nonoperating/Storage -40°F to 158°F (-40°C to 70°C)

temperature

Nonoperating/Storage relative humidity

15% to 95% @ 149°F (65°C), noncondensing

Altitude up to 15,000 ft. (4.6 km)

Acoustic Power: 64.2 dB; DIN 45635T.19 per ISO 7779

Electrical characteristics Maximum heat 2152 BTU/hr (2270 kJ/hr)

dissipation

Voltage 100-127 / 200-240 VAC

Current8.2 / 3.8 AMaximum power rating630 WFrequency50 / 60 Hz

Notes Maximum power rating and maximum heat

dissipation are the worst-case theoretical maximum numbers provided for planning the infrastructure with 100% traffic, all ports plugged

in, and all modules populated.

Safety CSA 22.2 No. 950; UL 60950; EN 60950

Emissions FCC Class A; VCCI Class A; EN 55022/CISPR 22 Class A; CISPR 22 Class A; EN

55024; IEC/EN 61000-3-2; IEC/EN 61000-3-3

Immunity EN EN 55024, CISPR 24

 ESD
 IEC 61000-4-2

 Radiated
 IEC 61000-4-3

 EFT/Burst
 IEC 61000-4-4

 Surge
 IEC 61000-4-5

 Conducted
 IEC 61000-4-6

 Power frequency
 IEC 61000-4-8

magnetic field

Voltage dips and IEC 61000-4-11

interruptions

Harmonics EN 61000-3-2, IEC 61000-3-2 **Flicker** EN 61000-3-3, IEC 61000-3-3

Technical Specifications

Management HP PCM+; HP PCM (included); command-line interface; Web browser;

configuration menu; out-of-band management (DB-9 serial port console);

IEEE 802.3 Ethernet MIB; Repeater MIB; Ethernet Interface MIB

Notes When using mini-GBICs with this product, mini-GBICs with revision "B" (product

number ends with the letter "B", e.g., J4858B, J4859B) or later are required. When using mini-GBICs with this product, mini-GBICs with revision "B" or later (product number ends with the letter "B" or later, e.g., J4858B, J4859C) are

required.

Services 3-year, 4-hour onsite, 13x5 coverage for hardware (UE244E)

3-year, 4-hour onsite, 24x7 coverage for hardware (UE245E)

3-year, 4-hour onsite, 24x7 coverage for hardware, 24x7 software phone

support (UE246E)

3-year, 24x7 SW phone support, software updates (UF787E)

Installation with minimum configuration, system-based pricing (U4827E) Installation with HP-provided configuration, system-based pricing (U4831E)

4-year, 4-hour onsite, 13x5 coverage for hardware (UR908E) 4-year, 4-hour onsite, 24x7 coverage for hardware (UR909E)

4-year, 4-hour onsite, 24x7 coverage for hardware, 24x7 software phone

(UR910E)

4-year, 24x7 SW phone support, software updates (UR911E) 5-year, 4-hour onsite, 13x5 coverage for hardware (UR912E) 5-year, 4-hour onsite, 24x7 coverage for hardware (UR913E)

5-year, 4-hour onsite, 24x7 coverage for hardware, 24x7 software phone

(UR914E)

5-year, 24x7 SW phone support, software updates (UR915E)

3 Yr 6 hr Call-to-Repair Onsite (UW350E) 4 Yr 6 hr Call-to-Repair Onsite (UW351E) 5 Yr 6 hr Call-to-Repair Onsite (UW352E)

Refer to the HP website at: www.hp.com/networking/services for details on the service-level descriptions and product numbers. For details about services and response times in your area, please contact your local HP sales office.

HP 4204-44G-4SFP vl Switch (J9064A)

Included accessories 1 HP 24-port Gig-T vl Module (J8768A)

1 HP 20-port Gig-T / 4-port SFP vl Module (J9033A)

Ports 2 open module slots

44 autosensing 10/100/1000 ports (IEEE 802.3 Type 10Base-T, IEEE 802.3u Type 100Base-TX, IEEE 802.3ab Type 1000Base-T); Media Type: Auto-MDIX;

Duplex: 10Base-T/100Base-TX: half or full; 1000Base-T: full only

4 open mini-GBIC (SFP) slots

Supports a maximum of 48 autosensing 10/100 ports or 92 autosensing 10/100/1000 ports or 12 mini-GBICs or 2 10-GbE ports, or a combination

Power supplies 2 power supply slots

includes: 1 x J4839A (HP gl/xl/vl Switch Redundant Power Supply)

Physical characteristics Dimensions 15.3(d) x 17.4(w) x 5.25(h) in. (38.86 x 44.2 x

13.34 cm) (3U height)

Weight 24.45 lb. (11.09 kg), Fully loaded

Technical Specifications

Memory and processor Fabric Motorola PowerPC MPC8245 @ 330 MHz, 24 MB

flash, 64 MB SDRAM; packet buffer size: 36 MB

Mounting Mounts in an EIA-standard 19 in. telco rack or equipment cabinet (hardware

included); horizontal surface mounting only

Performance <6 us (FIFO) Latency

> **Throughput** up to 24 million pps

Switch fabric speed 38.4 Gbps

Environment Operating temperature 32°F to 104°F (0°C to 40°C)

Operating relative

humidity

15% to 95% @ 104°F (40°C), noncondensing

Nonoperating/Storage

temperature

-40°F to 158°F (-40°C to 70°C)

Nonoperating/Storage

relative humidity

15% to 95% @ 149°F (65°C), noncondensing

Altitude up to 15,000 ft. (4.6 km)

Acoustic Power: 64.2 dB; DIN 45635T.19 per ISO 7779

Electrical characteristics Maximum heat

dissipation

2152 BTU/hr (2270 kJ/hr)

Voltage 100-127 / 200-240 VAC

Current 8.2 / 3.8 A Maximum power rating 630 W **Frequency** 50 / 60 Hz

Notes Maximum power rating and maximum heat

dissipation are the worst-case theoretical maximum numbers provided for planning the infrastructure with 100% traffic, all ports plugged

in, and all modules populated.

Safety CSA 22.2 No. 950; UL 60950; EN 60950

Emissions FCC Class A; VCCI Class A; EN 55022/CISPR 22 Class A; CISPR 22 Class A; EN

55024; IEC/EN 61000-3-2; IEC/EN 61000-3-3

Immunity EN EN 55024, CISPR 24

> **ESD** IEC 61000-4-2 Radiated IEC 61000-4-3 **EFT/Burst** IEC 61000-4-4 IEC 61000-4-5 Surge **Conducted** IEC 61000-4-6 **Power frequency** IEC 61000-4-8

magnetic field

Voltage dips and IEC 61000-4-11

interruptions

Harmonics EN 61000-3-2, IEC 61000-3-2 Flicker EN 61000-3-3, IEC 61000-3-3

Technical Specifications

Management HP PCM+; HP PCM (included); command-line interface; Web browser;

configuration menu; out-of-band management (DB-9 serial port console);

IEEE 802.3 Ethernet MIB; Repeater MIB; Ethernet Interface MIB

Notes When using mini-GBICs with this product, mini-GBICs with revision "B" (product

number ends with the letter "B", e.g., J4858B, J4859B) or later are required. When using mini-GBICs with this product, mini-GBICs with revision "B" or later (product number ends with the letter "B" or later, e.g., J4858B, J4859C) are

required.

Services 3-year, 4-hour onsite, 13x5 coverage for hardware (UE241E)

3-year, 4-hour onsite, 24x7 coverage for hardware (UE242E)

3-year, 4-hour onsite, 24x7 coverage for hardware, 24x7 software phone

support (UE243E)

3-year, 24x7 SW phone support, software updates (UE263E)

Installation with minimum configuration, system-based pricing (U4827E) Installation with HP-provided configuration, system-based pricing (U4831E)

4-year, 4-hour onsite, 13x5 coverage for hardware (UR876E) 4-year, 4-hour onsite, 24x7 coverage for hardware (UR877E)

4-year, 4-hour onsite, 24x7 coverage for hardware, 24x7 software phone

(UR878E)

4-year, 24x7 SW phone support, software updates (UR879E) 5-year, 4-hour onsite, 13x5 coverage for hardware (UR880E) 5-year, 4-hour onsite, 24x7 coverage for hardware (UR881E)

5-year, 4-hour onsite, 24x7 coverage for hardware, 24x7 software phone

(UR882E)

5-year, 24x7 SW phone support, software updates (UR883E)

3 Yr 6 hr Call-to-Repair Onsite (UW347E) 4 Yr 6 hr Call-to-Repair Onsite (UW348E) 5 Yr 6 hr Call-to-Repair Onsite (UW349E)

Refer to the HP website at: www.hp.com/networking/services for details on the service-level descriptions and product numbers. For details about services and response times in your area, please contact your local HP sales office.

HP 4208-68G-4SFP vl Switch (J9030A) Included accessories 2 HP 24-port Gig-T vl Modules (J8768A)

1 HP 20-port Gig-T / 4-port SFP vl Module (J9033A)

Ports 5 open module slots

68 autosensing 10/100/1000 ports (IEEE 802.3 Type 10Base-T, IEEE 802.3u Type 100Base-TX, IEEE 802.3ab Type 1000Base-T); Media Type: Auto-MDIX;

Duplex: 10Base-T/100Base-TX: half or full; 1000Base-T: full only

4 open mini-GBIC (SFP) slots

Supports a maximum of 120 autosensing 10/100 ports or 188 autosensing 10/100/1000 ports or 24 mini-GBICs or 4 10-GbE ports, or a combination

Power supplies 2 power supply slots

includes: 1 x J4839A (HP gl/xl/vl Switch Redundant Power Supply)

Physical characteristics Dimensions 15.3(d) x 17.4(w) x 8.75(h) in. (38.86 x 44.2 x

22.23 cm) (5U height)

Weight 30.88 lb. (14.01 kg), Fully loaded

Technical Specifications

Memory and processor Fabric Motorola PowerPC MPC8245 @ 330 MHz, 24 MB

flash, 64 MB SDRAM; packet buffer size: 36 MB

Mounting Mounts in an EIA-standard 19 in. telco rack or equipment cabinet (hardware

included); horizontal surface mounting only

Performance Latency <6 μs (FIFO)

Throughput up to 48 million pps

Switch fabric speed 76.8 Gbps

Environment Operating temperature 32°F to 104°F (0°C to 40°C)

Operating relative

humidity

15% to 95% @ 104°F (40°C), noncondensing

Nonoperating/Storage

temperature

-40°F to 158°F (-40°C to 70°C)

Nonoperating/Storage

relative humidity

15% to 95% @ 149°F (65°C), noncondensing

Altitude up to 15,000 ft. (4.6 km)

Acoustic Power: 64.2 dB; DIN 45635T.19 per ISO 7779

Electrical characteristics Maximum heat

dissipation

2152 BTU/hr (2270 kJ/hr)

Voltage 100-127 / 200-240 VAC

Current 8.2 / 3.8 A

Maximum power rating 630 W

Frequency 50 / 60 Hz

Notes Maximum power rating and maximum heat

dissipation are the worst-case theoretical maximum numbers provided for planning the infrastructure with 100% traffic, all ports plugged

in, and all modules populated.

Safety CSA 22.2 No. 950; UL 60950; EN 60950

Emissions FCC Class A: VCCI Class A: EN 55022/CISPR 22 Class A: CISPR 22 Class A: EN

55024; IEC/EN 61000-3-2; IEC/EN 61000-3-3

Immunity EN EN 55024, CISPR 24

 ESD
 IEC 61000-4-2

 Radiated
 IEC 61000-4-3

 EFT/Burst
 IEC 61000-4-4

 Surge
 IEC 61000-4-5

 Conducted
 IEC 61000-4-6

 Power frequency
 IEC 61000-4-8

magnetic field

Voltage dips and IEC 61000-4-11

interruptions

Harmonics EN 61000-3-2, IEC 61000-3-2 **Flicker** EN 61000-3-3, IEC 61000-3-3

Technical Specifications

Management HP PCM+; HP PCM (included); command-line interface; Web browser;

configuration menu; out-of-band management (DB-9 serial port console);

IEEE 802.3 Ethernet MIB; Repeater MIB; Ethernet Interface MIB

Notes When using mini-GBICs with this product, mini-GBICs with revision "B" (product

number ends with the letter "B", e.g., J4858B, J4859B) or later are required. When using mini-GBICs with this product, mini-GBICs with revision "B" or later (product number ends with the letter "B" or later, e.g., J4858B, J4859C) are

required.

Services 3-year, 4-hour onsite, 13x5 coverage for hardware (UE244E)

3-year, 4-hour onsite, 24x7 coverage for hardware (UE245E)

3-year, 4-hour onsite, 24x7 coverage for hardware, 24x7 software phone

support (UE246E)

3-year, 24x7 SW phone support, software updates (UF787E)

Installation with minimum configuration, system-based pricing (U4827E) Installation with HP-provided configuration, system-based pricing (U4831E)

4-year, 4-hour onsite, 13x5 coverage for hardware (UR908E) 4-year, 4-hour onsite, 24x7 coverage for hardware (UR909E)

4-year, 4-hour onsite, 24x7 coverage for hardware, 24x7 software phone

(UR910E)

4-year, 24x7 SW phone support, software updates (UR911E) 5-year, 4-hour onsite, 13x5 coverage for hardware (UR912E) 5-year, 4-hour onsite, 24x7 coverage for hardware (UR913E)

5-year, 4-hour onsite, 24x7 coverage for hardware, 24x7 software phone

(UR914E)

5-year, 24x7 SW phone support, software updates (UR915E)

3 Yr 6 hr Call-to-Repair Onsite (UW350E) 4 Yr 6 hr Call-to-Repair Onsite (UW351E) 5 Yr 6 hr Call-to-Repair Onsite (UW352E)

Refer to the HP website at: www.hp.com/networking/services for details on the service-level descriptions and product numbers. For details about services and response times in your area, please contact your local HP sales office.

Standards and protocols

(applies to all products in

series)

Device management

HTML and telnet management

General protocols

IEEE 802.1D MAC Bridges IEEE 802.1p Priority

IEEE 802.10 VLANs

IEEE 802.1s Multiple Spanning Trees

IEEE 802.1w Rapid Reconfiguration of Spanning Tree IEEE 802.3ad Link Aggregation Control Protocol (LACP)

IEEE 802.3x Flow Control

RFC 768 UDP

RFC 783 TFTP Protocol (revision 2)

RFC 791 IP RFC 792 ICMP RFC 793 TCP RFC 826 ARP

RFC 854 TELNET



Technical Specifications

RFC 1542 BOOTP Extensions RFC 2030 Simple Network Time Protocol (SNTP) v4 RFC 3046 DHCP Relay Agent Information Option

IP multicast

RFC 3376 IGMPv3

MIBs

RFC 1213 MIB II RFC 1493 Bridge MIB RFC 2613 SMON MIB RFC 2618 RADIUS Client MIB RFC 2665 Ethernet-Like-MIB RFC 2668 802.3 MAU MIB RFC 2737 Entity MIB (Version 2)

Network management

IEEE 802.1AB Link Layer Discovery Protocol (LLDP)
RFC 1757 RMON 4 groups: Stats, History, Alarms and Events
RFC 2819 Four groups of RMON: 1 (statistics), 2
(history), 3 (alarm) and 9 (events)
RFC 3164 BSD syslog Protocol
RFC 3176 sFlow
ANSI/TIA-1057 LLDP Media Endpoint Discovery (LLDP-MED)
SNMPv1/v2c/v3
XRMON

QoS/CoS

RFC 2474 DiffServ Precedence, including 8 queues/port RFC 2597 DiffServ Assured Forwarding (AF) RFC 2598 DiffServ Expedited Forwarding (EF)

Security

IEEE 802.1X Port Based Network Access Control RFC 2138 RADIUS Authentication Secure Sockets Layer (SSL) SSHv2 Secure Shell



Accessories

	4000	16	•	•
нυ	47nn i	II Swiitch	Variac	accessories
	TEUU 1	'L JWILLII	JELIES	arressoi ies

Modules	HP 12-port 100FX MTRJ vl Module	J8763A
riouutes	HP 24-port 10/100-TX vl Module	J8765B
	HP 24-port Gig-T vl Module	J8768A
	HP 4-port Mini-GBIC vl Module	J8776A
	HP 20-port Gig-T / 4-port SFP vl Module	J9033A
	HP 1-port 10GbE X2 vl Module	J8766A
Transceivers	HP X131 10G X2 SC ER Transceiver	J8438A
Transceivers	HP X130 CX4 Optical Media Converter	J8439A
	HP X131 10G X2 SC SR Transceiver	J8436A
	HP X131 10G X2 CX4 Transceiver	J8440C
	HP X111 100M SFP LC FX Transceiver	J9054B
	HP X131 10G X2 SC LR Transceiver	J8437A
	HP X131 10G X2 SC LRM Transceiver	J9144A
	HP X112 100M SFP LC BX-D Transceiver	J9099B
	HP X112 100M SFP LC BX-U Transceiver	J9100B
	HP X121 1G SFP LC LH Transceiver	J4860C
	HP X121 1G SFP LC SX Transceiver	J4858C
	HP X121 1G SFP LC LX Transceiver	J4859C
	HP X121 1G SFP RJ45 T Transceiver	J8177C
	HP X122 1G SFP LC BX-D Transceiver	J9142B
	HP X122 1G SFP LC BX-U Transceiver	J9143B
Cables	NEW HP 0.5 m Multimode OM3 LC/LC Optical Cable	AJ833A
	NEW HP 1 m Multimode OM3 LC/LC Optical Cable	AJ834A
	NEW HP 2 m Multimode OM3 LC/LC Optical Cable	AJ835A
	NEW HP 5 m Multimode OM3 LC/LC Optical Cable	AJ836A
	NEW HP 15 m Multimode OM3 LC/LC Optical Cable	AJ837A
	NEW HP 30 m Multimode OM3 LC/LC Optical Cable	AJ838A
	NEW HP 50 m Multimode OM3 LC/LC Optical Cable	AJ839A
	NEW HP Premier Flex LC/LC Multi-mode OM4 2 fiber 1m Cable	QK732A
	NEW HP Premier Flex LC/LC Multi-mode OM4 2 fiber 2m Cable	QK733A
	NEW HP Premier Flex LC/LC Multi-mode OM4 2 fiber 5m Cable	QK734A
	NEW HP Premier Flex LC/LC Multi-mode OM4 2 fiber 15m Cable	QK735A
	NEW HP Premier Flex LC/LC Multi-mode OM4 2 fiber 30m Cable	QK736A
	NEW HP Premier Flex LC/LC Multi-mode OM4 2 fiber 50m Cable	QK737A
EPS/RPS	HP gl/xl/vl Switch Redundant Pwr Supply	J4839A
Software	HP Identity Driven Manager 3.0 Software500-User License	J9438A
	HP Identity Driven Manager 3.0 SoftwareAdditional 1,000-User License	J9440A
	HP Identity Driven Manager 3.0 SoftwareUnlimited-User License	J9439A



Accessory Product Details

NOTE: Details are not available for all accessories. The following specifications were available at the time of publication.

HP 12-port 100FX MTRJ vl Ports

Module (J8763A)

12 MTRJ 100BASE-FX ports (IEEE 802.3u Type 100BASE-FX); Duplex: half or

full

Physical characteristics

Dimensions 8.97(d) x 8.0(w) x 1.75(h) in. (22.78 x 20.32 x 4.45

cm)

Weight 1.79 lb. (0.81 kg)

Cabling Cable type:

62.5/125 im or 50/125 im (core/cladding) diameter, graded-index, low metal content, multimode fiber optic, complying with ITU-T G.651 and ISO/IEC 793-2

Type A1b or A1a, respectively;

Maximum distance:

• 2 km (full duplex) or 412 m (half-duplex)

Services Refer to the HP website at: www.hp.com/networking/services for details on

the service-level descriptions and product numbers. For details about services and response times in your area, please contact your local HP sales office.

HP 24-port 10/100-TX vl

Module (J8765B)

24 RJ-45 autosensing 10/100 ports (IEEE 802.3 Type 10BASE-T, IEEE 802.3u

Type 100BASE-TX); Media Type: Auto-MDIX; Duplex: half or full

Physical characteristics

Ports

Dimensions 8.97(d) x 8.0(w) x 1.75(h) in. (22.78 x 20.32 x 4.45

cm)

Weight 1.43 lb. (0.65 kg)

Cabling Cable type:

100BASE-TX: Category 5 (or better), 100 Ù differential unshielded twisted pair (UTP) or shielded twisted pair (STP), complying with IEEE 802.3u 100BASE-TX;

Maximum distance:

• 100 meters

Services Refer to the HP website at: www.hp.com/networking/services for details on

the service-level descriptions and product numbers. For details about services and response times in your area, please contact your local HP sales office.

Accessory Product Details

HP 24-port Gig-T vl Module (J8768A) Ports 24 RJ-45 autosensing 10/100/1000 ports (IEEE 802.3 Type 10BASE-T, IEEE

802.3u Type 100BASE-TX, IEEE 802.3ab Type 1000BASE-T); Media Type: Auto-MDIX; Duplex: 10BASE-T/100BASE-TX: half or full; 1000BASE-T: full only

Physical characteristics Dimensions 8.97(d) x 8.0(w) x 1.75(h) in. (22.78 x 20.32 x 4.45

cm)

Weight 1.23 lb. (0.56 kg)

Cabling Cable type:

1000BASE-T: Category 5 (5E or better recommended), 100 Ù differential 4 pair

unshielded twisted pair (UTP) or shielded twisted pair (STP) balanced,

complying with IEEE 802.3ab 1000BASE-T

Services Refer to the HP website at: www.hp.com/networking/services for details on

the service-level descriptions and product numbers. For details about services and response times in your area, please contact your local HP sales office.

HP 4-port Mini-GBIC vl Module (J8776A)

Ports 4 open mini-GBIC (SFP) slots

Physical characteristics Dimensions 8.97(d) x 8.0(w) x 1.75(h) in. (22.78 x 20.32 x 4.45

cm)

Weight 1.43 lb. (0.65 kg)

Cabling Cable type:

Either single mode or multimode

Notes When using mini-GBICs with this product, mini-GBICs with revision "B" or later

(product number ends with the letter "B" or later, e.g. J4858B, J4859C) are

required.

The HP X111 100M SFP LC FX Transceiver (J9054B) is not supported in this

module.

Services Refer to the HP website at: www.hp.com/networking/services for details on

the service-level descriptions and product numbers. For details about services and response times in your area, please contact your local HP sales office.

HP 20-port Gig-T / 4-port Ports SFP vl Module (J9033A)

orts 4 open mini-GBIC (SFP) slots

20 RJ-45 autosensing 10/100/1000 ports (IEEE 802.3 Type 10BASE-T, IEEE

802.3u Type 100BASE-TX, IEEE 802.3ab Type 1000BASE-T); Media Type: Auto-MDIX; Duplex: 10BASE-T/100BASE-TX: half or full; 1000BASE-T: full only

Physical characteristics Dimensions $8.97(d) \times 8.0(w) \times 1.75(h)$ in. $(22.78 \times 20.32 \times 4.45)$

cm)

Weight 1.52 lb. (0.69 kg)

Cabling Cable type:

1000BASE-T: Category 5 (5E or better recommended), 100 Ù differential 4 pair

unshielded twisted pair (UTP) or shielded twisted pair (STP) balanced,

complying with IEEE 802.3ab 1000BASE-T

Notes When using mini-GBICs with this product, mini-GBICs with revision "B" or later

(product number ends with the letter "B" or later, e.g. J4858B, J4859C) are

required.

Accessory Product Details

Services Refer to the HP website at: www.hp.com/networking/services for details on

the service-level descriptions and product numbers. For details about services

and response times in your area, please contact your local HP sales office.

HP 1-port 10GbE X2 vl Module (J8766A)

Ports 1 open 10-GbE X2 transceiver slot

Physical characteristics Dimensions 8.97(d) x 8(w) x 1.75(h) in. (22.78 x 20.32 x 4.45

cm)

Weight 1.00 lb. (0.45 kg)

32°F to 104°F (0°C to 40°C) **Environment** Operating temperature

Notes Expected throughput is 2.5 to 7 Gbps, depending on packet size. Traffic from

> single MAC SA to single MAC DA will be at most 1 Gbps. The 4200vl chassis can support upto 4 modules. 2 10G ports can be trunked together, cannot include

other port speeds.

Available January 1, 2008.

Services Refer to the HP website at: www.hp.com/networking/services for details on

> the service-level descriptions and product numbers. For details about services and response times in your area, please contact your local HP sales office.

1 SC 10-GbE port (IEEE 802.3ae Type 10GBASE-ER); Duplex: full only

HP X131 10G X2 SC ER

10-gigabit transceiver with

SC connectors using ER

technology.

Transceiver (J8438A) **Connectivity Connector type** SC

Wavelength 1550 nm HP X131 10G X2 SC ER Transceiver: An X2 format

Ports

Physical characteristics Dimensions 3.48(d) x 1.42(w) x 0.43(h) in. (8.84 x 3.61 x 1.09

cm)

3 W

Weight 0.35 lb. (0.16 kg)

Transceiver form factor X2

Operating temperature 32°F to 104°F (0°C to 40°C) **Environment**

humidity

Operating relative 15% to 95%, noncondensing

Electrical characteristics Power consumption

typical

Power consumption 4.5 W

maximum

Cabling Cable type::

Low metal content, single-mode fiber-optic, complying with ITU-T G.652 and

ISO/IEC 793-2 Type B1;

Cable length 2m to 30km (max 40km on engineered links)

Single Mode Fiber type

Notes Conditioning patch cord cables are not supported

For fiber patch cords, use Ultra Physical Contact (UPC) surface

termination/polish. Angled Physical Contact (APC) is not recommended.

Services Refer to the HP website at www.hp.com/networking/services for details on

> the service-level descriptions and product numbers. For details about services and response times in your area, please contact your local HP sales office.



Accessory Product Details

HP X130 CX4 Optical	Physical characteristics	Dimensions	2.83(d) x 0.98(w) x 0.59(h) in. (7.19 x 2.49 x 1.5	
Media Converter (J8439A)			cm)	
An optical media converter		Weight	.06 lb. (0.03 kg)	
that connects to CX4 ports providing 10-Gigabit connectivity up to 300 m		 Maximum distance: 62.5 μm multimode cable @ 150 MHz*km = 1-50 m 50 μm multimode cable @ 500 MHz*km = 1-100 m 50 μm multimode cable @ 2000 MHz*km = 1-300 m 		
on multimode fiber.	Notes	Duplex: full The CX4 Media Converter connects directly to the CX4 port, and a 12-strand multimode ribbon cable is used between CX4 Media Converters. The 12-strand multimode ribbon cable can have either 62.5 or 50 micron core diameters, terminated by standard Multiple Terminations Push-pull Latch (MTP) connectors in a crossover configuration. The ribbon cables are known as Multi-fiber Push (MPO). Users should specify a "crossover" (often called "key up/key up") configuration for the ribbon cable. Also, specify female-female cables to connect to ProCurve 10-GbE CX4 Media Converters. For a suggested vendor of MPO ribbon cables, please see the "Cabling" answers on the "ProCurve 10-GbE Transceivers" FAQs Web page.		
	Services	Refer to the HP website at: www.hp.com/networking/services for details on the service-level descriptions and product numbers. For details about services and response times in your area, please contact your local HP sales office.		
HP X131 10G X2 SC SR	Ports	1 SC 10-GbE port (IEEE 802	2.3ae Type 10GBASE-SR); Duplex: full only	
Transceiver (J8436A)	Connectivity	Connector type	SC	
HP X131 10G X2 SC SR		Wavelength	850 nm	
Transceiver: An X2 format 10-gigabit transceiver with	Physical characteristics	Dimensions	3.48(d) x 1.42(w) x 0.43(h) in. (8.84 x 3.61 x 1.09 cm)	
SC connectors using SR		Weight	0.35 lb. (0.16 kg)	
technology.		Transceiver form factor	X2	
	Environment	Operating temperature	32ºF to 158ºF (0ºC to 70ºC)	
		Operating relative humidity	0% to 95%, noncondensing	
		Nonoperating/Storage temperature	-40°F to 185°F (-40°C to 85°C)	
		Nonoperating/Storage relative humidity	0% to 95%, noncondensing	
		Altitude	up to 10,000 ft. (3 km)	
	Electrical characteristics	Power consumption typical	1.7 W	
		Power consumption maximum	2.4 W	
	Cabling	Cable type::		



Accessory Product Details

62.5/125 μm or 50/125 μm (core/cladding) graded-index, low metal content, multimode fiber optic, complying with ITU-T G.651 and ISO/IEC 793-2 Type A1b or A1a, respectively;

Maximum distance:

• 2-26m with 62.5 µm multimode cable @ 160 MHz*km • 2-33m with 62.5 µm multimode cable @ 200 MHz*km • 2-66m with 50 µm multimode cable @ 400 MHz*km • 2-82m with 50 µm multimode cable @ 500 MHz*km 2-300m with 50 µm multimode cable @ 2000 MHz*km

Cable length 2-300m Multi Mode Fiber type

Notes For fiber patch cords, use Ultra Physical Contact (UPC) surface

termination/polish. Angled Physical Contact (APC) is not recommended.

1 CX4 10-GbE port (IEEE 802.3ak Type 10GBASE-CX4); Duplex: full only

Services Refer to the HP website at www.hp.com/networking/services for details on

> the service-level descriptions and product numbers. For details about services and response times in your area, please contact your local HP sales office.

HP X131 10G X2 CX4 Transceiver (J8440C)

HP X131 10G X2 CX4 Transceiver: An X2 format 10-gigabit CX4 transceiver. **Ports**

Connectivity

Physical characteristics

Environment

Cabling

Connector type

Dimensions

CX4

3.54(d) x 1.42(w) x 0.53(h) in. (8.99 x 3.61 x 1.35 cm)

Weight 0.18 lb. (0.08 kg) **Transceiver form factor** X2

Operating temperature

Operating relative

humidity

-40°F to 185°F (-40°C to 85°C)

15% to 95%, noncondensing

32°F to 131°F (0°C to 55°C)

Nonoperating/Storage temperature

Altitude up to 10,000 ft. (3 km) **Electrical characteristics** Power consumption

typical

1.0 W

Power consumption 3.3 W

maximum

Maximum distance:

• 15m with CX4 cables

300m with optical media converter and multimode fiber cable

Notes Connector: CX4; Duplex: full

Use CX4 10-GbE cable (0.5-15 m) or HP X130 CX4 Optical Media Converter

(J8439A).

For suggested vendors of CX4 cables, please see the "Cabling" answers on the

"HP 10-GbE Transceivers" FAQs Web page.

Optical Media Converter (OMC) J8439A is not supported on the C version as the

power supply for the OMC was removed in this design.



Accessory Product Details

Services

Refer to the HP website at www.hp.com/networking/services for details on the service-level descriptions and product numbers. For details about services and response times in your area, please contact your local HP sales office.

HP X111 100M SFP LC FX

Transceiver (J9054B)

HP X111 100M SFP LC FX Transceiver: An SFP format 100-megabit transceiver with LC connectors using FX technology.

Ports

Environment

Physical characteristics

1 LC 100BASE-FX port (IEEE 802.3u Type 100BASE-FX); Duplex: half or full

Dimensions: 2.7(d) x 0.54(w) x 0.48(h) in. (6.86 x 1.38 x 1.22 cm)

Weight: 0.06 lb. (0.03 kg)

Operating temperature: 32°F to 158°F (0°C to 70°C)

Operating relative humidity: 5% to 95%

Nonoperating/Storage temperature: -40°F to 185°F (-40°C to 85°C)

Nonoperating/Storage relative humidity: 5% to 85%

Altitude: up to 10,000 ft. (3 km)

Cabling Type:

> 62.5/125 μm or 50/125 μm (core/cladding) diameter, graded-index, low metal content, multimode fiber optic, complying with ITU-T G.651 and ISO/IEC 793-2 Type A1b or A1a, respectively;

Maximum distance:

2 km (full duplex) or 412 m (half duplex)

Transmitter wavelength: 1310nm **Notes**

Power consumption is 1.1 watt maximum.

For supported platforms and minimum software requirements to support this product, see the document titled "Support for the J9054B 100-FX SFP-LC

Transceiver" on the "HP Mini-GBICs and SFPs" Manuals Web page.

1 SC 10-GbE port (IEEE 802.3ae Type 10GBASE-LR); Duplex: full only

Services Refer to the HP website at www.hp.com/networking/services for details on the service-level descriptions and product numbers. For details about services and

response times in your area, please contact your local HP sales office.

Transceiver (J8437A) **Connectivity**

HP X131 10G X2 SC LR

An X2 form-factor transceiver that supports **Physical characteristics** the 10-Gigabit LR standard, providing 10-Gigabit connectivity up to 10 km on single-mode fiber.

Ports

Environment

Connector type

1310 nm

Wavelength

Dimensions 3.48(d) x 1.42(w) x 0.43(h) in. (8.84 x 3.61 x 1.09

cm)

SC

Weight 0.35 lb. (0.16 kg)

X2 Transceiver form factor

Operating temperature 32°F to 104°F (0°C to 40°C) Operating relative

humidity

15% to 95%, noncondensing

Nonoperating/Storage

temperature

-40°F to 185°F (-40°C to 85°C)

Altitude

up to 10,000 ft. (3 km)



Accessory Product Details

Electrical characteristics Power consumption 2 W

typical

Power consumption 3 W

maximum

Cabling Cable type::

Low metal content, single-mode fiber-optic, complying with ITU-T G.652 and

ISO/IEC 793-2 Type B1;

Maximum distance:

10 km

Cable length 2m to 10km with 9/125 im single-mode cable

Fiber type Single Mode

Notes Conditioning patch cord cables are not supported

For fiber patch cords, use Ultra Physical Contact (UPC) surface

termination/polish. Angled Physical Contact (APC) is not recommended

Services Refer to the HP website at www.hp.com/networking/services for details on

> the service-level descriptions and product numbers. For details about services and response times in your area, please contact your local HP sales office.

HP X131 10G X2 SC LRM

transceiver that supports the 10-Gigabit LRM

standard, providing 10-

Gigabit connectivity up to

An X2 form-factor

220 m on legacy multimode fiber.

Transceiver (J9144A) **Physical characteristics**

Ports

1 SC 10-GbE port (IEEE 802.3aq Type 10GBASE-LRM); Duplex: full only

Dimensions 3.54(d) x 1.59(w) x 0.7(h) in. (9.0 x 4.05 x 1.78 cm)

Weight 0.35 lb. (0.16 kg)

Transceiver form factor X2

Environment Operating temperature 32°F to 158°F (0°C to 70°C)

Operating relative

humidity

0% to 95%, noncondensing

Nonoperating/Storage

temperature

-40°F to 185°F (-40°C to 85°C)

Altitude up to 10,000 ft. (3 km)

Electrical characteristics Power consumption 3.2 W

typical

Power consumption 4.2 W

maximum

Cabling Cable type:

> 62.5/125 μm or 50/125 μm (core/cladding) diameter, graded-index, low metal content, multimode fiber optic, complying with ITU-T G.651 and ISO/IEC 793-2 Type A1b or A1a, respectively (a mode conditioning patch cord may be needed

in some multimode fiber installations);

Maximum distance:

• 0.5-220m with 62.5 µm multimode cable @ 160/500 MHz*km

• 0.5-220m with 62.5 µm multimode cable @ 200/500 MHz*km

• 0.5-100m with 50 µm multimode cable @ 400/400 MHz*km

• 0.5-220m with 50 µm multimode cable @ 500/500 MHz*km



Accessory Product Details

• 0.5-220m with 50 µm multimode cable @ 1500/500 MHz*km

.5m to 220m Cable length Fiber type Multi Mode

Notes Wavelength: 1310nm

> For OM3 cable (50 im multimode @ 1500/500 MHz*km), a mode-conditioning patch cord is not required. Other multimode cables may require modeconditioning patch cords to achieve the maximum distances listed above. For supported platforms and minimum software requirements to support this product, see the document titled "Support for the J9144A 10-GbE X2-SC LRM

Optic" on the "HP 10-GbE Transceivers" Manuals Web page.

Power Consumption: 4W Max

Refer to the HP website at www.hp.com/networking/services for details on Services

> the service-level descriptions and product numbers. For details about services and response times in your area, please contact your local HP sales office.

HP X112 100M SFP LC BX-D Ports

Transceiver (J9099B)

pluggable (SFP) 100-

Physical characteristics

1 LC 100BASE-BX10 port (IEEE 802.3ah Type 100BASE-BX10-D); Duplex: full

Weight

A small form-factor

Dimensions 2.7(d) x 0.55(w) x 0.48(h) in. (6.86 x 1.39 x 1.22

0.04 lb. (0.03 kg)

cm)

Megabit BX (bi-directional)

"downstream" transceiver that provides 100 Mbps full-duplex connectivity up to 10 km on one strand of singlemode fiber. The J9099B connects to the J9100B "upstream"

transceiver, or to any IEEE-

standard 100BASE-BX10-U ("upstream") device.

Environment

Operating relative humidity

32°F to 158°F (0°C to 70°C) 0% to 95%, noncondensing

Nonoperating/Storage

Operating temperature

-40°F to 185°F (-40°C to 85°C)

temperature

Type:

Cabling

Single-mode fiber optic, complying with ITU-T G.652;

Maximum distance:

0.5-10,000 m (single-mode fiber)

Notes

Transmit wavelength: 1550 nm. Receive wavelength: 1310 nm.

Power consumption is 1.1 watt maximum.

For supported platforms and minimum software requirements to support this product, see the document titled "Support for the HP BX Transceivers" on the

"HP Mini-GBICs and SFPs" Manuals Web page.

The J9099B connects to the J9100B "upstream" transceiver, or to any IEEEstandard 100BASE-BX10-U ("upstream") device. (A 100-BX-D transceiver can only connect to a 100-BX-U product. You cannot connect two 100-BX-D

transceivers together.)

Services



Accessory Product Details

HP X112 100M SFP LC BX-U Ports

Transceiver (J9100B)

Physical characteristics A small form-factor pluggable (SFP) 100-Megabit BX (bi-directional) **Environment** "upstream" transceiver that provides 100 Mbps full-duplex connectivity up to 10 km on one strand of singlemode fiber. The J9100B connects to the Cabling J9099B "downstream" transceiver, or to any IEEEstandard 100BASE-BX10-D ("downstream") device.

1 LC 100BASE-BX10 port (IEEE 802.3ah Type 100BASE-BX10-U); Duplex: full

only

Dimensions 2.7(d) x 0.55(w) x 0.48(h) in. (6.86 x 1.39 x 1.22

Weight 0.07 lb. (.03 kg)

32°F to 158°F (0°C to 70°C) Operating temperature Operating relative 0% to 95%, noncondensing

humidity

Nonoperating/Storage -40°F to 185°F (-40°C to 85°C)

temperature

Type:

Single-mode fiber optic, complying with ITU-T G.652;

Maximum distance:

0.5-10,000 m (single-mode fiber)

For supported platforms and minimum software requirements to support this

product, see the document titled "Support for the HP BX Transceivers" on the "HP Mini-GBICs and SFPs" Manuals Web page.

The J9100B connects to the J9099B "downstream" transceiver, or to any IEEEstandard 100BASE-BX10- D ("downstream") device. (A 100-BX-U transceiver can only connect to a 100-BX-D product. You cannot connect two 100-BX-U transceivers together.)

Transmit wavelength: 1310 nm. Receive wavelength: 1550 nm.

Power consumption is 1.1 watts maximum.

Refer to the HP website at www.hp.com/networking/services for details on Services

> the service-level descriptions and product numbers. For details about services and response times in your area, please contact your local HP sales office.

HP X121 1G SFP LC LH

Transceiver (J4860C)

A small form-factor pluggable (SFP) Gigabit LH **Environment** transceiver that provides a full-duplex Gigabit solution up to 70 km on singlemode fiber.

Ports

Cabling

Notes

1 LC 1000BASE-LH port (no IEEE standard exists for 1550 nm optics); Duplex:

full only

Physical characteristics Dimensions: 2.17(d) x 0.60(w) x 0.46(h) in. (5.5 x 1.53 x 1.18 cm)

Weight: 0.04 lb. (0.02 kg)

Operating temperature: -40°F to 185°F (-40°C to 85°C)

Operating relative humidity: 0% to 95% @ 77°F (25°C), noncondensing Nonoperating/Storage temperature: -40°F to 185°F (-40°C to 85°C)

Altitude: up to 10,000 ft. (3 km)

Cable type:

 Low metal content, single-mode fiber-optic, complying with ITU-T G.652 and ISO/IEC 793-2 Type B1;

Maximum distance:

10-70,000 m (single-mode fiber)



Accessory Product Details

Notes Power consumption is 0.8 watts typical with 1 watt maximum at 100%

utilization.

For distances less than 20 km, a 10 dB attenuator must be used.

For distances between 20 km and 40 km, a 5 dB attenuator must be used.

Attenuators can be purchased from most cable vendors.

Services Refer to the HP website at www.hp.com/networking/services for details on the

service-level descriptions and product numbers. For details about services and

response times in your area, please contact your local HP sales office.

HP X121 1G SFP LC SX

Transceiver (J4858C)

A small form-factor pluggable (SFP) Gigabit SX transceiver that provides a full-duplex Gigabit solution up to 550 m on multimode fiber.

Ports

1 LC 1000BASE-SX port; Duplex: full only

Physical characteristics Dimensions: 2.24(d) x 0.54(w) x 0.48(h) in. (5.69 x 1.37 x 1.22 cm)

Weight: 0.04 lb. (0.02 kg) Transceiver form factor: SFP

Environment Operating temperature: 32°F to 158°F (0°C to 70°C)

Operating relative humidity: 5% to 85%, noncondensing

Nonoperating/Storage temperature: -40°F to 203°F (-40°C to 85°C)

Altitude: up to 10,000 ft. (3 km)

Electrical characteristics Power consumption typical: 0.4 W

Power consumption maximum: 0.7 W

Cabling Type:

 62.5/125 μm or 50/125 μm (core/cladding) diameter, graded-index, low metal content, multimode fiber optic, complying with ITU-T G.651 and ISO/IEC 793-2 Type A1b or A1a, respectively;

Maximum distance:

2-220 m (62.5 μm core diameter, 160 MHz*km bandwidth

2-275 m (62.5 μm core diameter, 200 MHz*km bandwidth

• 2-500 m (50 µm core diameter, 400 MHz*km bandwidth)

2-550 m (50 μm core diameter, 500 MHz*km bandwidth)

Cable length: 2-550m Fiber type: Multi Mode

Services Refer to the HP website at www.hp.com/networking/services for details on the

service-level descriptions and product numbers. For details about services and

response times in your area, please contact your local HP sales office.



Accessory Product Details

HP X121 1G SFP LC LX

Transceiver (J4859C)

HP X121 1G SFP LC LX Transceiver: An SFP format gigabit transceiver with LC connectors using LX technology.

Physical characteristics

Environment

Operating temperature: 32°F to 158°F (0°C to 70°C)

Operating relative humidity: 0% to 85%, noncondensing

Nonoperating/Storage temperature: -40°F to 212°F (-40°C to 100°C)

Dimensions: 2.24(d) x 0.54(w) x 0.486(h) in. (5.69 x 1.37 x 1.23 cm)

1 LC 1000BASE-LX port (IEEE 802.3z Type 1000BASE-LX); Duplex: full only

Altitude: up to 10,000 ft. (3 km)

Weight: 0.04 lb. (0.02 kg)

Cabling Type:

> • Either single mode or multimode; 62.5/125 μm or 50/125 μm (core/cladding) diameter, graded-index, low metal content, multimode fiber optic, complying with ITU-T G.651 and ISO/IEC 793-2 Type A1b or A1a, respectively; Low metal content, single-mode fiber-optic. complying with ITU-T G.652 and ISO/IEC 793-2 Type B1;

Maximum distance:

- 2-550 m (multimode 62.5 µm core diameter, 500 MHz*km bandwidth)
- 2-550 m (multimode 50 µm core diameter, 400 MHz*km bandwidth)
- 2-550 m (multimode 50 μm core diameter, 500 MHz*km bandwidth)
- 2-10,000 m (single-mode fiber)

Notes A mode conditioning patch cord may be needed in some multimode fiber

installations.

Wavelength: 1310nm

Power Consumption: < 500mW Typical

Services Refer to the HP website at www.hp.com/networking/services for details on the

service-level descriptions and product numbers. For details about services and

response times in your area, please contact your local HP sales office.

HP X121 1G SFP RJ45 T

Transceiver (J8177C)

HP X121 1G SFP RJ45 T Transceiver: An SFP format gigabit transceiver with RJ45 connectors using 1000BaseT technology.

Ports

Environment

Physical characteristics

1 RJ-45 1000BASE-T port (IEEE 802.3ab Type 1000BASE-T); Duplex: full only

Dimensions: 2.71(d) x 0.54(w) x 0.55(h) in. (6.88 x 1.37 x 1.4 cm)

Weight: 0.06 lb. (0.03 kg)

Operating temperature: 32°F to 158°F (0°C to 70°C); with 100 LFM airflow over

the SFP module

Operating relative humidity: 0% to 95% @ 75°F (25°C), noncondensing Nonoperating/Storage temperature: -40°F to 185°F (-40°C to 85°C) Nonoperating/Storage relative humidity: 0% to 95% @ 77°F (25°C),

noncondensing

Altitude: up to 10,000 ft. (3000 km)

Cabling

Cable type:

1000BASE-T: Category 5 (5E or better recommended), 100 Ù differential 4pair unshielded twisted pair (UTP) or shielded twisted pair (STP) balanced,

complying with IEEE 802.3ab 1000BASE-T;

Maximum distance:



Accessory Product Details

• 100 m

Notes Power consumption is nominally 1 watt.

For supported platforms and minimum software requirements to support this product, see the document titled "Support for the J8177C 1000Base-T Mini-GBIC" on the "HP Mini-GBICs and SFPs" Manuals Web page.

The J8177C Gigabit copper mini-GBIC is not supported on dual-personality ports

The J8177C is capable of 100 Mb operation. This is supported on only the HP E8200zl, E5400zl, and HP E6200-24G-mGBIC yl Switches using software version K.12.21 or later. Use the "auto-100" port setting to enable 100 Mb operation.

Important: The earlier J8177B does not support 100 Mb operation. When used in the Switch gl 20-Port 10/100/1000 Module (J4908A), the J8177C mini-GBIC can be installed in either the upper or lower mini-GBIC

port, but will block access to the other port.

Services Refer to the HP website at www.hp.com/networking/services for details on

the service-level descriptions and product numbers. For details about services and response times in your area, please contact your local HP sales office.

HP X122 1G SFP LC BX-D Ports

Transceiver (J9142B)

A small form-factor pluggable (SFP) Gigabit-BX (bi-directional)

"downstream" transceiver that provides a full-duplex Gigabit solution up to 10 km on one strand of single-mode fiber. The J9142B connects to the J9143B "upstream"

transceiver, or to any IEEEstandard 1000BASE-BX10-U ("upstream") device. 1 LC 1000BASE-BX10 port (IEEE 802.3ah Type 1000BASE-BX10-D); Duplex:

full only

Physical characteristics

Environment

Cabling

Notes

Dimensions 2.19(d) x 0.54(w) x 0.46(h) in. (5.57 x 1.37 x 1.18

cm)

Weight 0.04 lb. (0.02 kg)

Operating temperature 32°F to 158°F (0°C to 70°C) **Operating relative** 0% to 95%, non-condensing

humidity

Non-operating/ $-40^{\circ}\text{F to }185^{\circ}\text{F} -40^{\circ}\text{C to }85^{\circ}\text{C}$

Storage temperature

Type:

Single-mode fiber optic, complying with ITU-T G.652;

Maximum distance:

0.5-10,000 m (single-mode fiber)

Transmit wavelength: 1490 nm. Receive wavelength: 1310 nm.

Power consumption is 1 watt maximum.

For supported platforms and minimum software requirements to support this product, see the document titled "Support for the HP BX Transceivers" on the "HP Mini-GBICs and SFPs" Manuals Web page.

The J9142B connects to the J9143B "upstream" transceiver, or to any IEEE-standard 1000BASE-BX10-U ("upstream") device. (A 1000-BX-D transceiver can only connect to a 1000-BX-U product. You cannot connect two 1000-BX-D

transceivers together.)

Services Refer to the HP website at: www.hp.com/networking/services for details on

the service-level descriptions and product numbers. For details about services and response times in your area, please contact your local HP sales office.

Accessory Product Details

HP X122 1G SFP LC BX-U Transceiver (J9143B)

(bi-directional) "upstream"

transceiver that provides a full-duplex Gigabit solution

up to 10 km on one strand

of single-mode fiber. The

standard 1000BASE-BX10-

transceiver, or to any IEEE- Cabling

J9143B connects to the

J9142B "downstream"

D ("downstream")

device.

A small form-factor pluggable (SFP) Gigabit-BX

Ports

Environment

Notes

Notes

1 LC 1000BASE-BX10 port (IEEE 802.3ah Type 1000BASE-BX10-U); Duplex:

full only

Physical characteristics

Dimensions 2.19(d) x 0.54(w) x 0.46(h) in. (5.57 x 1.37 x 1.18

Weight 0.04 lb. (0.02 kg)

Operating temperature 32°F to 158°F (0°C to 70°C) Operating relative 0% to 95%, non-condensing

humidity

Non-operating/ -40°F to 185°F -40°C to 85°C)

Storage temperature

Single-mode fiber optic, complying with ITU-T G.652;

Maximum distance:

0.5-10,000 m (single-mode fiber)

Transmit wavelength: 1310 nm. Receive wavelength: 1490 nm.

For supported platforms and minimum software requirements to support this product, see the document titled "Support for the HP BX Transceivers" on the "HP Mini-GBICs and SFPs" Manuals Web page.

The J9143B connects to the J9142B "downstream" transceiver, or to any IEEE-

standard 1000BASE-BX10-D ("downstream") device. (A 1000-BX-U

transceiver can only connect to a 1000-BX-D product. You cannot connect two 1000-BX-U transceivers together.)

Power consumption is 1 watt maximum.

Services Refer to the HP website at: www.hp.com/networking/services for details on

> the service-level descriptions and product numbers. For details about services and response times in your area, please contact your local HP sales office.

Cable type:

50/125 µm (core/cladding) diameter, mulitimode fiber optic, with effective modal bandwidth of 2000 MHz/km as detailed in TIA-492AAAC for distances of up to 300 m

Maximum distance:

10Gbps Transfer Rate (Ethernet): 300m

Cable Specs: Tight buffered duplex fiber optic multimode OM3 50/125 um fiber optic cable and Ethernet assembly with LC duplex connectors on one end

and LC duplex connectors on other end.

• Dimensions: Core diameter: 50 ± 3.0um Cladding diameter: 125 ± 2.0um Coating diameter: 245 ± 10um

- Optical glass: Bandwidth: For LED sources: 1500/500 MHz-km @850/1300nm.
- Optical glass: Bandwidth: For Laser sources: 2000/500 MHz-km @850/1300nm. VCSEL Laser sources: 600 / 600 meters @850/1300nm

HP 0.5 m Multimode OM3 Cabling LC/LC Optical Cable

(AJ833A)

Accessory Product Details

- for Gigabit Ethernet compliant links.
- CABLE: The cable is duplex zipcord graded index 50/125um multimode optical fiber and designed to work in both the 850 and 1300 nm wavelength windows.
- BULK CABLE & CABLE ASSEMBLY CONFIGURATION:
- Jacket Material: Riser Grade Low Smoke Zero Halogen thermoplastic.
- Jacket Color: Agua for OM3 multimode per TIA 598
- Boot Color: White
- Insertion Loss: less than 0.5 dB @ 850 with LED source, 0.003 dB/M added for lengths > 30 meters.
- Maximum Cable attenuation: 3.0 dB/km @ 850 nm, 1.0 dB/Km @ 1310 nm @ 23°C as tested in accordance with EIA 455-46.
- Weight: Air Packed Weight: 1 LB Net Weight: 0.454Kg

Services

Refer to the HP website at www.hp.com/networking/services for details on the service-level descriptions and product numbers. For details about services and response times in your area, please contact your local HP sales office.

HP 1 m Multimode OM3 LC/LC Optical Cable (AJ834A)

Cabling

Cable type:

 $50/125~\mu m$ (core/cladding) diameter, mulitimode fiber optic, with effective modal bandwidth of 2000 MHz/km as detailed in TIA-492AAAC for distances of up to 300 m

Maximum distance:

10Gbps Transfer Rate (Ethernet): 300m

Notes

Cable Specs: Tight buffered duplex fiber optic multimode OM3 50/125 um fiber optic cable and Ethernet assembly with LC duplex connectors on one end and LC duplex connectors on other end.

- Dimensions: Core diameter: 50 ± 3.0um Cladding diameter: 125 ± 2.0um
 Coating diameter: 245 ± 10um
- Optical Glass Bandwidth: For LED sources: 1500/500 MHz-km @850/1300nm.
- Optical Glass: For Laser sources: 2000/500 MHz-km @850/1300nm.
 VCSEL Laser sources: Shall achieve 600 / 600 meters @850/1300nm for Gigabit Ethernet compliant links.
- CABLE: The cable is duplex zipcord graded index 50/125um multimode optical fiber. The cable is designed to work in both the 850 and 1300 nm wavelength windows.
- BULK CABLE & CABLE ASSEMBLY CONFIGURATION:
- Jacket Material: Riser Grade Low Smoke Zero Halogen thermoplastic.
- Jacket Color: Aqua for OM3 multimode per TIA 598
- Boot Color: White
- Insertion Loss: less than 0.5 dB @ 850 with LED source, 0.003 dB/M added for lengths > 30 meters.
- Maximum Cable attenuation: 3.0 dB/km @ 850 nm, 1.0 dB/Km @ 1310 nm @ 23°C as tested in accordance with EIA 455-46.
- Weight: Air Packed Weight: 1 LB Net Weight: 0.454Kq



Accessory Product Details

Services

Refer to the HP website at www.hp.com/networking/services for details on the service-level descriptions and product numbers. For details about services and response times in your area, please contact your local HP sales office.

HP 2 m Multimode OM3 LC/LC Optical Cable (AJ835A)

Cabling

Cable type:

 $50/125~\mu m$ (core/cladding) diameter, mulitimode fiber optic, with effective modal bandwidth of 2000 MHz/km as detailed in TIA-492AAAC for distances of up to 300 m;

Maximum distance:

10Gbps Transfer Rate (Ethernet): 300m

Notes

Cable Specs: Tight buffered duplex fiber optic multimode OM3 50/125 um fiber optic cable and Ethernet assembly with LC duplex connectors on one end and LC duplex connectors on other end.

- Dimensions: Core diameter: 50 ± 3.0um Cladding diameter: 125 ± 2.0um
 Coating diameter: 245 ± 10um
- Optical Glass Bandwidth: For LED sources: 1500/500 MHz-km @850/1300nm.
- Optical Glass: For Laser sources: 2000/500 MHz-km @850/1300nm.
 VCSEL Laser sources: Shall achieve 600 / 600 meters @850/1300nm for Gigabit Ethernet compliant links.
- CABLE: The cable is duplex zipcord graded index 50/125um multimode optical fiber. The cable is designed to work in both the 850 and 1300 nm wavelength windows.
- BULK CABLE & CABLE ASSEMBLY CONFIGURATION:
- Jacket Material: Riser Grade Low Smoke Zero Halogen thermoplastic.
- Jacket Color: Aqua for OM3 multimode per TIA 598
- Boot Color: White
- Insertion Loss: less than 0.5 dB @ 850 with LED source, 0.003 dB/M added for lengths > 30 meters.
- Maximum Cable attenuation: 3.0 dB/km @ 850 nm, 1.0 dB/Km @ 1310 nm @ 23°C as tested in accordance with EIA 455-46.
- Weight: Air Packed Weight: 1 LB Net Weight: 0.454Kg

Services



Accessory Product Details

HP 5 m Multimode OM3 LC/LC Optical Cable (AJ836A) Cabling Cable type:

 $50/125~\mu m$ core/cladding) diameter, mulitimode fiber optic, with effective modal bandwidth of 2000 MHz/km as detailed in TIA-492AAAC for distances of up to 300 m;

Maximum distance:

10Gbps Transfer Rate (Ethernet): 300m

Cable Specs: This specification defines the detail requirements for a tight buffered duplex fiber optic multimode OM3 50/125 um fiber optic cable and Ethernet assembly with LC duplex connectors on one end and LC duplex connectors on other end.

- Dimensions: Core diameter: 50 ± 3.0um Cladding diameter: 125 ± 2.0um Coating diameter: 245 ± 10um
- Optical Glass Bandwidth: For LED sources: 1500/500 MHz-km @850/1300nm.
- Optical Glass: For Laser sources: 2000/500 MHz-km @850/1300nm.
 VCSEL Laser sources: Shall achieve 600 / 600 meters @850/1300nm for Gigabit Ethernet compliant links.
- CABLE: The cable is duplex zipcord graded index 50/125um multimode optical fiber. The cable is designed to work in both the 850 and 1300 nm wavelength windows.
- BULK CABLE & CABLE ASSEMBLY CONFIGURATION:
- Jacket Material: Riser Grade Low Smoke Zero Halogen thermoplastic.
- Jacket Color: Aqua for OM3 multimode per TIA 598
- Boot Color: White
- Insertion Loss: less than 0.5 dB @ 850 with LED source, 0.003 dB/M added for lengths > 30 meters.
- Maximum Cable attenuation: 3.0 dB/km @ 850 nm, 1.0 dB/Km @ 1310 nm @ 23°C as tested in accordance with EIA 455-46.
- Weight: Air Packed Weight: 1 LB Net Weight: 0.454Kg

Services

Notes

HP 15 m Multimode OM3 Cabling LC/LC Optical Cable

(AJ837A)

Notes

Cable type:

 $50/125 \, \mu m$ (core/cladding) diameter, mulitimode fiber optic, with effective modal bandwidth of 2000 MHz/km as detailed in TIA-492AAAC for distances of up to 300 m:

Maximum distance:

10Gbps Transfer Rate (Ethernet): 300m

Cable Specs: Tight buffered duplex fiber optic multimode OM3 50/125 um fiber optic cable and Ethernet assembly with LC duplex connectors on one end and LC duplex connectors on other end.

- Dimensions: Core diameter: 50 ± 3.0um Cladding diameter: 125 ± 2.0um
 Coating diameter: 245 ± 10um
- Optical Glass Bandwidth: For LED sources: 1500/500 MHz-km @850/1300nm.
- Optical Glass: For Laser sources: 2000/500 MHz-km @850/1300nm.
 VCSEL Laser sources: Shall achieve 600 / 600 meters @850/1300nm for Gigabit Ethernet compliant links.
- CABLE: The cable is duplex zipcord graded index 50/125um multimode optical fiber. The cable is designed to work in both the 850 and 1300 nm wavelength windows.
- BULK CABLE & CABLE ASSEMBLY CONFIGURATION:
- Jacket Material: Riser Grade Low Smoke Zero Halogen thermoplastic.
- Jacket Color: Aqua for OM3 multimode per TIA 598
- Boot Color: White
- Insertion Loss: less than 0.5 dB @ 850 with LED source, 0.003 dB/M added for lengths > 30 meters.
- Maximum Cable attenuation: 3.0 dB/km @ 850 nm, 1.0 dB/Km @ 1310 nm @ 23°C as tested in accordance with EIA 455-46.
- Weight: Air Packed Weight: 1 LB Net Weight: 0.454Kg

Services



HP 30 m Multimode OM3 Cabling LC/LC Optical Cable

(AJ838A)

Notes

Cable type:

 $50/125 \, \mu m$ (core/cladding) diameter, mulitimode fiber optic, with effective modal bandwidth of 2000 MHz/km as detailed in TIA-492AAAC for distances of up to 300 m;

Maximum distance:

10Gbps Transfer Rate (Ethernet): 300m

Cable Specs: Tight buffered duplex fiber optic multimode OM3 50/125 um fiber optic cable and Ethernet assembly with LC duplex connectors on one end and LC duplex connectors on other end.

- Dimensions: Core diameter: 50 ± 3.0um Cladding diameter: 125 ± 2.0um
 Coating diameter: 245 ± 10um
- Optical Glass Bandwidth: For LED sources: 1500/500 MHz-km @850/1300nm.
- Optical Glass: For Laser sources: 2000/500 MHz-km @850/1300nm.
 VCSEL Laser sources: Shall achieve 600 / 600 meters @850/1300nm for Gigabit Ethernet compliant links.
- CABLE: The cable is duplex zipcord graded index 50/125um multimode optical fiber. The cable is designed to work in both the 850 and 1300 nm wavelength windows.
- BULK CABLE & CABLE ASSEMBLY CONFIGURATION:
- Jacket Material: Riser Grade Low Smoke Zero Halogen thermoplastic.
- Jacket Color: Aqua for OM3 multimode per TIA 598
- Boot Color: White
- Insertion Loss: less than 0.5 dB @ 850 with LED source, 0.003 dB/M added for lengths > 30 meters.
- Maximum Cable attenuation: 3.0 dB/km @ 850 nm, 1.0 dB/Km @ 1310 nm @ 23°C as tested in accordance with EIA 455-46.
- Weight: Air Packed Weight: 1 LB Net Weight: 0.454Kg

Services



HP 50 m Multimode OM3 Cabling LC/LC Optical Cable

(AJ839A)

Notes

Cable type:

 $50/125~\mu m$ (core/cladding) diameter, mulitimode fiber optic, with effective modal bandwidth of 2000 MHz/km as detailed in TIA-492AAAC for distances of up to 300 m;

Maximum distance:

10Gbps Transfer Rate (Ethernet): 300m

Cable Specs: Tight buffered duplex fiber optic multimode OM3 50/125 um fiber optic cable and Ethernet assembly with LC duplex connectors on one end and LC duplex connectors on other end.

- Dimensions: Core diameter: 50 ± 3.0um Cladding diameter: 125 ± 2.0um Coating diameter: 245 ± 10um
- Optical Glass Bandwidth: For LED sources: 1500/500 MHz-km @850/1300nm.
- Optical Glass: For Laser sources: 2000/500 MHz-km @850/1300nm.
 VCSEL Laser sources: Shall achieve 600 / 600 meters @850/1300nm for Gigabit Ethernet compliant links.
- CABLE: The cable is duplex zipcord graded index 50/125um multimode optical fiber. The cable is designed to work in both the 850 and 1300 nm wavelength windows.
- BULK CABLE & CABLE ASSEMBLY CONFIGURATION:
- Jacket Material: Riser Grade Low Smoke Zero Halogen thermoplastic.
- Jacket Color: Aqua for OM3 multimode per TIA 598
- Boot Color: White
- Insertion Loss: less than 0.5 dB @ 850 with LED source, 0.003 dB/M added for lengths > 30 meters.
- Maximum Cable attenuation: 3.0 dB/km @ 850 nm, 1.0 dB/Km @ 1310 nm @ 23°C as tested in accordance with EIA 455-46.
- Weight: Air Packed Weight: 1 LB Net Weight: 0.454Kg

Services



HP Premier Flex LC/LC Multi-mode OM4 2 fiber 1m Cable (QK732A) Notes

Cable Specs: Graded-index, "bendable" fiber optic multimode OM3+ 50/125um duplex cable and Ethernet assembly with LC duplex connectors on each end.

- Core Diameter: 50um ±3um, Cladding diameter: 125um ±2um; Coating diameter: 245 ± 10um
- Bandwidth: 3000 MHz-km @ 850nm (Laser)
- Jacket Color: Blue
- Jacket Material: Riser Grade Low Smoke Zero Halogen (LSZH) thermoplastic
- · Boot Color: White
- Outer Jacket Print: HP PremierFlex OM3+ Fiber Optic Cable, 50/125um, Type OFNR (UL), LSZH, cUL, OFN FT4, ROHS. Cable also has a longitudinal white stripe that runs the entire length of the cable.
- \bullet Insertion Loss: Less than 0.5dB @ 850nm with LED source, 0.003dB/m added for lengths >30m
- Maximum Cable Attenuation: 3.0 dB/km @ 850nm, 1.0 dB/km @ 1310nm @ 23°C as tested in accordance with EIA 455-45

Services

Refer to the HP website at www.hp.com/networking/services for details on the service-level descriptions and product numbers. For details about services and response times in your area, please contact your local HP sales office.

HP Premier Flex LC/LC Multi-mode OM4 2 fiber 2m Cable (QK733A) Notes

Cable Specs: Graded-index, "bendable" fiber optic multimode OM3+ 50/125um duplex cable and Ethernet assembly with LC duplex connectors on each end.

- Core diameter: 50um ±3um, Cladding diameter: 125um ±2um; Coating diameter: 245 ± 10um
- Bandwidth: 3000 MHz-km @ 850nm (Laser)
- Jacket Color: Blue
- Jacket Material: Riser Grade Low Smoke Zero Halogen (LSZH) thermoplastic
- · Boot Color: White
- Outer Jacket Print: HP PremierFlex OM3+ Fiber Optic Cable, 50/125um, Type OFNR (UL), LSZH, cUL, OFN FT4, ROHS. Cable also has a longitudinal white stripe that runs the entire length of the cable.
- \bullet Insertion Loss: Less than 0.5dB @ 850nm with LED source, 0.003dB/m added for lengths >30m
- Maximum Cable Attenuation: 3.0 dB/km @ 850nm, 1.0 dB/km @ 1310nm @ 23°C as tested in accordance with EIA 455-45

Services

HP Premier Flex LC/LC Multi-mode OM4 2 fiber 5m Cable (QK734A) Notes

Cable Specs: Graded-index, "bendable" fiber optic multimode OM3+ 50/125um duplex cable and Ethernet assembly with LC duplex connectors on each end.

- Core diameter: 50um ±3um, Cladding diameter: 125um ±2um; Coating diameter: 245 ± 10um
- Bandwidth: 3000 MHz-km @ 850nm (Laser)
- Jacket Color: Blue
- Jacket Material: Riser Grade Low Smoke Zero Halogen (LSZH) thermoplastic
- · Boot Color: White
- Outer Jacket Print: HP PremierFlex OM3+ Fiber Optic Cable, 50/125um, Type OFNR (UL), LSZH, cUL, OFN FT4, ROHS. Cable also has a longitudinal white stripe that runs the entire length of the cable.
- \bullet Insertion Loss: Less than 0.5dB @ 850nm with LED source, 0.003dB/m added for lengths >30m
- Maximum Cable Attenuation: 3.0 dB/km @ 850nm, 1.0 dB/km @ 1310nm @ 23°C as tested in accordance with EIA 455-45

Services

Refer to the HP website at www.hp.com/networking/services for details on the service-level descriptions and product numbers. For details about services and response times in your area, please contact your local HP sales office.

HP Premier Flex LC/LC Multi-mode 0M4 2 fiber 15m Cable (QK735A) Notes

Cable Specs: Graded-index, "bendable" fiber optic multimode OM3+ 50/125um duplex cable and Ethernet assembly with LC duplex connectors on each end.

- Core diameter: 50um ±3um, Cladding diameter: 125um ±2um; Coating diameter: 245 ± 10um
- Bandwidth: 3000 MHz-km @ 850nm (Laser)
- Jacket Color: Blue
- Jacket Material: Riser Grade Low Smoke Zero Halogen (LSZH) thermoplastic
- · Boot Color: White
- Outer Jacket Print: HP PremierFlex OM3+ Fiber Optic Cable, 50/125um, Type OFNR (UL), LSZH, cUL, OFN FT4, ROHS. Cable also has a longitudinal white stripe that runs the entire length of the cable.
- \bullet Insertion Loss: Less than 0.5dB @ 850nm with LED source, 0.003dB/m added for lengths >30m
- Maximum Cable Attenuation: 3.0 dB/km @ 850nm, 1.0 dB/km @ 1310nm @ 23°C as tested in accordance with EIA 455-45

Services

HP Premier Flex LC/LC Multi-mode OM4 2 fiber 30m Cable (QK736A) Notes

Cable Specs: Graded-index, "bendable" fiber optic multimode OM3+ 50/125um duplex cable and Ethernet assembly with LC duplex connectors on each end.

- Core diameter: 50um ±3um, Cladding diameter: 125um ±2um; Coating diameter: 245 ± 10um
- Bandwidth: 3000 MHz-km @ 850nm (Laser)
- Jacket Color: Blue
- Jacket Material: Riser Grade Low Smoke Zero Halogen (LSZH) thermoplastic
- · Boot Color: White
- Outer Jacket Print: HP PremierFlex OM3+ Fiber Optic Cable, 50/125um, Type OFNR (UL), LSZH, cUL, OFN FT4, ROHS. Cable also has a longitudinal white stripe that runs the entire length of the cable.
- \bullet Insertion Loss: Less than 0.5dB @ 850nm with LED source, 0.003dB/m added for lengths >30m
- Maximum Cable Attenuation: 3.0 dB/km @ 850nm, 1.0 dB/km @ 1310nm @ 23°C as tested in accordance with EIA 455-45

Services

Refer to the HP website at www.hp.com/networking/services for details on the service-level descriptions and product numbers. For details about services and response times in your area, please contact your local HP sales office.

HP Premier Flex LC/LC Multi-mode 0M4 2 fiber 50m Cable (QK737A) Notes

Cable Specs: Graded-index, "bendable" fiber optic multimode OM3+ 50/125um duplex cable and Ethernet assembly with LC duplex connectors on each end.

- Core diameter: 50um ±3um, Cladding diameter: 125um ±2um; Coating diameter: 245 ± 10um
- Bandwidth: 3000 MHz-km @ 850nm (Laser)
- Jacket Color: Blue
- Jacket Material: Riser Grade Low Smoke Zero Halogen (LSZH) thermoplastic
- · Boot Color: White
- Outer Jacket Print: HP PremierFlex OM3+ Fiber Optic Cable, 50/125um, Type OFNR (UL), LSZH, cUL, OFN FT4, ROHS. Cable also has a longitudinal white stripe that runs the entire length of the cable.
- \bullet Insertion Loss: Less than 0.5dB @ 850nm with LED source, 0.003dB/m added for lengths >30m
- Maximum Cable Attenuation: 3.0 dB/km @ 850nm, 1.0 dB/km @ 1310nm @ 23°C as tested in accordance with EIA 455-45

Services

Accessory Product Details

HP gl/xl/vl Switch **Redundant Power Supply**

(J4839A)

Physical characteristics

Dimensions

7.9(d) x 6.3(w) x 5.0(h) in. (20.07 x 16.0 x 12.7 cm)

Weight 5.55 lb. (2.5 kg)

Electrical characteristics Voltage

100-127/200-240 VAC

Current 8.2/3.8 A **Frequency** 50/60 Hz

Notes

For additional RPS specification information, see the data sheet for the

product in which the RPS is being installed.

Refer to the HP website at: www.hp.com/networking/services for details on Services

> the service-level descriptions and product numbers. For details about services and response times in your area, please contact your local HP sales office.

HP Identity Driven Manager 3.0 Software--**500-User License** (J9438A)

Identity Driven Manager 3.0 software and license for managing up to 500 users.

RADIUS server support Microsoft Network Policy Server on Windows Server 2008 (32-bit)

Microsoft Internet Authentication Service (IAS) on Windows Server 2003 (32-

bit)

FreeRADIUS supplied with Red Hat Enterprise Linux (4.7 and 5.2)

RADIUS on the Network Access Controller 800

FreeRADIUS supplied with SuSE Linux Enterprise Server (9.3 and 10.2)

Features Intuitive Explorer-style interface

OpenView NNM integration

Application of policies by user identity

- Auto VLAN assignment
- Auto set quality of service by user
- Auto set bandwidth assignment by user

Rule-based access rights deployment

Dynamic rights assignment based on:

- Time
- Location
- User system

Auto-discovery of:

- RADIUS servers
- Realms
- Users

Additional specifications **Notes**

- Supports environments with up to 10,000 users.
- Supports up to 10 RADIUS servers with HP Identity Driven Manager agents installed.

Requires the HP PCM Plus 3.0 or greater network management platform.

Accessory Product Details

 Please see HP PCM Plus 3.0 for hardware and software system requirements.

Services

3-Year, 9x5 SW phone support, software updates (UQ124E) 3-year, 24x7 SW phone support, software updates (UQ125E)

Refer to the HP website at www.hp.com/networking/services for details on the

service-level descriptions and product numbers. For details about services and response times in your area, please contact your local HP sales office.

HP Identity Driven
Manager 3.0 Software-Additional 1,000-User
License (J9440A)

License to add support for managing an additional 1,000 users with the Identity Driven Manager 3.0 product.

RADIUS server support

Features

Notes

Additional specifications

- Supports environments with up to 10,000 users.
- Supports up to 10 RADIUS servers with HP Identity Driven Manager agents installed.

Requires the HP PCM Plus 3.0 or greater network management platform.

 Please see HP PCM Plus 3.0 for hardware and software system requirements. Requires the HP Identity Driven Manager 3.0 base product (J9438A).

Multiple licenses for additional 1,000 users can be added to the base HP Identity Driven Manager product to support larger numbers of users.

3-year, 24x7 SW phone support, software updates (UQ119E) 3-Year, 9x5 SW phone support, software updates (UQ118E)

Refer to the HP website at www.hp.com/networking/services for details on the service-level descriptions and product numbers. For details about services and response times in your area, please contact your local HP sales office.

Services

Accessory Product Details

HP Identity Driven Manager 3.0 Software--Unlimited-User License (J9439A) Identity Driven Manager 3.0 software and license for managing an unlimited number of users.

RADIUS server support Mic

Microsoft Network Policy Server on Windows Server 2008 (32-bit)

Microsoft Internet Authentication Service (IAS) on Windows Server 2003 (32-

bit)

FreeRADIUS supplied with Red Hat Enterprise Linux (4.7 and 5.2)

RADIUS on the Network Access Controller 800

FreeRADIUS supplied with SuSE Linux Enterprise Server (9.3 and 10.2)

Features Intuitive Explorer-style interface

OpenView NNM integration

Application of policies by user identity

Auto VLAN assignment

• Auto set quality of service by user

Auto set bandwidth assignment by user

Rule-based access rights deployment

Dynamic rights assignment based on:

Time

Location

User system

Auto-discovery of:

RADIUS servers

Realms

Users

Notes Additional specifications

Services

• Supports environments with up to 10,000 users.

Supports up to 10 RADIUS servers with HP Identity Driven Manager

agents installed.

Requires the HP PCM Plus 3.0 or greater network management platform.

Please see HP PCM Plus 3.0 for hardware and software system requirements.

3-year, 24x7 SW phone support, software updates (UQ133E)

3-Year, 9x5 SW phone support, software updates (UQ132E)

Refer to the HP website at www.hp.com/networking/services for details on

service-level descriptions and product numbers. For details about services and

response times in your area, please contact your local HP sales office.



Accessory Product Details

To learn more, visit: www.hp.com/networking

© Copyright 2013 Hewlett-Packard Development Company, L.P. The information contained herein is subject to change without notice. The only warranties for HP products and services are set forth in the express warranty statements accompanying such products and services. Nothing herein should be construed as constituting an additional warranty. HP shall not be liable for technical or editorial errors or omissions contained herein.

