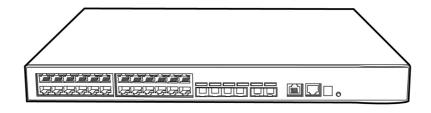
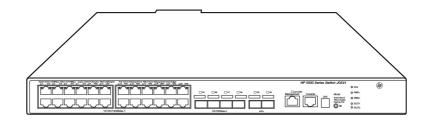
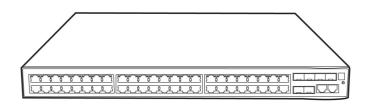
Overview



HP 5500-24G-4SFP HI Switch with 2 interface Slots



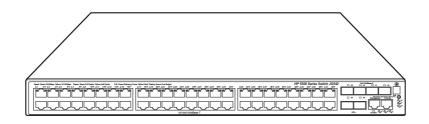
HP 5500-24G-PoE+-4SFP HI Switch with 2 Interface Slots



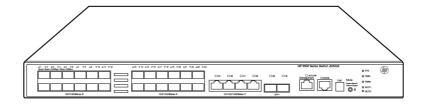
HP 5500-48G-4SFP HI Switch with 2 interface Slots



Overview



HP 5500-48G-PoE+-4SFP HI Switch with 2 Interface Slots



HP 5500-24G-SFP HI Switch with 2 Interface Slots

Models

JG311A
JG312A
JG541A
JG542A
JG543A



Overview

Key features

- High expandability for investment protection
- Premium resiliency and integrated management
- SDN readiness with OpenFlow support
- Full-featured IPv4/IPv6 dual stack
- 1440 W of PoE+ power using dual power supplies for high resiliency

Product overview

The HP 5500 HI Switch Series comprises Gigabit Ethernet switches that deliver outstanding resiliency, security, and multiservice support capabilities at the edge layer of data center, large campus, and metro Ethernet networks. The switches can also be used in the core layer of SMB networks.

With Intelligent Resilient Fabric (IRF) support and available dual power supplies, the HP 5500 HI Switch Series can deliver the highest levels of resiliency and manageability. In addition, the PoE+ models provide up to 1,440 W of PoE+ power with the dual power supply configuration.

Designed with two fixed 10GbE ports and extension module flexibility, these switches can provide up to six 10GbE uplink or 70 GbE ports. With complete IPv4/IPv6, OpenFlow, and MPLS/VPLS features, the series provides investment protection with an easy transition from IPv4 to IPv6 networks.

Features and benefits

Software-defined networking

• OpenFlow

supports OpenFlow 1.0 and 1.3 specifications to enable SDN by allowing separation of the data (packet forwarding) and control (routing decision) paths

Quality of Service (QoS)

• Advanced classifier-based QoS

classifies traffic using multiple match criteria based on Layer 2, 3, and 4 information; applies QoS policies such as setting priority level and rate limit to selected traffic on a per-port or per-VLAN basis

• Traffic policing

supports Committed Access Rate (CAR) and line rate

Powerful QoS feature

creates traffic classes based on access control lists (ACLs), IEEE 802.1p precedence, IP, and DSCP or Type of Service (ToS) precedence; supports filter, redirect, mirror, or remark; supports the following congestion actions: strict priority (SP) queuing, weighted round robin (WRR), weighted fair queuing (WFQ), weighted random early discard (WRED), weighted deficit round robin (WDRR), SP+WDRR, and SP+WFQ.

• Storm restraint

allows limitation of broadcast, multicast, and unknown unicast traffic rate to reduce unwanted broadcast traffic on the network

Management

• Friendly port names

allow assignment of descriptive names to ports

• **sFlow** (RFC 3176)

provides scalable ASIC-based wirespeed network monitoring and accounting with no impact on network performance; this



Overview

allows network operators to gather a variety of sophisticated network statistics and information for capacity planning and realtime network monitoring purposes

- **Complete session logging** provides detailed information for problem identification and resolution
- Remote configuration and management enables configuration and management through a secure Web browser or a CLI located on a remote device
- Manager and operator privilege levels provides read-only (operator) and read/write (manager) access on CLI and Web browser management interfaces
- Management VLAN

segments traffic to and from management interfaces, including CLI/telnet, a Web browser interface, and SNMP

- Command authorization leverages RADIUS to link a custom list of CLI commands to an individual network administrator's login; an audit trail documents activity
- Secure web GUI

provides a secure, easy-to-use graphical interface for configuring the module via HTTPS

SNMPv1, v2c, and v3

facilitate centralized discovery, monitoring, and secure management of networking devices

Remote monitoring (RMON)

uses standard SNMP to monitor essential network functions; supports events, alarm, history, and statistics group plus a private alarm extension group

• Remote intelligent mirroring

mirrors ingress/egress ACL-selected traffic from a switch port or VLAN to a local or remote switch port anywhere on the network

 In-service software upgrade (ISSU) enables operators to perform upgrades in the shortest possible amount of time with minimal risk to network operations or traffic disruptions

Connectivity

- Auto-MDIX provides automatic adjustments for straight-through or crossover cables on all 10/100 and 10/100/1000 ports
- Packet storm protection protects against broadcast, multicast, or unicast storms with user-defined thresholds
- Ethernet operations, administration and maintenance (OAM) detects data link layer problems that occurred in the "last mile" using the IEEE 802.3ah OAM standard; monitors the status of the link between two devices
- Flow control

provides back pressure using standard IEEE 802.3x, reducing congestion in heavy traffic situations

• Fixed 10GbE ports

provides two fixed SFP+ ports for a 20 GbE connection to the network without the need for additional extension interface modules

• Optional 10GbE ports

deliver, through the use of optional modules, additional 10GbE connections, which are available for uplinks or high-bandwidth server connections; flexibly support copper, XFP, SFP+, or CX4 local connections

• Optional 8-port SFP module

adds up to eight additional wirespeed Gigabit Ethernet ports for unprecedented Gigabit density in a single 1U enclosure

- Jumbo packet support supports up to 12288-byte frame size to improve the performance of large data transfers
- High-bandwidth CX4 local stacking achieves 12 Gbps per connection when using local CX4 stacking, allowing for up to 96 Gbps total stacking bandwidth (full duplex) in a resilient stacking configuration



Overview

• IEEE 802.3at Power over Ethernet (PoE+)

provides up to 30 W per port that allows support of the latest PoE+-capable devices such as IP phones, wireless access points, and security cameras, as well as any IEEE 802.3af-compliant end device; eliminates the cost of additional electrical cabling and circuits that would otherwise be necessary in IP phone and WLAN deployments

Performance

• Hardware-based wirespeed access control lists (ACLs)

help provide high levels of security and ease of administration without impacting network performance with a feature-rich TCAM-based ACL implementation

• Nonblocking architecture delivers up to 224 Gb/s of wire-speed switching with a nonblocking switching fabric and up to 167 million pps throughput

Resiliency and high availability

- Separate data and control paths separates control from services and keeps service processing isolated; increases security and performance
- Device Link Detection Protocol (DLDP) monitors link connectivity and shuts down ports at both ends if unidirectional traffic is detected, preventing loops in STP-based networks
- Intelligent Resilient Framework (IRF)

creates virtual resilient switching fabrics, where two or more switches perform as a single L2 switch and L3 router; switches do not have to be co-located and can be part of a disaster-recovery system; servers or switches can be attached using standard LACP for automatic load balancing and high availability; can eliminate the need for complex protocols like Spanning Tree Protocol, Equal-Cost Multipath (ECMP), or VRRP, thereby simplifying network operation

• Rapid Ring Protection Protocol (RRPP) connects multiple switches in a high-performance ring using standard Ethernet technology; traffic can be rerouted around the ring in less than 50 ms, reducing the impact on traffic and applications

• Smart link

allows 50 ms failover between links

Virtual Router Redundancy Protocol (VRRP)

allows groups of two routers to dynamically back each other up to create highly available routed environments

Manageability

• Dual flash images

provides independent primary and secondary operating system files for backup while upgrading

- Multiple configuration files allow multiple configuration files to be stored to a flash image
- IEEE 802.1AB Link Layer Discovery Protocol (LLDP)

facilitates easy mapping using network management applications with LLDP automated device discovery protocol

• Troubleshooting

allows ingress and egress port monitoring enabling network problem solving; virtual cable tests provide visibility into cable problems

• IPv6 management

future-proofs networking, as the switch is capable of being managed whether the attached network is running IPv4 or IPv6; supports pingv6, tracertv6, Telnetv6, TFTPv6, DNSv6, and ARPv6

Layer 2 switching

• GARP VLAN Registration Protocol



Overview

allows automatic learning and dynamic assignment of VLANs

- IP multicast snooping and data-driven IGMP automatically prevents flooding of IP multicast traffic
- Internet Group Management Protocol (IGMP) and Multicast Listener Discovery (MLD) protocol snooping controls and manages the flooding of multicast packets in a Layer 2 network
- 32K MAC addresses provide access to many Layer 2 devices
- IEEE 802.1ad QinQ and selective QinQ increase the scalability of an Ethernet network by providing a hierarchical structure; connect multiple LANs on a high-speed campus or metro network
- **10GbE port aggregation** allows grouping of ports to increase overall data throughput to a remote device
- Spanning Tree/MSTP, RSTP, and STP root guard prevent network loops
- 32 MSTP instances allow multiple configurations of STP per VLAN group

Layer 3 services

• Loopback interface address

defines an address in Routing Information Protocol (RIP) and Open Standard Path First (OSPF), improving diagnostic capability

- Address Resolution Protocol (ARP)
 determines the MAC address of another IP host in the same subnet; supports static ARPs; gratuitous ARP allows detection of
 duplicate IP addresses; proxy ARP allows normal ARP operation between subnets or when subnets are separated by a Layer 2
 network
- Dynamic Host Configuration Protocol (DHCP) simplifies the management of large IP networks and supports client and server; DHCP Relay enables DHCP operation across subnets
- User Datagram Protocol (UDP) helper function

allows UDP broadcasts to be directed across router interfaces to specific IP unicast or subnet broadcast addresses and prevents server spoofing for UDP services such as DHCP

Layer 3 routing

- IPv4 routing protocols support static routes, RIP, OSPF, ISIS, and BGP
- IPv6 routing protocols
 provide routing of IPv6 at wire speed; support static routes, RIPng, OSPFv3, IS-ISv6, and BGP4+ for IPv6
- PIM-SSM, PIM-DM, and PIM-SM (for IPv4 and IPv6) support IP Multicast address management and inhibition of DoS attacks
- MPLS support
 provides extended support of MPLS, including MPLS VPNs and MPLS Traffic Engineering (MPLS TE)
- Virtual Private LAN Service (VPLS) establishes point-to-multipoint Layer 2 VPNs across a provider network
- **Bidirectional Forwarding Detection (BFD)** enables link connectivity monitoring and reduces network convergence time for RIP, OSPF, BGP, IS-IS, VRRP, MPLS, and IRF
- Policy-based routing makes routing decisions based on policies set by the network administrator
- Equal-Cost Multipath (ECMP) enables multiple equal-cost links in a routing environment to increase link redundancy and scale bandwidth



Overview

• IPv6 tunneling

allows a smooth transition from IPv4 to IPv6 by encapsulating IPv6 traffic over an existing IPv4 infrastructure

Security

• Access control lists (ACLs)

provide IP Layer 2 to Layer 4 traffic filtering; support global ACL, VLAN ACL, port ACL, and IPv6 ACL; up to 6144 ingress ACLs and 1024 egress ACLs are supported

• IEEE 802.1X

defines an industry-standard method of user authentication using an IEEE 802.1X supplicant on the client in conjunction with a RADIUS server

• MAC-based authentication

authenticates the client with the RADIUS server based on the client's MAC address

• Identity-driven security and access control

O Per-user ACLs

permit or deny user access to specific network resources based on user identity and time of day, allowing multiple types of users on the same network to access specific network services without risking network security or providing unauthorized access to sensitive data

• Automatic VLAN assignment

assigns users automatically to the appropriate VLAN based on their identities

• Port security

allows access only to specified MAC addresses, which can be learned or specified by the administrator

Secure FTP

allows secure file transfer to and from the switch; protects against unwanted file downloads or unauthorized copying of a switch configuration file

• STP BPDU port protection

blocks Bridge Protocol Data Units (BPDUs) on ports that do not require BPDUs, preventing forged BPDU attacks

• DHCP protection

blocks DHCP packets from unauthorized DHCP servers, preventing denial-of-service attacks

• DHCP snooping

helps ensure that DHCP clients receive IP addresses from authorized DHCP servers and maintain a list of DHCP entries for trusted ports; prevents reception of fake IP addresses and reduces ARP attacks, improving security

• DHCPv6 snooping

ensures that DHCPv6 clients obtain IPv6 addresses from authorized DHCPv6 servers and record IP-to-MAC mappings of DHCPv6 clients

• Dynamic ARP protection

blocks ARP broadcasts from unauthorized hosts, preventing eavesdropping or theft of network data

• STP root guard

protects the root bridge from malicious attacks or configuration mistakes

• Guest VLAN

provides a browser-based environment to authenticated clients that is similar to IEEE 802.1X

• Port isolation

secures and adds privacy, and prevents malicious attackers from obtaining user information

- IP source guard
 - helps prevent IP spoofing attacks
- IPv6 source guard

help prevent IPv6 spoofing attacks using ND Snooping as well as DHCPv6 Snooping

ND Snooping

allows only packets with a legally obtained IPv6 address to pass

• Endpoint Admission Defense (EAD)



Overview

provides security policies to users accessing a network

• RADIUS/HWTACACS

eases switch management security administration by using a password authentication server

- Secure management access delivers secure encryption of all access methods (CLI, GUI, or MIB) through SSHv2 and SNMPv3
- Unicast Reverse Path Forwarding (URPF) allows normal packets to be forwarded correctly, but discards the attaching packet due to lack of reverse path route or incorrect inbound interface; prevents source spoofing and distributed attacks; supports distributed UFPF

Convergence

• LLDP-MED (Media Endpoint Discovery)

defines a standard extension of LLDP that stores values for parameters such as QoS and VLAN to automatically configure network devices such as IP phones

- Internet Group Management Protocol (IGMP) utilizes Any-Source Multicast (ASM) or Source-Specific Multicast (SSM) to manage IPv4 multicast networks; supports IGMPv1, v2, and v3
- Multicast Source Discovery Protocol (MSDP) allows multiple PIM-SM domains to interoperate; is used for inter-domain multicast applications
- Multicast Border Gateway Protocol (MBGP) allows multicast traffic to be forwarded across BGP networks and kept separate from unicast traffic

Multicast VLAN

allows multiple VLANs to receive the same IPv4 or IPv6 multicast traffic, lessening network bandwidth demand by reducing or eliminating multiple streams to each VLAN

• LLDP-CDP compatibility

receives and recognizes CDP packets from Cisco's IP phones for seamless interoperation

Additional information

Green initiative support

provides support for RoHS and WEEE regulations

• Green IT and power

improves energy efficiency through the use of the latest advances in silicon development; shuts off unused ports and utilizes variable-speed fans, reducing energy costs

Warranty and support

• Lifetime Warranty 2.0

advance hardware replacement for as long as you own the product with next-business-day delivery (available in most countries)†

• Electronic and telephone support (for Lifetime Warranty 2.0) limited 24x7 telephone support is available from HP for the first 3 years; limited electronic and business hours telephone support is available from HP for the entire warranty period; to reach our support centers, refer to www.hp.com/networking/contact-support; for details on the duration of support provided with your product purchase, refer to www.hp.com/networking/warrantysummary

• Software releases

to find software for your product, refer to www.hp.com/networking/support; for details on the software releases available with your product purchase, refer to www.hp.com/networking/warrantysummary

†HP warranty includes repair or replacement of hardware for as long as you own the product, with next business day advance replacement (available in most countries). The disk drive included with HP AllianceOne Advanced Services and Services zl Modules, HP Threat Management Services zl Module, HP AllianceOne Extended zl Module with Riverbed Steelhead, HP MSM765 zl Mobility Controller



Overview

and HP Survivable Branch Communication zl Module powered by Microsoft[®] Lync has a five-year hardware warranty. For details, refer to the Software license and hardware warranty statements at www.hp.com/networking/warranty.



Configuration

Build To Order:

BTO is a standalone unit with no integration. BTO products ship standalone are not part of a CTO or Rack-Shippable solution.

Switch Chassis

HP 5500-24G-4SFP HI Switch with 2 interface Slots 24 RJ-45 autosensing 10/100/1000 ports 4 fixed Gigabit Ethernet SFP ports(min=0 \ max=4 SFP Transceivers) 2 SFP+ ports(min=0 \ max=2 SFP+ Transceivers) 2 port expansion module slots Must select min 1 power supply 111 Usight	JG311A
 1U - Height HP 5500-24G-SFP HI Switch w/2 Intf Slt 4 RJ-45 autosensing 10/100/1000 ports 24 SFP fixed Gigabit Ethernet SFP ports (min=0 \ max=24 SFP Transceivers) 2 fixed SFP+ ports (min=0 \ max=2 SFP+ Transceivers) 2 open module slots, or a combination Must select min 1 power supply 1U - Height 	JG543A See Configuration Note:1, 2 ration Note:1, 2
 HP 5500-24G-PoE+-4SFP HI Switch w/2 Slt 24 RJ-45 autosensing 10/100/1000 PoE+ ports 4 SFP fixed Gigabit Ethernet SFP ports (min=0 \ max=4 SFP Transceivers) 2 SFP+ ports (min=0 \ max=2 SFP+ Transceivers) 2 port expansion module slots Must select min 1 power supply 1U - Height 	JG541A See Configuration Note:1, 2
 HP 5500-48G-4SFP HI Switch with 2 interface Slots 48 RJ-45 autosensing 10/100/1000 ports 4 fixed Gigabit Ethernet SFP ports(min=0 \ max=4 SFP Transceivers) 2 SFP+ ports(min=0 \ max=2 SFP+ Transceivers) 2 port expansion module slots Must select min 1 power supply 1U - Height 	JG312A See Configuration Note:1, 2
HP 5500-48G-PoE+-4SFP HI Switch w/2 Slt • 48 RJ-45 autosensing 10/100/1000 PoE+ ports • 4 SFP fixed Gigabit Ethernet SFP ports (min=0 \ max=4 SFP Transceivers) • 2 SFP+ ports (min=0 \ max=2 SFP+ Transceivers) • 2 port expansion module slots • Must select min 1 power supply • 1U - Height	JG542A See Configuration Note:1, 2

Configuration Rules:

Note 1 The following Transceivers install into this Switch: (SFP Ports)



Configuration

Note 2

	HP X125 1G SFP LC LH40 1310nm Transceiver	JD061A
	HP X120 1G SFP LC LH40 1550nm Transceiver	JD062A
	HP X120 1G SFP LC SX Transceiver	JD118B
	HP X120 1G SFP LC LX Transceiver	JD119B
	HP X120 1G SFP RJ45 T Transceiver	JD089B
	HP X120 1G SFP LC BX 10-U Transceiver	JD098B
	HP X120 1G SFP LC BX 10-D Transceiver	JD099B
	HP X115 100M SFP LC BX 10-U Transceiver	JD100A
	HP X115 100M SFP LC BX 10-D Transceiver	JD101A
	HP X110 100M SFP LC LH40 Transceiver	JD090A
	HP X110 100M SFP LC LH80 Transceiver	JD091A
	HP X115 100M SFP LC FX Transceiver	JD102B
	HP X110 100M SFP LC LX Transceiver	JD120B
!	The following Transceivers install into this Switch: (SFP Ports)	
	HP X130 10G SFP+ LC SR Transceiver	JD092B
	HP X130 10G SFP+ LC LRM Transceiver	JD093B
	HP X130 10G SFP+ LC LR Transceiver	JD094B
	HP X130 10G SFP+ LC ER 40km Transceiver	JG234A
	HP X240 10G SFP+ to SFP+ 0.65m Direct Attach Copper Cable	JD095C
	HP X240 10G SFP+ to SFP+ 1.2m Direct Attach Copper Cable	JD096C
	HP X240 10G SFP+ to SFP+ 3m Direct Attach Copper Cable	JD097C
	HP X240 10G SFP+ to SFP+ 5m Direct Attach Copper Cable	JG081C
	HP X240 10G SFP+ SFP+ 7m Direct Attach Copper Cable	JC784C
	HP X125 1G SFP LC LH40 1310nm Transceiver	JD061A
	HP X120 1G SFP LC LH40 1550nm Transceiver	JD062A
	HP X120 1G SFP LC SX Transceiver	JD118B
	HP X120 1G SFP LC LX Transceiver	JD119B
	HP X120 1G SFP RJ45 T Transceiver	JD089B
	HP X120 1G SFP LC BX 10-U Transceiver	JD098B
	HP X120 1G SFP LC BX 10-D Transceiver	JD099B

Box Level Integration CTO Models

CTO Solution Sku

 HP 55xx CTO Switch Solution SSP trigger sku 	JG506A
CTO Switch Chassis	
HP 5500-24G-4SFP HI Switch with 2 interface Slots	JG311A



Configuration

 4 fixed 2 SFP+ 2 port e 	5 autosensing 10/100/1000 ports Gigabit Ethernet SFP ports(min=0 \ max=4 SFP Transceivers) ports(min=0 \ max=2 SFP+ Transceivers) xpansion module slots lect min 1 power supply ight	See Configuration Note:1, 2, 10
 4 RJ-45 24 SFP 2 fixed 2 open 	SFP HI Switch w/2 Intf Slt autosensing 10/100/1000 ports fixed Gigabit Ethernet SFP ports (min=0 \ max=24 SFP Transceivers) SFP+ ports (min=0 \ max=2 SFP+ Transceivers) module slots, or a combination elect min 1 power supply ight	JG543A See Configuration Note:1, 2, 10
 24 RJ-4 4 SFP fi 2 SFP+ 2 port e 	PoE+-4SFP HI Switch w/2 Slt 5 autosensing 10/100/1000 PoE+ ports xed Gigabit Ethernet SFP ports (min=0 \ max=4 SFP Transceivers) ports (min=0 \ max=2 SFP+ Transceivers) expansion module slots elect min 1 power supply	JG541A See Configuration Note:1, 2, 10
HP 5500-48G • 48 RJ-4 • 4 fixed • 2 SFP+ • 2 port 6	4SFP HI Switch with 2 interface Slots 5 autosensing 10/100/1000 ports Gigabit Ethernet SFP ports(min=0 \ max=4 SFP Transceivers) ports(min=0 \ max=2 SFP+ Transceivers) expansion module slots lect min 1 power supply	JG312A See Configuration Note:1, 2, 10
 48 RJ-4 4 SFP fi 2 SFP+ 2 port 6 	PoE+-4SFP HI Switch w/2 Slt 5 autosensing 10/100/1000 PoE+ ports xed Gigabit Ethernet SFP ports (min=0 \ max=4 SFP Transceivers) ports (min=0 \ max=2 SFP+ Transceivers) expansion module slots elect min 1 power supply ight	JG542A See Configuration Note:1, 2, 10
Configuration	Rules:	
Note 1	The following Transceivers install into this Switch: (SFP Ports) (Use #0D1 quoted to switch if switch is CTO) - if applicable HP X125 1G SFP LC LH40 1310nm Transceiver HP X120 1G SFP LC LH40 1550nm Transceiver HP X120 1G SFP LC SX Transceiver HP X120 1G SFP LC LX Transceiver HP X120 1G SFP LC LX Transceiver HP X120 1G SFP RJ45 T Transceiver HP X120 1G SFP LC BX 10-U Transceiver	JD061A JD062A JD118B JD119B JD089B JD098B



Configuration

configurat		
	HP X120 1G SFP LC BX 10-D Transceiver	JD099B
	HP X115 100M SFP LC BX 10-U Transceiver	JD100A
	HP X115 100M SFP LC BX 10-D Transceiver	JD101A
	HP X110 100M SFP LC LH40 Transceiver	JD090A
	HP X110 100M SFP LC LH80 Transceiver	JD091A
	HP X115 100M SFP LC FX Transceiver	JD102B
	HP X110 100M SFP LC LX Transceiver	JD120B
Note 2	The following Transceivers install into this Switch: (SFP Ports) (Use #0D1 quoted to switch if switch is CTO) - if applicable	
	HP X130 10G SFP+ LC SR Transceiver	JD092B
	HP X130 10G SFP+ LC LRM Transceiver	JD093B
	HP X130 10G SFP+ LC LR Transceiver	JD094B
	HP X130 10G SFP+ LC ER 40km Transceiver	JG234A
	HP X240 10G SFP+ to SFP+ 0.65m Direct Attach Copper Cable	JD095C
	HP X240 10G SFP+ to SFP+ 1.2m Direct Attach Copper Cable	JD096C
	HP X240 10G SFP+ to SFP+ 3m Direct Attach Copper Cable	JD097C
	HP X240 10G SFP+ to SFP+ 5m Direct Attach Copper Cable	JG081C
	HP X240 10G SFP+ SFP+ 7m Direct Attach Copper Cable	JC784C
	HP X125 1G SFP LC LH40 1310nm Transceiver	JD061A
	HP X120 1G SFP LC LH40 1550nm Transceiver	JD062A
	HP X120 1G SFP LC SX Transceiver	JD118B
	HP X120 1G SFP LC LX Transceiver	JD119B
	HP X120 1G SFP RJ45 T Transceiver	JD089B
	HP X120 1G SFP LC BX 10-U Transceiver	JD098B
	HP X120 1G SFP LC BX 10-D Transceiver	JD099B

Note 10 If the Switch Chassis is to be Factory Integrated (CTO), Then the #0D1 is required on the Switch Chassis and integrated to the JG506A - HP 55xx CTO Switch Solution. (Min 1/Max 1 Switch per SSP)

Rack Level Integration CTO Models

Switch Chassis

HP 5500-24G-4SFP HI Switch with 2 interface Slots

- 24 RJ-45 autosensing 10/100/1000 ports
- 4 fixed Gigabit Ethernet SFP ports(min=0 \ max=4 SFP Transceivers)
- 2 SFP+ ports(min=0 \ max=2 SFP+ Transceivers)
- 2 port expansion module slots
- Must select min 1 power supply
- 1U Height

HP 5500-24G-SFP HI Switch w/2 Intf Slt

JG311A See Configuration Note:1, 2, 10

JG543A



Configuration

 24 SFF 2 fixed 2 oper 	5 autosensing 10/100/1000 ports P fixed Gigabit Ethernet SFP ports (min=0 \ max=24 SFP Transceivers) d SFP+ ports (min=0 \ max=2 SFP+ Transceivers) n module slots, or a combination select min 1 power supply eight	See Configuration Note:1, 2, 10
 24 RJ- 4 SFP 2 SFP+ 2 port 	G-PoE+-4SFP HI Switch w/2 Slt 45 autosensing 10/100/1000 PoE+ ports fixed Gigabit Ethernet SFP ports (min=0 \ max=4 SFP Transceivers) + ports (min=0 \ max=2 SFP+ Transceivers) expansion module slots select min 1 power supply eight	JG541A See Configuration Note:1, 2, 10
 48 RJ- 4 fixed 2 SFP+ 2 port 	5-4SFP HI Switch with 2 interface Slots 45 autosensing 10/100/1000 ports d Gigabit Ethernet SFP ports(min=0 \ max=4 SFP Transceivers) + ports(min=0 \ max=2 SFP+ Transceivers) expansion module slots select min 1 power supply eight	JG312A See Configuration Note:1, 2, 10
 48 RJ- 4 SFP - 2 SFP - 2 port 	G-PoE+-4SFP HI Switch w/2 Slt 45 autosensing 10/100/1000 PoE+ ports fixed Gigabit Ethernet SFP ports (min=0 \ max=4 SFP Transceivers) + ports (min=0 \ max=2 SFP+ Transceivers) expansion module slots select min 1 power supply eight	JG542A See Configuration Note:1, 2, 10
Configuratio	n Rules:	
Note 1	The following Transceivers install into this Switch: (SFP Ports) (Use #0D1 quoted to switch if switch is CTO) - if applicable	
	HP X125 1G SFP LC LH40 1310nm Transceiver HP X120 1G SFP LC LH40 1550nm Transceiver HP X120 1G SFP LC SX Transceiver HP X120 1G SFP LC LX Transceiver HP X120 1G SFP RJ45 T Transceiver HP X120 1G SFP LC BX 10-U Transceiver HP X120 1G SFP LC BX 10-D Transceiver HP X115 100M SFP LC BX 10-U Transceiver HP X115 100M SFP LC BX 10-D Transceiver HP X110 100M SFP LC LH40 Transceiver HP X110 100M SFP LC LH80 Transceiver	JD061A JD062A JD118B JD089B JD098B JD099B JD099B JD100A JD101A JD090A JD091A
	HP X115 100M SFP LC FX Transceiver	JD102B



Configurati	ion	
	HP X110 100M SFP LC LX Transceiver	JD120B
Note 2	The following Transceivers install into this Switch: (SFP+ Ports) (Use #0D1 or #B01 quoted to switch if switch is CTO) - if applicable	
	HP X130 10G SFP+ LC SR Transceiver	JD092B
	HP X130 10G SFP+ LC LRM Transceiver	JD093B
	HP X130 10G SFP+ LC LR Transceiver	JD094B
	HP X130 10G SFP+ LC ER 40km Transceiver	JG234A
	HP X240 10G SFP+ to SFP+ 0.65m Direct Attach Copper Cable	JD095C
	HP X240 10G SFP+ to SFP+ 1.2m Direct Attach Copper Cable	JD096C
	HP X240 10G SFP+ to SFP+ 3m Direct Attach Copper Cable	JD097C
	HP X240 10G SFP+ to SFP+ 5m Direct Attach Copper Cable	JG081C
	HP X240 10G SFP+ SFP+ 7m Direct Attach Copper Cable	JC784C
	HP X125 1G SFP LC LH40 1310nm Transceiver	JD061A
	HP X120 1G SFP LC LH40 1550nm Transceiver	JD062A
	HP X120 1G SFP LC SX Transceiver	JD118B
	HP X120 1G SFP LC LX Transceiver	JD119B
	HP X120 1G SFP RJ45 T Transceiver	JD089B
	HP X120 1G SFP LC BX 10-U Transceiver	JD098B
	HP X120 1G SFP LC BX 10-D Transceiver	JD099B
Note 10	If HP CTO Switch Chassis is selected for Rack Level Integration, Then the Switch needs to integra the Rack.	ate (with #0D1) to

Remarks: No Rail Kit required

Enter the following menu selections as integrated to the CTO Model X above if order is factory built.

Internal Power Supplies

System (std 0 // max 2) User Selection (min 1 // max 2) per switch enclosure

HP 5500 150WDC Power Supply	JD366A See Configuration Note:1
 HP 5500 150WAC Power Supply includes 1 x c13, 150w 	JD362A See Configuration Note:1, 2
 PDU Cable NA/MEX/TW/JP C15 PDU Jumper Cord (NA/MEX/TW/JP) 	JD362A#B2B
 PDU Cable ROW C15 PDU Jumper Cord (ROW) 	JD362A#B2C



Configuration

HP X362 720W A includes 1	C PoE Power Supply x c13, 720w	JG544A See Configuration Note:2, 3, 4
PDU Cable NA/ME • C15 PDU Ju	EX/TW/JP Jmper Cord (NA/MEX/TW/JP)	JG544A#B2B
PDU Cable ROW • C15 PDU Ju	umper Cord (ROW)	JG544A#B2C
-	to Wall Power Cord 20P Cord (NA/MEX/JP/TW)	JG544A#B2E
HP X362 1110W / • includes 1	AC PoE Power Supply x c13, 1100w	JG545A See Configuration Note:2, 3, 4
PDU Cable NA/ME • C15 PDU Ju	EX/TW/JP Jumper Cord (NA/MEX/TW/JP)	JG545A#B2B
PDU Cable ROW • C15 PDU Ju	umper Cord (ROW)	JG545A#B2C
-	to Wall Power Cord 20P Cord (NA/MEX/JP/TW)	JG545A#B2E
Configuration Ru	les:	
Note 1	This power supply only supported on JG311x, JG312x, JG543x and JG681A Only.	
Note 2	Localization (Wall Power Cord) required on orders without #B2B, #B2C (PDU Power Cord) . (See REMARK: When Switches/Routers are Factory Racked, Then #B2B, or #B2C should be the Defau option on the Switches/Routers.	
Note 3	If #B2E is selected Then replace Localized option with #B2E for power supply and with #B2E for switch . (Offered only in AMS, Taiwan, and Japan)	
Note 4	This power supply only supported on JG541x, JG542x, JG679A and JG680A Only.	
Remarks:	Drop down under power supply should offer the following options and results: Switch/Router/Power Supply to PDU Power Cord - #B2B in North America, Mexico, Taiwan, and Japan or #B2C ROW. (Watson Default B2B or B2C for Rack Level CTO) Switch/Router/Power Supply to Wall Power Cord - Localized Option (Watson Default for BTO an Box Level CTO) High Volt Switch/Router/Power Supply to Wall Power Cord - #B2E Option. (Offered only in North America, Mexico, Taiwan, and Japan)	



HP 5500 HI Switch Series

QuickSpecs

Configuration

NOTE* DC Power Supply does not require Localization (CLIC Rule to not require looking for Localization) NOTE* Mixing of power supplies is supported

Modules

System (std 0 // max 2) User Selection (min 0 // max 2)	

	10GbE XFP Module nax=2 XFP Transceivers	JD359B See Configuration Note:2, 6
	10GbE Local Connect Mod nax=2 CX4 Cables	JD360B See Configuration Note:4, 6
-	10GbE XFP Module nax=2 SFP+ Transceivers	JD361B See Configuration Note:1, 6
	2-port 10GbE SFP+ Module nax=2 SFP+ Transceivers	JD368B See Configuration Note:1
	P-port GbE SFP Module nax=2 SFP Transceivers	JD367A See Configuration Note:3, 6
HP 5500 8-port No Transceivers		JG313A See Configuration Note:5, 6
HP 5500 8-port • min=0 \ m	SFP Module nax=8 SFP Transceivers	JG314A See Configuration Note:3, 5, 6
HP 5500/5120 2 • No Transo	2p 10GBASE-T Module ceivers	JG535A See Configuration Note:6
Configuration R	ules:	
Note 1	The following Transceivers install into this Module: HP X130 10G SFP+ LC SR Transceiver HP X130 10G SFP+ LC LRM Transceiver	JD092B JD093B



Configuration

	HP X130 10G SFP+ LC LR Transceiver	JD094B
	HP X130 10G SFP+ LC ER 40km Transceiver	JG234A
	HP X240 10G SFP+ to SFP+ 0.65m Direct Attach Copper Cable	JD095C
	HP X240 10G SFP+ to SFP+ 1.2m Direct Attach Copper Cable	JD096C
	HP X240 10G SFP+ to SFP+ 3m Direct Attach Copper Cable	JD097C
	HP X240 10G SFP+ to SFP+ 5m Direct Attach Copper Cable	JG081C
	HP X240 10G SFP+ SFP+ 7m Direct Attach Copper Cable	JC784C
	HP X120 1G SFP LC SX Transceiver	JD118B
	HP X120 1G SFP LC LX Transceiver	JD119B
	HP X120 1G SFP RJ45 T Transceiver	JD089B
	HP X120 1G SFP LC BX 10-U Transceiver	JD098B
	HP X120 1G SFP LC BX 10-D Transceiver	JD099B
	HP X125 1G SFP LC LH40 1310nm Transceiver	JD061A
	HP X120 1G SFP LC LH40 1550nm Transceiver	JD062A
	HP X125 1G SFP LC LH70 Transceiver	JD063B
Note 2	The following Transceivers install into this Module:	
	HP X135 10G XFP LC ER Transceiver	JD121A
	HP X130 10G XFP LC LR Single Mode 10km 1310nm Transceiver	JD108B
	HP X130 10G XFP LC SR Transceiver	JD117B
Note 3	The following Transceivers install into this Module:	
	HP X120 1G SFP LC SX Transceiver	JD118B
	HP X120 1G SFP LC LX Transceiver	JD119B
	HP X120 1G SFP RJ45 T Transceiver	JD089B
	HP X120 1G SFP LC BX 10-U Transceiver	JD098B
	HP X120 1G SFP LC BX 10-D Transceiver	JD099B
	HP X125 1G SFP LC LH40 1310nm Transceiver	JD061A
	HP X120 1G SFP LC LH40 1550nm Transceiver	JD062A
	HP X125 1G SFP LC LH70 Transceiver	JD063B
	HP X115 100M SFP LC BX 10-U Transceiver	JD100A
	HP X115 100M SFP LC BX 10-D Transceiver	JD101A
	HP X110 100M SFP LC LH40 Transceiver	JD090A
	HP X110 100M SFP LC LH80 Transceiver	JD091A
	HP X115 100M SFP LC FX Transceiver	JD102B
	HP X110 100M SFP LC LX Transceiver	JD120B
Note 4	The following Cables install into this Module: (Use #B01 if switch is CTO)	
	HP X230 Local Connect 50cm CX4 Cable	JD363B
	HP X230 Local Connect 100cm CX4 Cable	JD364B
	HP X230 CX4 to CX4 3m Cable	JD365A
Note 5	If this module is installed in the JG311A, JG543A, or JG541A, or JG680A Then the max	= 1. Installs

in Slot 1.



Configuration

Note 6 This Module should be ordered as #0D1 if the Switch is Box Level CTO, and #B01 when Factory Racked (Rack Level Integration CTO).

Transceivers

SFP Transceivers

HP X120 1G SFP LC SX Transceiver	JD118B
HP X120 1G SFP LC LX Transceiver	JD119B
HP X125 1G SFP LC LH70 Transceiver	JD063B
HP X120 1G SFP LC LH40 1550nm XCVR	JD062A
HP X125 1G SFP LC LH40 1310nm XCVR	JD061A
HP X120 1G SFP RJ45 T Transceiver	JD089B
HP X120 1G SFP LC BX 10-U Transceiver	JD098B
HP X120 1G SFP LC BX 10-D Transceiver	JD099B
HP X110 100M SFP LC BX 10-U Transceiver	JD100A
HP X115 100M SFP LC FX Transceiver	JD102B
HP X110 100M SFP LC LX Transceiver	JD120B
HP X110 100M SFP LC BX 10-D Transceiver	JD101A
HP X110 100M SFP LC LH40 Transceiver	JD090A
HP X110 100M SFP LC LH80 Transceiver	JD091A
SFP+ Transceivers	
HP X130 10G SFP+ LC ER 40km Transceiver	JG234A
HP X130 SFP+ LC SR Transceiver	JD092B
HP X130 SFP+ LC LRM Transceiver	JD093B
HP X130 SFP+ LC LR Transceiver	JD094B



Configuration

HP X240 10G SFP+ SFP+ 0.65m DAC Cable	JD095C
HP X240 10G SFP+ SFP+ 1.2m DAC Cable	JD096C
HP X240 10G SFP+ SFP+ 3m DAC Cable	JD097C
HP X240 10G SFP+ SFP+ 5m DAC Cable	JG081C
HP X240 10G SFP+ 7m DAC Cable	JC784C
XFP Transceivers	
HP X130 10G XFP LC LR 1310nm Transceiver	JD108B
HP X130 LC SR XFP Transceiver	JD117B
HP X135 10G XFP LC ER Transceiver	JD121A
Cables	
Local Connect Cables	
HP X230 Local Connect 50cm CX4 Cable	JD363B
HP X230 Local Connect 100 cm CX4 Cable	JD364B
HP X230 CX4 to CX4 3m Cable	JD365A
Multi-Mode Cables	
HP .5m Multi-mode OM3 LC/LC FC Cable	AJ833A
HP 1m Multi-mode OM3 LC/LC FC Cable	AJ834A
HP 2 m Multimode OM3 LC/LC FC Cable	
	AJ835A
HP 5 m Multimode OM3 LC/LC FC Cable	AJ835A AJ836A
HP 5 m Multimode OM3 LC/LC FC Cable HP 15 m Multimode OM3 LC/LC FC Cable	
	AJ836A



Configuration	
HP Premier Flex LC/LC OM4 2f 1m Cbl	QK732A
HP Premier Flex LC/LC OM4 2f 2m Cbl	QK733A
HP Premier Flex LC/LC OM4 2f 5m Cbl	QK734A
HP Premier Flex LC/LC OM4 2f 15m Cbl	QK735A
HP Premier Flex LC/LC OM4 2f 30m Cbl	QK736A
HP Premier Flex LC/LC OM4 2f 50m Cbl	QK737A



Technical Specifications

HP 5500-24G-4SFP HI Switch with 2 interface Slots (JG311A)

Ports	-	00/1000 ports (IEEE 802.3 Type 10BASE-T, IEEE 802.3u Type 100BASE-TX, IEEE); Media Type: Auto-MDIX; Duplex: 10BASE-T/100BASE-TX: half or full;			
	4 fixed Gigabit Ethernet SFP ports				
	2 SFP+ 10GbE ports				
	2 port expansion module slots				
	1 RJ-45 serial console port				
	RJ-45 out-of-band manage	ement port			
	Supports a maximum of 38	autosensing 100/1000 ports, with optional module			
Power supplies	2 power supply slots 1 minimum power supply re	equired (ordered separately)			
Physical characteristics	Dimensions	17.32(w) x 14.17(d) x 1.72(h) in (44.00 x 36.00 x 4.37 cm) (1U height)			
	Weight	16.53 lb (7.5 kg), Fully loaded			
Memory and processor	1 GB SDRAM, 512 MB flash;	packet buffer size: 3 MB			
Mounting	Mounts in an EIA-standard	19 in. telco rack or equipment cabinet (hardware included)			
Performance	1000 Mb Latency	< 5 µs			
	10 Gbps Latency	< 3 µs			
	Throughput	130.9 million pps			
	Routing/Switching capacity	176 Gbps			
	Routing table size	12000 entries (IPv4), 6000 entries (IPv6)			
	MAC address table size	32000 entries			
Environment	Operating temperature	32°F to 122°F (0°C to 50°C)			
	Operating relative humidity	5% to 95%, noncondensing			
	Nonoperating/Storage temperature	-40°F to 158°F (-40°C to 70°C)			
	Nonoperating/Storage relative humidity	5% to 95%, noncondensing			
	Acoustic	Low-speed fan: 47.9 dB, High-speed fan: 51.1 dB; ISO 7779			
Electrical characteristics	Frequency	50/60 Hz			
	Maximum heat	481 BTU/hr (507.46 kJ/hr)			
	dissipation				
	Maximum power rating	141 W			
	Notes	Maximum power rating and maximum heat dissipation are the worst-case theoretical maximum numbers provided for planning the infrastructure with fully loaded PoE (if equipped), 100% traffic, all ports plugged in, and all modules populated.			



Technical Specifications

 3-year, 24x7 software phone support, software updates + Next Business Day Hardware Exchange (HS660E) 3-year, 24x7 software phone support, software updates + 4 hour Hardware Exchange (HS661E) 4-year, 24x7 software phone support, software updates + Next Business Day Hardware Exchange (HS662E) 4-year, 24x7 software phone support, software updates + 4 hour Hardware Exchange (HS663E) 5-year, 24x7 software phone support, software updates + Next Business Day Hardware Exchange (HS662E) 5-year, 24x7 software phone support, software updates + Next Business Day Hardware Exchange (HS663E) 5-year, 24x7 software phone support, software updates + Next Business Day Hardware Exchange (HS664E) 5-year, 24x7 software phone support, software updates + 4 hour Hardware Exchange (HS665E) Refer to the HP website at: www.hp.com/networking/services for details on the service-level
 3-year, 24x7 software phone support, software updates + Next Business Day Hardware Exchange (HS660E) 3-year, 24x7 software phone support, software updates + 4 hour Hardware Exchange (HS661E) 4-year, 24x7 software phone support, software updates + Next Business Day Hardware Exchange (HS662E) 4-year, 24x7 software phone support, software updates + 4 hour Hardware Exchange (HS662E) 5-year, 24x7 software phone support, software updates + Next Business Day Hardware Exchange (HS662E) 5-year, 24x7 software phone support, software updates + Next Business Day Hardware Exchange (HS664E)
 3-year, 24x7 software phone support, software updates + Next Business Day Hardware Exchange (HS660E) 3-year, 24x7 software phone support, software updates + 4 hour Hardware Exchange (HS661E) 4-year, 24x7 software phone support, software updates + Next Business Day Hardware Exchange (HS662E) 4-year, 24x7 software phone support, software updates + 4 hour Hardware Exchange (HS663E)
3-year, 24x7 software phone support, software updates + Next Business Day Hardware Exchange (HS660E) 3-year, 24x7 software phone support, software updates + 4 hour Hardware Exchange (HS661E) 4-year, 24x7 software phone support, software updates + Next Business Day Hardware Exchange (HS662E)
3-year, 24x7 software phone support, software updates + Next Business Day Hardware Exchange (HS660E) 3-year, 24x7 software phone support, software updates + 4 hour Hardware Exchange (HS661E)
3-year, 24x7 software phone support, software updates + Next Business Day Hardware Exchange (HS660E)
3-year, 24x7 software phone support, software updates + Next Business Day Hardware Exchange
1-year, 24x7 software phone support, software updates + 4 hour hardware exchange (HS659E)
(HS658E)
1-year, 24x7 software phone support, software updates (113772)
1-year, 24x7 software phone support, software updates (HR577E)
5 Yr 6 hr Call-to-Repair Onsite (UW968E) 1-year, 6 hour Call-To-Repair Onsite for hardware (HR578E)
4 Yr 6 hr Call-to-Repair Onsite (UW967E)
3 Yr 6 hr Call-to-Repair Onsite (UW966E)
5-year, 24x7 SW phone support, software updates (UV881E)
5-year, 4-hour onsite, 24x7 coverage for hardware, 24x7 software phone (UV878E)
5-year, 4-hour onsite, 24x7 coverage for hardware (UV875E)
5-year, 4-hour onsite, 13x5 coverage for hardware (UV872E)
4-year, 24x7 SW phone support, software updates (UV880E)
4-year, 4-hour onsite, 24x7 coverage for hardware, 24x7 software phone (UV877E)
4-year, 4-hour onsite, 24x7 coverage for hardware (UV874E)
4-year, 4-hour onsite, 13x5 coverage for hardware (UV871E)
Installation with minimum configuration, system-based pricing (UW451E)
1-year, post-warranty, 4-hour onsite, 24x7 coverage for hardware, 24x7 software phone support (HR576E)
1-year, post-warranty, 4-hour onsite, 24x7 coverage for hardware (HR575E)
1-year, post-warranty, 4-hour onsite, 13x5 coverage for hardware (HR574E)
3-year, 24x7 SW phone support, software updates (UV879E)
3-year, 4-hour onsite, 24x7 coverage for hardware, 24x7 SW phone support and SW updates (UV876E)
3-year, 4-hour onsite, 24x7 coverage for hardware (UV873E)
3-year, 4-hour onsite, 13x5 coverage for hardware (UV870E)
8-port Gig-T and SFP modules (JG313A and JG314A) are supported only in slot 1 of this switch.
61000-3-2; EN 61000-3-3; GB9254; VCCI-3 CLASS A; VCCI-4 CLASS A; ETSI EN 300 386; FCC Part 15 (CF 47) CLASS A; YD/T993
60950-1; GB 4943 EN 55022 Class A; CISPR 22 Class A; EN 55024; ICES-003 Class A; CISPR 24; AS/NZS CISPR 22 Class A; E
60950-1; EN 60950-1; CAN/CSA-C22.2 No. 60950-1; FDA 21 CFR Subchapter J; ROHS Compliance; AS/N

HP 5500-48G-4SFP HI Switch with 2 interface Slots (JG312A)

Ports

48 RJ-45 autosensing 10/100/1000 ports (IEEE 802.3 Type 10BASE-T, IEEE 802.3u Type 100BASE-TX, IEEE 802.3ab Type 1000BASE-T); Media Type: Auto-MDIX; Duplex: 10BASE-T/100BASE-TX: half or full;



Technical Specifications

	1000BASE-T: full only			
	4 fixed Gigabit Ethernet SFP ports			
	2 SFP+ 10GbE ports			
	2 port expansion module s	slots		
	1 RJ-45 serial console por	t		
	1 RJ-45 out-of-band mana	agement port		
	Supports a maximum of 7	0 autosensing 100/1000 ports, with optional module		
Power supplies	2 power supply slots 1 minimum power supply i	required (ordered separately)		
Physical characteristics	Dimensions	17.32(w) x 16.54(d) x 1.72(h) in (44.0 x 42.0 x 4.37 cm) (1U height)		
	Weight	18.74 lb (8.5 kg)		
Memory and processor	1 GB SDRAM, 512 MB flash	i; packet buffer size: 6 MB		
Mounting	Mounts in an EIA-standard	l 19 in. telco rack or equipment cabinet (hardware included)		
Performance	1000 Mb Latency	< 5 µs		
	10 Gbps Latency	< 3 µs		
	Throughput	166.6 million pps		
	Routing/Switching capacity	224 Gbps		
	Routing table size	12000 entries (IPv4), 6000 entries (IPv6)		
	MAC address table size	32000 entries		
Environment	Operating temperature	32°F to 122°F (0°C to 50°C)		
	Operating relative humidity	5% to 95%, noncondensing		
	Nonoperating/Storage temperature	-40°F to 158°F (-40°C to 70°C)		
	Nonoperating/Storage relative humidity	5% to 95%, noncondensing		
	Acoustic	Low-speed fan: 48.6 dB, High-speed fan: 57.6 dB; ISO 7779		
Electrical characteristics	Frequency	50/60 Hz		
	Maximum heat dissipation	651 BTU/hr (686.81 kJ/hr)		
	Maximum power rating	191 W		
	Notes	Maximum power rating and maximum heat dissipation are the worst-case theoretical maximum numbers provided for planning the infrastructure with fully loaded PoE (if equipped), 100% traffic, all ports plugged in, and all modules populated.		
Safety		Safety of Laser Products-Part 1; EN 60825-2 Safety of Laser Products-Part 2; IEC N/CSA-C22.2 No. 60950-1; FDA 21 CFR Subchapter J; ROHS Compliance; AS/NZS		
Services	3-year, 4-hour onsite, 13x 3-year, 4-hour onsite, 24x 3-year, 4-hour onsite, 24x	5 coverage for hardware (HQ080E) 7 coverage for hardware (HQ081E) 7 coverage for hardware, 24x7 SW phone support and SW updates (HQ084E) 1 pport, software updates (HQ083E)		



Technical Specifications

1-year, post-warranty, 4-hour onsite, 24x7 coverage for hardware (HR580E) 1-year, post-warranty, 4-hour onsite, 24x7 coverage for hardware, 24x7 software phone support (HR581E) Installation with minimum configuration, system-based pricing (UW451E) 4-year, 4-hour onsite, 13x5 coverage for hardware (HQ085E) 4-year, 4-hour onsite, 24x7 coverage for hardware (HQ086E) 4-year, 4-hour onsite, 24x7 coverage for hardware, 24x7 software phone (HQ093E) 4-year, 24x7 SW phone support, software updates (HQ091E) 5-year, 4-hour onsite, 13x5 coverage for hardware (HQ088E) 5-year, 4-hour onsite, 24x7 coverage for hardware (HQ089E) 5-year, 4-hour onsite, 24x7 coverage for hardware, 24x7 software phone (HQ094E) 5-year, 24x7 SW phone support, software updates (HQ092E) 3 Yr 6 hr Call-to-Repair Onsite (HQ082E) 4 Yr 6 hr Call-to-Repair Onsite (HQ087E) 5 Yr 6 hr Call-to-Repair Onsite (HQ090E) 1-year, 4-hour onsite, 13x5 coverage for hardware (HR579E) 1-year, 6 hour Call-To-Repair Onsite for hardware (HR583E) 1-year, 24x7 software phone support, software updates (HR582E) 1-year, 24x7 software phone support, software updates + Next Business Day Hardware Exchange (HS674E) 1-year, 24x7 software phone support, software updates + 4 hour hardware exchange (HS675E) 3-year, 24x7 software phone support, software updates + Next Business Day Hardware Exchange (HS676E) 3-year, 24x7 software phone support, software updates + 4 hour Hardware Exchange (HS677E) 4-year, 24x7 software phone support, software updates + Next Business Day Hardware Exchange (HS678E) 4-year, 24x7 software phone support, software updates + 4 hour Hardware Exchange (HS679E) 5-year, 24x7 software phone support, software updates + Next Business Day Hardware Exchange (HS680E) 5-year, 24x7 software phone support, software updates + 4 hour Hardware Exchange (HS681E) Refer to the HP website at: www.hp.com/networking/services for details on the service-level descriptions and product numbers. For details about services and response times in your area, please

HP 5500-24G-PoE+-4SFP HI Switch with 2 Interface Slots (JG541A)

contact your local HP sales office.

Ports	RJ-45 autosensing 10/100/1000 PoE+ ports (IEEE 802.3 Type 10BASE-T, IEEE 802.3u Type 100BASE-TX, IEEE 802.3ab Type 1000BASE-T, IEEE 802.3at PoE+); Media Type: Auto-MDIX; Duplex: 10BASE- T/100BASE-TX: half or full; 1000BASE-T: full only				
	4 fixed Gigabit Ethernet SFP ports				
	2 SFP+ 10GbE ports				
	2 port expansion module slots				
	1 RJ-45 serial console port				
	1 RJ-45 out-of-band management port				
	Supports a maximum of 38 autosensing 100/1000 ports, with optional module				
Power supplies	2 power supply slots 1 minimum power supply required (ordered separately)				



reenneur opeenneur					
Physical characteristics	Dimensions	17.32(w) x 18.11(d) x 1.72(h) in (43.99 x 46 x 4.37 cm) (1U height)			
	Weight	22.05 lb (10 kg), Fully loaded			
Memory and processor	1 GB SDRAM, 512 MB flash; packet buffer size: 3 MB				
Mounting	Mounts in an EIA-standard 19-inch telco rack or equipment cabinet (hardware included)				
Performance	1000 Mb Latency	< 5 µs			
	10 Gbps Latency	< 3 µs			
	Throughput	up to 130.9 million pps			
	Routing/Switching capacity	176 Gbps			
	Routing table size	12000 entries (IPv4), 6000 entries (IPv6)			
	MAC address table size	32000 entries			
Environment	Operating temperature	32°F to 122°F (0°C to 50°C)			
	Operating relative humidity	5% to 95%, noncondensing			
	Nonoperating/Storage temperature	-40°F to 158°F (-40°C to 70°C)			
	Nonoperating/Storage relative humidity	5% to 95%, noncondensing			
	Acoustic	Low-speed fan: 41.0 dB, High-speed fan: 64.0 dB; ISO 7779			
Electrical characteristics	Frequency	50/60 Hz			
	Maximum heat dissipation	460 BTU/hr (485.3 kJ/hr)			
	Maximum power rating	150 W			
	PoE power	740 W			
	Notes	Maximum power rating and maximum heat dissipation are the worst-case theoretical maximum numbers provided for planning the infrastructure with fully loaded PoE (if equipped), 100% traffic, all ports plugged in, and all modules populated. PoE power is the maximum power available from the required power supply or supplies. Device supports 1 or 2 internal modular power supplies. JG544A will supply up to 435 watts of PoE+ power per installed unit. JG545A will supply up to 800 watts of PoE+ power per installed unit to the extent needed by the installation.			
Safety		Gafety of Laser Products-Part 1; EN 60825-2 Safety of Laser Products-Part 2; IEC I/CSA-C22.2 No. 60950-1; FDA 21 CFR Subchapter J; ROHS Compliance; AS/NZS			
Emissions	EN 55022 Class A; CISPR 22 Class A; EN 55024; ICES-003 Class A; CISPR 24; AS/NZS CISPR 22 Class A; EN 61000-3-2; EN 61000-3-3; GB9254; VCCI-3 CLASS A; VCCI-4 CLASS A; ETSI EN 300 386; FCC Part 15 (CFR 47) CLASS A; YD/T993				
Notes	8-port Gig-T and SFP modu	lles (JG313A and JG314A) are supported only in slot 1 of this switch.			
Services	3-year, 4-hour onsite, 13x5 coverage for hardware (UV870E) 3-year, 4-hour onsite, 24x7 coverage for hardware (UV873E) 3-year, 4-hour onsite, 24x7 coverage for hardware, 24x7 SW phone support and SW updates (UV876E) 3-year, 24x7 SW phone support, software updates (UV879E)				





HP 5500 HI Switch Series

QuickSpecs

Technical Specifications

1-year, post-warranty, 4-hour onsite, 13x5 coverage for hardware (HR574E) 1-year, post-warranty, 4-hour onsite, 24x7 coverage for hardware (HR575E) 1-year, post-warranty, 4-hour onsite, 24x7 coverage for hardware, 24x7 software phone support (HR576E) Installation with minimum configuration, system-based pricing (UW451E) 4-year, 4-hour onsite, 13x5 coverage for hardware (UV871E) 4-year, 4-hour onsite, 24x7 coverage for hardware (UV874E) 4-year, 4-hour onsite, 24x7 coverage for hardware, 24x7 software phone (UV877E) 4-year, 24x7 SW phone support, software updates (UV880E) 5-year, 4-hour onsite, 13x5 coverage for hardware (UV872E) 5-year, 4-hour onsite, 24x7 coverage for hardware (UV875E) 5-year, 4-hour onsite, 24x7 coverage for hardware, 24x7 software phone (UV878E) 5-year, 24x7 SW phone support, software updates (UV881E) 3 Yr 6 hr Call-to-Repair Onsite (UW966E) 4 Yr 6 hr Call-to-Repair Onsite (UW967E) 5 Yr 6 hr Call-to-Repair Onsite (UW968E) 1-year, 6 hour Call-To-Repair Onsite for hardware (HR578E) 1-year, 24x7 software phone support, software updates (HR577E) 1-year, 24x7 software phone support, software updates + Next Business Day Hardware Exchange (HS658E) 1-year, 24x7 software phone support, software updates + 4 hour hardware exchange (HS659E) 3-year, 24x7 software phone support, software updates + Next Business Day Hardware Exchange (HS660E) 3-year, 24x7 software phone support, software updates + 4 hour Hardware Exchange (HS661E) 4-year, 24x7 software phone support, software updates + Next Business Day Hardware Exchange (HS662E) 4-year, 24x7 software phone support, software updates + 4 hour Hardware Exchange (HS663E) 5-year, 24x7 software phone support, software updates + Next Business Day Hardware Exchange (HS664E) 5-year, 24x7 software phone support, software updates + 4 hour Hardware Exchange (HS665E) Refer to the HP website at: www.hp.com/networking/services for details on the service-level descriptions and product numbers. For details about services and response times in your area, please

HP 5500-48G-PoE+-4SFP HI Switch with 2 Interface Slots (JG542A)

contact your local HP sales office.

Ports	48 RJ-45 autosensing 10/100/1000 PoE+ ports; Duplex: 10BASE-T/100BASE-TX: half or full; 1000BASE-T: full only
	4 fixed Gigabit Ethernet SFP ports
	2 SFP+ 10GbE ports
	2 port expansion module slots
	1 RJ-45 serial console port
	1 RJ-45 out-of-band management port
	Supports a maximum of 70 autosensing 100/1000 ports, with optional module
Power supplies	2 power supply slots 1 minimum power supply required (ordered separately)



Т	echn	ical	SD	ecif	ica	tio	าร
	CCIIII	ncui		CCII	icu	cioi	5

Physical characteristics	Dimensions	17.32(w) x 18.11(d) x 1.72(h) in (43.99 x 46 x 4.37 cm) (1U height)		
	Weight	23.15 lb (10.5 kg)		
Memory and processor	1 GB SDRAM, 512 MB flash; packet buffer size: 6 MB			
Mounting	Mounts in an EIA-standard 19-inch telco rack or equipment cabinet (hardware included)			
Performance	1000 Mb Latency	< 5 µs		
	10 Gbps Latency	< 3 µs		
	Throughput	up to 166.6 million pps		
	Routing/Switching capacity	224 Gbps		
	Routing table size	12000 entries (IPv4), 6000 entries (IPv6)		
	MAC address table size	32000 entries		
Environment	Operating temperature	32°F to 113°F (0°C to 45°C)		
	Operating relative humidity	5% to 95%, noncondensing		
	Nonoperating/Storage temperature	-40°F to 158°F (-40°C to 70°C)		
	Nonoperating/Storage relative humidity	5% to 95%, noncondensing		
	Acoustic	Low-speed fan: 43.1 dB, High-speed fan: 66.1 dB; ISO 7779		
Electrical characteristics	Frequency	50/60 Hz		
	Maximum heat dissipation	666 BTU/hr (702.63 kJ/hr)		
	Maximum power rating	195 W		
	PoE power	1440 W		
	Notes	Maximum power rating and maximum heat dissipation are the worst-case theoretical maximum numbers provided for planning the infrastructure with fully loaded PoE (if equipped), 100% traffic, all ports plugged in, and all modules populated. PoE power is the power supplied by the internal power supply. It is dependent on the type and quantity of power supplies. Device supports 1 or 2 internal modular power supplies. JG544A will supply 435 watts of PoE+ power per installed unit. JG545A will supply up to 800 watts of PoE+ power per installed unit.		
Safety		Safety of Laser Products-Part 1; EN 60825-2 Safety of Laser Products-Part 2; IEC N/CSA-C22.2 No. 60950-1; FDA 21 CFR Subchapter J; ROHS Compliance; AS/NZS		
Emissions	EN 55022 Class A; CISPR 22 Class A; EN 55024; ICES-003 Class A; CISPR 24; AS/NZS CISPR 22 Class A; EN 61000-3-2; EN 61000-3-3; GB9254; VCCI-3 CLASS A; VCCI-4 CLASS A; ETSI EN 300 386; FCC Part 15 (CFR 47) CLASS A; YD/T993			
Services	3-year, 4-hour onsite, 13x5 coverage for hardware (HQ080E) 3-year, 4-hour onsite, 24x7 coverage for hardware (HQ081E) 3-year, 4-hour onsite, 24x7 coverage for hardware, 24x7 SW phone support and SW updates (HQ084E) 3-year, 24x7 SW phone support, software updates (HQ083E) 1-year, post-warranty, 4-hour onsite, 24x7 coverage for hardware (HR580E)			



Technical Specifications

1-year, post-warranty, 4-hour onsite, 24x7 coverage for hardware, 24x7 software phone support (HR581E) Installation with minimum configuration, system-based pricing (UW451E) 4-year, 4-hour onsite, 13x5 coverage for hardware (HQ085E) 4-year, 4-hour onsite, 24x7 coverage for hardware (HQ086E) 4-year, 4-hour onsite, 24x7 coverage for hardware, 24x7 software phone (HQ093E) 4-year, 24x7 SW phone support, software updates (HQ091E) 5-year, 4-hour onsite, 13x5 coverage for hardware (HQ088E) 5-year, 4-hour onsite, 24x7 coverage for hardware (HQ089E) 5-year, 4-hour onsite, 24x7 coverage for hardware, 24x7 software phone (HQ094E) 5-year, 24x7 SW phone support, software updates (HQ092E) 3 Yr 6 hr Call-to-Repair Onsite (HQ082E) 4 Yr 6 hr Call-to-Repair Onsite (HQ087E) 5 Yr 6 hr Call-to-Repair Onsite (HQ090E) 1-year, 4-hour onsite, 13x5 coverage for hardware (HR579E) 1-year, 6 hour Call-To-Repair Onsite for hardware (HR583E) 1-year, 24x7 software phone support, software updates (HR582E) 1-year, 24x7 software phone support, software updates + Next Business Day Hardware Exchange (HS674E) 1-year, 24x7 software phone support, software updates + 4 hour hardware exchange (HS675E) 3-year, 24x7 software phone support, software updates + Next Business Day Hardware Exchange (HS676E) 3-year, 24x7 software phone support, software updates + 4 hour Hardware Exchange (HS677E) 4-year, 24x7 software phone support, software updates + Next Business Day Hardware Exchange (HS678E) 4-year, 24x7 software phone support, software updates + 4 hour Hardware Exchange (HS679E) 5-year, 24x7 software phone support, software updates + Next Business Day Hardware Exchange (HS680E) 5-year, 24x7 software phone support, software updates + 4 hour Hardware Exchange (HS681E) Refer to the HP website at: www.hp.com/networking/services for details on the service-level descriptions and product numbers. For details about services and response times in your area, please contact your local HP sales office.

HP 5500-24G-SFP HI Switch with 2 Interface Slots (JG543A)

Ports	24 fixed Gigabit Ethernet SFP ports
	4 RJ-45 autosensing 10/100/1000 ports (IEEE 802.3 Type 10BASE-T, IEEE 802.3u Type 100BASE-TX, IEEE 802.3ab Type 1000BASE-T); Duplex: 10BASE-T/100BASE-TX: half or full; 1000BASE-T: full only
	2 SFP+ 10GbE ports
	2 port expansion module slots
	1 RJ-45 serial console port
	1 RJ-45 out-of-band management port
	Supports a maximum of 12 autosensing 10/100/1000 ports, with optional module
Power supplies	2 power supply slots 1 minimum power supply required (ordered separately)



Technical Specifications

•			
Physical characteristics	Dimensions	17.32(w) x 14.17(d) x 1.72(h) in (43.99 x 35.99 x 4.37 cm) (1U height)	
	Weight	16.53 lb (7.5 kg)	
Memory and processor	1 GB SDRAM, 512 MB flash;	packet buffer size: 3 MB	
Mounting	Mounts in an EIA-Standard	19-inch telco rack or equipment cabinet (hardware included)	
Performance	1000 Mb Latency	< 5 µs	
	10 Gbps Latency	< 3 µs	
	Throughput	up to 130.9 million pps	
	Routing/Switching capacity	176 Gbps	
	Routing table size	12000 entries (IPv4), 6000 entries (IPv6)	
	MAC address table size	32000 entries	
Environment	Operating temperature	32°F to 122°F (0°C to 50°C)	
	Operating relative humidity	5% to 95%, noncondensing	
	Nonoperating/Storage temperature	-40°F to 158°F (-40°C to 70°C)	
	Nonoperating/Storage relative humidity	5% to 95%, noncondensing	
	Acoustic	Low-speed fan: 48.3 dB, High-speed fan: 54.0 dB	
Electrical characteristics	Frequency	50/60 Hz	
	Maximum heat dissipation	460 BTU/hr (485.3 kJ/hr)	
	Maximum power rating	135 W	
	Notes	Maximum power rating and maximum heat dissipation are the worst-case theoretical maximum numbers provided for planning the infrastructure with fully loaded PoE (if equipped), 100% traffic, all ports plugged in, and all modules populated.	
Safety		afety of Laser Products-Part 1; EN 60825-2 Safety of Laser Products-Part 2; IEC I/CSA-C22.2 No. 60950-1; FDA 21 CFR Subchapter J; ROHS Compliance; AS/NZS	
Emissions	EN 55022 Class A; CISPR 22 Class A; EN 55024; ICES-003 Class A; CISPR 24; AS/NZS CISPR 22 Class A; EN 61000-3-2; EN 61000-3-3; GB9254; VCCI-3 CLASS A; VCCI-4 CLASS A; ETSI EN 300 386; FCC Part 15 (CFR 47) CLASS A; YD/T993		
Notes	8-port Gig-T and SFP modu	Iles (JG313A and JG314A) are supported only in slot 1 of this switch.	
Services		www.hp.com/networking/services for details on the service-level umbers. For details about services and response times in your area, please office.	

tr>

Star	ndards	and	proto	cols	

(applies to all products in series)

BGP

IPv6 RFC 1881 IPv6 Address Allocation Management RFC 1887 IPv6 Unicast Address Allocation Architecture

HP 5500 HI Switch Series

Technical Specifications

RFC 1657 Definitions of Managed Objects for BGPv4 RFC 1771 BGPv4 RFC 2385 BGP Session Protection via TCP MD5 RFC 2858 BGP-4 Multi-Protocol Extensions

Device management

RFC 1157 SNMPv1/v2c **RFC 1305 NTPv3** RFC 1901 (Community based SNMPv2) RFC 2452 MIB for TCP6 RFC 2454 MIB for UDP6 RFC 2573 (SNMPv3 Applications) RFC 2576 (Coexistence between SNMP V1, V2, V3) RFC 2819 (RMON groups Alarm, Event, History and Statistics only) RFC 3410 (Management Framework) RFC 3416 (SNMP Protocol Operations v2) RFC 3417 (SNMP Transport Mappings) HTML and telnet management **Multiple Configuration Files** SNMP v3 and RMON RFC support SSHv1/SSHv2 Secure Shell

General protocols

IEEE 802.1ad Q-in-Q IEEE 802.1D MAC Bridges IEEE 802.1p Priority **IEEE 802.1Q (GVRP)** IEEE 802.1w Rapid Reconfiguration of Spanning Tree IEEE 802.3ab 1000BASE-T IEEE 802.3ad Link Aggregation (LAG) IEEE 802.3ae 10-Gigabit Ethernet IEEE 802.3af Power over Ethernet IEEE 802.3at PoE+ IEEE 802.3az Energy Efficient Ethernet **IEEE 802.3i 10BASE-T** IEEE 802.3u 100BASE-X IEEE 802.3x Flow Control IEEE 802.3z 1000BASE-X RFC 768 UDP **RFC 791 IP** RFC 792 ICMP **RFC 793 TCP RFC 854 TELNET RFC 925 Multi-LAN Address Resolution RFC 950 Internet Standard Subnetting Procedure RFC 951 BOOTP** RFC 1058 RIPv1 **RFC 1122 Host Requirements** RFC 1141 Incremental updating of the Internet checksum

RFC 2080 RIPng for IPv6 RFC 2373 IPv6 Addressing Architecture RFC 2375 IPv6 Multicast Address Assignments **RFC 2460 IPv6 Specification** RFC 2461 IPv6 Neighbor Discovery RFC 2462 IPv6 Stateless Address Auto-configuration RFC 2463 ICMPv6 RFC 2464 Transmission of IPv6 over Ethernet Networks RFC 2473 Generic Packet Tunneling in IPv6 RFC 2475 IPv6 DiffServ Architecture RFC 2710 Multicast Listener Discovery (MLD) for IPv6 RFC 2740 OSPFv3 for IPv6 RFC 2893 Transition Mechanisms for IPv6 Hosts and Routers RFC 2925 Definitions of Managed Objects for Remote Ping, Traceroute, and Lookup Operations (Ping only) RFC 3162 RADIUS and IPv6 RFC 3306 Unicast-Prefix-based IPv6 Multicast Addresses RFC 3307 IPv6 Multicast Address Allocation RFC 3315 DHCPv6 (client and relay) RFC 3484 Default Address Selection for IPv6 RFC 3493 Basic Socket Interface Extensions for IPv6 RFC 3513 IPv6 Addressing Architecture RFC 3542 Advanced Sockets API for IPv6 RFC 3587 IPv6 Global Unicast Address Format RFC 3596 DNS Extension for IPv6 RFC 3810 MLDv2 for IPv6 RFC 4113 MIB for UDP RFC 4443 ICMPv6 RFC 4541 IGMP & MLD Snooping Switch

MIBs

RFC 1212 Concise MIB Definitions RFC 1213 MIB II RFC 1493 Bridge MIB RFC 1657 BGP-4 MIB RFC 1724 RIPv2 MIB **RFC 1757 Remote Network Monitoring MIB** RFC 1850 OSPFv2 MIB RFC 2012 SNMPv2 MIB for TCP RFC 2013 SNMPv2 MIB for UDP **RFC 2233 Interface MIB** RFC 2452 IPV6-TCP-MIB RFC 2454 IPV6-UDP-MIB RFC 2465 IPv6 MIB RFC 2466 ICMPv6 MIB **RFC 2571 SNMP Framework MIB** RFC 2572 SNMP-MPD MIB RFC 2573 SNMP-Target MIB **RFC 2574 SNMP USM MIB RFC 2618 RADIUS Authentication Client MIB**



Technical Specifications

RFC 1213 Management Information Base for Network Management of TCP/IP-based internets RFC 1256 ICMP Router Discovery Protocol (IRDP) **RFC 1305 NTPv3** RFC 1350 TFTP Protocol (revision 2) RFC 1519 CIDR **RFC 1542 BOOTP Extensions** RFC 1723 RIP v2 RFC 1812 IPv4 Routing RFC 1887 An Architecture for IPv6 Unicast Address Allocation RFC 2131 DHCP RFC 2236 IGMP Snooping RFC 2338 VRRP RFC 2375 IPv6 Multicast Address Assignments RFC 2616 Hypertext Transfer Protocol -- HTTP/1.1 **RFC 2644 Directed Broadcast Control** RFC 2784 Generic Routing Encapsulation (GRE) RFC 2865 Remote Authentication Dial In User Service (RADIUS) **RFC 2866 RADIUS Accounting** RFC 3209 RSVP-TE Extensions to RSVP for LSP Tunnels **RFC 3246 Expedited Forwarding PHB RFC 3410 Applicability Statements for SNMP** RFC 3414 User-based Security Model (USM) for version 3 of the Simple Network Management Protocol (SNMPv3) RFC 3415 View-based Access Control Model (VACM) for the Simple Network Management Protocol (SNMP) RFC 3417 Transport Mappings for the Simple Network Management Protocol (SNMP) **RFC 3484 Default Address Selection for Internet** Protocol version 6 (IPv6) RFC 3493 Basic Socket Interface Extensions for IPv6 **RFC 3542 Advanced Sockets Application Program** Interface (API) for IPv6 RFC 3587 IPv6 Global Unicast Address Format RFC 3596 DNS Extensions to Support IP Version 6 RFC 3623 Graceful OSPF Restart RFC 3704 Unicast Reverse Path Forwarding (URPF) RFC 3768 Virtual Router Redundancy Protocol (VRRP) RFC 3810 Multicast Listener Discovery Version 2 (MLDv2) for IPv6 RFC 4090 Fast Reroute Extensions to RSVP-TE for LSP Tunnels RFC 4113 Management Information Base for the User Datagram Protocol (UDP) RFC 4213 Basic IPv6 Transition Mechanisms RFC 4443 Internet Control Message Protocol (ICMPv6) for the Internet Protocol Version 6 (IPv6) Specification RFC 4762 Virtual Private LAN Service (VPLS) Using Label **Distribution Protocol (LDP) Signaling** 802.1r - GARP Proprietary Attribute Registration

RFC 2665 Ethernet-Like-MIB RFC 2674 Definitions of Managed Objects for Bridges with Traffic Classes, Multicast Filtering, and Virtual Extensions RFC 2737 Entity MIB (Version 2) RFC 2787 VRRP MIB RFC 2819 RMON MIB RFC 2925 Ping MIB RFC 3414 SNMP-User based-SM MIB RFC 3415 SNMP-View based-ACM MIB RFC 4113 UDP MIB

Network management

IEEE 802.1AB Link Layer Discovery Protocol (LLDP) **IEEE 802.1D (STP)** RFC 1157 SNMPv1 **RFC 1212 Concise MIB definitions** RFC 1215 Convention for defining traps for use with the SNMP RFC 1757 RMON 4 groups: Stats, History, Alarms and Events **RFC 1901 SNMPv2 Introduction RFC 1918 Private Internet Address Allocation RFC 2373 Remote Network Monitoring Management** Information Base for High Capacity Networks RFC 2571 An Architecture for Describing SNMP Management Frameworks RFC 2572 Message Processing and Dispatching for the Simple Network Management Protocol (SNMP) **RFC 2573 SNMP Applications** RFC 2574 SNMPv3 User-based Security Model (USM) RFC 2575 SNMPv3 View-based Access Control Model (VACM) RFC 2576 Coexistence between SNMP versions RFC 2578 SMIv2 RFC 2581 TCP6 **RFC 2819 Remote Network Monitoring Management** Information Base RFC 2925 Definitions of Managed Objects for Remote Ping, Traceroute, and Lookup Operations RFC 3176 sFlow RFC 3410 Introduction to Version 3 of the Internet-standard Network Management Framework RFC 3414 SNMPv3 User-based Security Model (USM) RFC 3415 SNMPv3 View-based Access Control Model VACM) ANSI/TIA-1057 LLDP Media Endpoint Discovery (LLDP-MED) SNMPv1/v2c/v3

OSPF

RFC 1587 OSPF NSSA RFC 1850 OSPFv2 Management Information Base (MIB), traps RFC 2370 OSPF Opaque LSA Option



Technical Specifications

Protocol (GPRP)

IP multicast

RFC 2236 IGMPv2 RFC 2710 Multicast Listener Discovery (MLD) for IPv6 RFC 2858 Multiprotocol Extensions for BGP-4 RFC 3376 IGMPv3 RFC 3569 An Overview of Source-Specific Multicast (SSM) RFC 3618 Multicast Source Discovery Protocol (MSDP) RFC 3973 PIM Dense Mode RFC 4601 PIM Sparse Mode

HP 5500 HI Switch Series

QoS/CoS

IEEE 802.1P (CoS) RFC 2474 DSCP DiffServ RFC 2475 DiffServ Architecture RFC 2597 DiffServ Assured Forwarding (AF) RFC 2598 DiffServ Expedited Forwarding (EF)

Security

IEEE 802.1X Port Based Network Access Control RFC 1492 TACACS+ RFC 1918 Address Allocation for Private Internets RFC 2865 RADIUS Authentication RFC 2866 RADIUS Accounting Access Control Lists (ACLs) MAC Authentication Port Security SSHv2 Secure Shell



Accessories

Modules HP 5500 2-port 10GbE XFP Module JD359B HP 5500 2-port 10GbE Local Connect Module JD360B HP 5500 1-port 10GbE XFP Module JD361B HP 5500/4800 2-port GbE SFP Module JD367A HP 5500/5120 2-port 10GbE SFP+ Module JD368B HP 5500 HI 8-port Gig-T Module JG313A HP 5500 HI 8-port SFP Module JG314A NEW HP 5500/5120 2-port 10GBASE-T Module JG535A Transceivers HP X125 1G SFP LC LH40 1310nm Transceiver JD061A HP X120 1G SFP LC LH40 1550nm Transceiver JD062A HP X125 1G SFP LC LH70 Transceiver JD063B HP X120 1G SFP RJ45 T Transceiver JD089B HP X110 100M SFP LC LH40 Transceiver JD090A HP X110 100M SFP LC LH80 Transceiver JD091A HP X130 10G SFP+ LC SR Transceiver JD092B HP X130 10G SFP+ LC LRM Transceiver JD093B HP X130 10G SFP+ LC LR Transceiver JD094B HP X240 10G SFP+ to SFP+ 0.65m Direct Attach Copper Cable JD095C HP X240 10G SFP+ to SFP+ 1.2m Direct Attach Copper Cable JD096C HP X240 10G SFP+ to SFP+ 3m Direct Attach Copper Cable JD097C HP X240 10G SFP+ to SFP+ 5m Direct Attach Copper Cable JG081C HP X240 10G SFP+ SFP+ 7m Direct Attach Copper Cable JC784C HP X120 1G SFP LC BX 10-U Transceiver JD098B HP X120 1G SFP LC BX 10-D Transceiver JD099B HP X110 100M SFP LC FX Transceiver JD102B HP X130 10G XFP LC LR 1310nm Transceiver JD108B HP X130 10G XFP LC SR Transceiver JD117B HP X120 1G SFP LC SX Transceiver JD118B HP X110 100M SFP LC LX Transceiver JD120B HP X135 10G XFP LC ER Transceiver JD121A HP X120 1G SFP LC LX Transceiver JD119B Cables HP 0.5 m Multimode OM3 LC/LC Optical Cable AJ833A HP 1 m Multimode OM3 LC/LC Optical Cable AJ834A HP 2 m Multimode OM3 LC/LC Optical Cable AJ835A HP 5 m Multimode OM3 LC/LC Optical Cable AJ836A HP 15 m Multimode OM3 LC/LC Optical Cable AJ837A HP 30 m Multimode OM3 LC/LC Optical Cable AJ838A HP 50 m Multimode OM3 LC/LC Optical Cable AJ839A HP Premier Flex LC/LC Multi-mode OM4 2 fiber 1m Cable QK732A HP Premier Flex LC/LC Multi-mode OM4 2 fiber 2m Cable QK733A



Accessories

JD362A JD366A JD362A JD366A JG544A JG545A
JD366A JD362A JD366A JG544A
JD366A JD362A JD366A
JD366A JD362A
JD366A JD362A
JD366A
JD362A
JD365A
JD364B
JD363B
QK737A
QK736A
QK734A QK735A

To learn more, visit: www.hp.com/networking

© Copyright 2012-2014 Hewlett-Packard Development Company, L.P. The information contained herein is subject to change without notice. The only warranties for HP products and services are set forth in the express warranty statements accompanying such products and services. Nothing herein should be construed as constituting an additional warranty. HP shall not be liable for technical or editorial errors or omissions contained herein.

Microsoft is a U.S. registered trademark of Microsoft Corporation.

