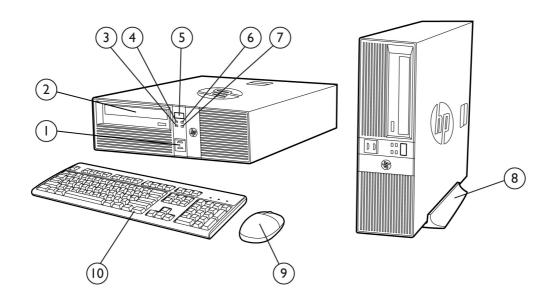
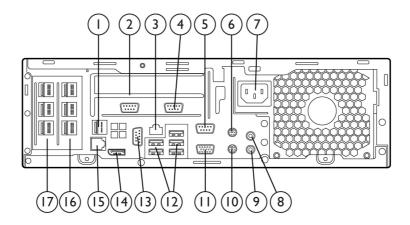
#### Overview



- 1. 2 USB 2.0 ports with sliding door
- 2. 5.25" external optical drive
- 3. NIC link indicator LED
- 4. Power/ Diagnostic LED
- 5. Power button

- 6. Hard Drive LED
- 7. NIC activity indicator LED
- 8. Stand for vertical configuration (optional)
- 9. HP 2-button scroll mouse-(optional)
- 10. HP Standard keyboard (optional)



1. 24 Volt USB + PWR port

- 10. PS/2 keyboard port
- 2. Two (2) Full-Height Slots\*. Can be configured either as two (2) PCI or two (2) PCIe x1 Full-Height slots. Shown is optional 2 Port RS232 serial (power configurable) Card, COM4 port (left) and COM3 port (right port)
- 3. RJ-45 LAN jack

11. VGA port



#### Overview

- 4. RS232 serial COM3 (as described in item 2)
- 5. RS232 serial (power configurable) COM1 port
- 6. PS/2 mouse port
- 240W EPA Active PFC power supply (no line switching required)
- 8. Line in audio jack
- 9. Line out audio jack

- 12. 5 USB 2.0 ports
- 13. RS232 serial (power configurable) COM2 port
- 14. Display Port
- 15. RJ12 cash drawer port
- One (1) PCle x16 Slot\* shown is optional three (3) port 12
   Volt USB +Power Card
- 17. One (1) PCIe x1 Slot\* (shown is optional three (3) port 12 Volt USB + Power Card
- \* **NOTE:**A variety of cards are available to populate slots, dependant on riser choice and connectors utilized. For full details, please contact your HP sales representative for configuration choices.

## **At A Glance**

- UEFI BIOS developed and engineered by HP for better security, manageability and software image stability
- Intel Q67 Express chipset supporting Intel 2nd generation Core processors, featuring Intel HD Graphics and vPro Technology (available with select processors)
- One of the following operating systems:
  - O Genuine Microsoft Windows 7 Professional 32-bit or 64-bit
  - O Genuine Microsoft Windows Embedded POSReady 7 32-bit or 64-bit
  - Genuine Microsoft Windows Embedded POSReady 2009
  - FreeDOS
- Intel 82579LM GbE integrated network connection
- DDR3 Synchronous Dynamic Random Access Memory (SDRAM)
- Integrated dual independent monitor support via VGA and digital DisplayPort v1.1a video interfaces
- Discrete graphics options available
- 90% high efficiency energy saving power supply
- ENERGY STAR 5.0 qualified models available (dependent upon the desired configuration)
- Can be configured with multiple hard disk drives in a RAID array
- Industry leading Design for Environment standards
- Protected by HP Services, including standard 3-3-3 warranty and warranties up to 5-5-5 (terms and conditions vary by country; certain restrictions and exclusions apply)
- Tool-less serviceability features for easier upgrades and repairs
- 40C ambient thermals standard. Optional 50C thermal configuration available.
- Optional HP Rear Port/Cable Control Cover Available
- Point of Sale I/O ports including cash drawer port.
  - Configurable Full-Height expansion slots; must choose either a PCI Riser or PCIe Riser. The choice of riser will affect which cards can be utilized.
  - Either the PCI Riser or the PCIe Riser contain a Serial Port Connector, and if this connector is populated by a Serial Card then one of the riser bays is covered and cannot be used

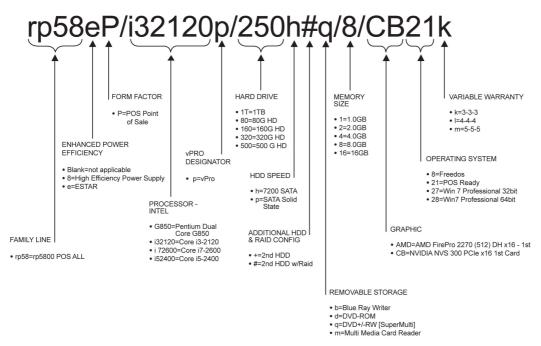
NOTE: All models and features may not be available in all countries



Standard Features and Configurable Components (availability may vary by country)

### **Model Key and Example**

**NOTE:** This diagram is an example that illustrates how to read the model number. It is not intended to give every available configuration choice specified in the body of this document and may include references to modules that are out of date and no longer available.



# **Operating Systems**

Preinstalled Genuine Microsoft Windows 7 Professional Edition (32-bit or 64-bit)

Genuine Microsoft Windows Embedded POSReady 7 (32-bit or 64-bit)

Genuine Microsoft Windows Embedded POSReady 2009

**FreeDOS** 

**Supported** Genuine Windows XP Professional Edition (32-bit)

Genuine Windows 7 Enterprise Edition\*

**Tested** Microsoft Windows Server 2003 R2 Standard (64-bit & 32-bit)

Microsoft Windows Server 2008 R2 Standard (64-bit) Microsoft Windows Server 2012 R2 Standard (64-bit)

Certified Novell SUSE Linux Enterprise Desktop†

\* System may require upgraded and/or separately purchased hardware and/or a DVD drive to install the Windows 7 software and take full advantage of Windows 7 functionality. See

http://www.microsoft.com/windows/windows-7/ for details.



### Standard Features and Configurable Components (availability may vary by country)

#### † The following features are not supported by Novell SUSE Linux Enterprise Desktop:

- Intel Gigabit CT Desktop NIC
- Broadcom NetXtreme Gigabit Ethernet Plus
- HP ProtectTools
- HP Blu-ray Writer playback of commercial movies
- DisplayPort video interface
- HP 2nd serial port adapter
- Power Management features
- Systems configured with Linux do not qualify for ENERGY STAR

# Value Added Software (included with all models; not included when configured with FreeDOS)

HP ProtectTools Security Suite HP Vision Diagnostics

HP Software Management Agent PDF Complete Corporate Edition
Computrace for Desktops agent Microsoft Office 2013 Starter

## Value Added Software (included with select models; not included when configured with FreeDOS)

HP Power Assistant v2.0 Computer Setup Utility

# **HP Client Management Solutions** (available for free download from the Internet)

http://www.hp.com/go/easydeploy

HP SoftPaq Download ManagerHP Systems Software ManagerHP Client Catalog for Microsoft SMSHP Client Automation Starter

#### **Retail Solutions Services and Features**

Intel® Stable Image Platform Program (SIPP)

Intel® vPro™ Technology

**HP Global Series Services** 

Factory Express Deployment and Lifecycle Services

Intel® Standard Manageability

Trusted Platform Module (TPM) v1.21



<sup>&</sup>lt;sup>1</sup> TPM module disabled where restricted by law, i.e. Russia.

Standard Features and Configurable Components (availability may vary by country)

## **Service and Support**

On-site warranty and service<sup>1</sup>: This limited warranty and service offering delivers parts, labor and on-site repair for terms up to 5 years. Response time is next business day<sup>2</sup> and includes free telephone support<sup>3</sup> 24 x 7. Global coverage<sup>2</sup> ensures any product purchased in one country and transferred to another non-restricted country will remain fully covered under the original warranty and service offering. Some countries/regions do not offer one year onsite and labor.

- <sup>1</sup> Terms and conditions may vary by country. Certain restrictions and exclusions apply
- <sup>2</sup> On-site services may be provided pursuant to a service contract between HP and an authorized HP third party provider, and is not available in certain countries. Global service response times are based on commercially reasonable best effort and may vary by country
- <sup>3</sup> Technical telephone support applies only to HP configured, HP and HP qualified third party hardware and software. Toll-free calling and 24 x 7 support may not be available in some countries.

## Chipset

Intel® Q67 Express

#### **Processor**

#### Intel® Pentium® Dual-Core Processors

Intel® Pentium® Dual-Core G850 Processor

2.90 GHz, 3 MB cache, 2 cores

#### Intel® 2<sup>nd</sup> Generation Core™ i3 Processors

Intel Core i3-2120 Processor

3.30 GHz, 3M cache, 2 cores/4 threads

#### Intel® 2<sup>nd</sup> Generation Core™ i5 Processors

Intel Core i5-2400 Processor

3.10 GHz, 6M cache, 4 cores/4 threads Intel Stable Image Platform Program (SIPP) Supports Intel vPro Technology

#### Intel® 2<sup>nd</sup> Generation Core™ i7 Processors

Intel Core i7-2600 Processor

3.40 GHz, 8M cache, 4 cores/8 threads Intel Stable Image Platform Program (SIPP) Supports Intel vPro Technology

# Intel® vPro™ Technology

HP rp5800 Retail Systems featuring this technology include processors that are part of the Intel 2011 Stable Image Platform Program (SIPP) designed to ensure the stability promise inherent in the value proposition of the HPrp5800 Retail System, thus making this model the most stable, secure, and manageable platforms available to retailers today.

**Intel Advanced Management Technology (AMT) v7.0** – An advanced set of remote management features and functionality which provides network administrators the latest and most effective tools to remotely discover, heal, and protect networked client systems regardless of the system's health or power state. AMT 7.0 includes the following advanced management functions:

Power Management (on, off, reset)



### Standard Features and Configurable Components (availability may vary by country)

- Hardware Inventory (includes BIOS and firmware revisions
- Hardware Alerting
- Agent Presence
- System Defense Filters
- SOL/IDER
- Cisco NAC/SDN Support
- ME Wake-on-LAN
- DASH 1.1 compliance
- IPv6 Support
- Fast Call for Help a client inside or outside the firewall may initiate a call for help via BIOS screen, periodic connections, or alert triggered connection
- Remote Scheduled Maintenance pre-schedule when the Retail System connects to the IT or service provider console for maintenance. Remote Retail Systems can get required patches, be inventoried, etc by connecting to their IT console or Service Provider when it's convenient
- Remote Alerts automatically alert IT or service provider if issues arise
- Access Monitor Provides oversight into Intel® AMT actions to support security requirements
- PC Alarm Clock
- Microsoft NAP Support
- Host Base set-up and configuration
- Management Engine (ME) firmware roll back
- Wireless AMT functionality on Point of Sale/Desktop (WoDT)
- Enhanced KVM resolution

## **Redundant Array of Independent Drives (RAID)**

Flexible implementation:

- DriveLock is supported while in RAID mode. Users can manage the DriveLock password from within F10 Setup. Locked drives will be displayed as such in the RAID option ROM interface.
- Hard drive information can be viewed within F10 Setup while in RAID mode. Previously, the hard drives will not appear in Drive Configuration when switching to RAID mode.
- DPS Self Test can be executed on physical hard drives while in RAID mode.
- The RAID Setup Utility (accessed through CTRL-I) can be protected by the F10 Setup password.

#### **NOTE:**

RAID 1 is the only RAID configuration offered via factory configurations. The pre-configured systems:

- are complete RAID systems and have both drives installed.
- have the necessary Option ROM configuration.
- are pre-loaded and pre-installed with all required Intel software.
- include a preinstalled operating system that is mirrored mode out of the box.

Please refer to the HP White Paper titled "Advanced Host Controller Interface (AHCI) and Redundant Array of Independent Disks (RAID) on HP Compaq PCs" at: <a href="http://www.hp.com">http://www.hp.com</a> for more information and instructions.



Standard Features and Configurable Components (availability may vary by country)

### **DDR3 Synchronous DRAM NON-ECC System Memory**

Memory upgrades are accomplished by adding single or multiple DIMMs of the same or varied sizes. This chart does not represent all possible memory configurations. The HP rp5800 Retail System supports non-ECC DDR3 PC3-12800 (1600 MHz) and PC3-10600 (1333 MHz) memory.

**CAUTION:** You must shut down the Retail System and disconnect the power cord before adding or removing memory modules. Regardless of the power-on state, voltage is always supplied to the memory modules as long as the Retail System is plugged in to an active AC outlet. Adding or removing memory modules while voltage is present may cause irreparable damage to the memory modules or system board.

### **Memory Configurations:**

**Maximum Memory** 

Supports up to 16 GB of DDR3 SDRAM using DIMM modules. Slot 1 is black and must always be populated. Not all memory configurations possible are represented below.

#### **NOTE:**

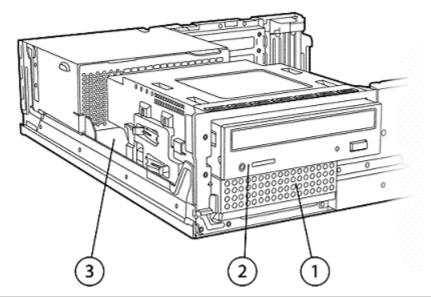
For systems configured with more than 3 GB of memory and a 32-bit operating system, all memory may not be available due to system resource requirements. Addressing memory above 4 GB requires a 64-bit operating system.

Total Memory	Slot			
	Channel A		Channel B	
	1 (black)	2 (white)	3 (white)	4 (white)
1 GB	1 GB			
2 GB (dual channel symmetric)	1 GB		1 GB	
4 GB (dual channel symmetric)	1 GB	1 GB	1 GB	1 GB
8 GB (dual channel symmetric)	2 GB	2 GB	2 GB	2 GB
16 GB (dual channel symmetric)	4 GB	4 GB	4 GB	4 GB

**NOTE:** The Intel Q67 Express chipset includes a built-in Management Engine (ME), which allocates memory for manageability functions. Management Engine memory is shared with system memory. If the POS System contains a single SO-DIMM, 16 MB of memory is pre-allocated for it at system startup. If the POS System contains two SO-DIMMs, 32 MB of memory is pre-allocated. This memory is not made available to the operating system, just as pre-allocated video memory is not available.



Standard Features and Configurable Components (availability may vary by country)



Front View	Quantity Supported	Position	Controller
3.5-inch SATA Hard Drive	3	1, 2*, 3	SATA
Optical Drive Bay or Carrier for Hard Drive	1	2	SATA

External HDD can be connected through optional external ESATA port. 3 Drive maximum

NOTE: When ESATA is installed, either the 2nd HDD (if applicable) or ODD (if applicable) cannot be used.

# **Data Storage Drives**

#### 250-GB Hard Disk Drives

HP 250-GB SATA 3.0 Hard Disk Drive (3.5")

7,200 rpm, 8MB cache, 6.0 GB/s, NCQ, Smart IV

HP 250-GB SATA 3.0 Removable Hard Disk Drive (3.5")

7,200 rpm, 8MB cache, 6.0 GB/s, NCQ, Smart IV

#### 500-GB Hard Disk Drives

HP 500-GB SATA 3.0 Hard Disk Drive (3.5")

7,200 rpm, 16MB cache, 6.0 GB/s, NCQ, Smart IV

HP 500-GB SATA 3.0 Removable Hard Disk Drive (3.5")

7,200 rpm, 16MB cache, 6.0 GB/s, NCQ, Smart IV

#### 1-TB Hard Disk Drives

HP 1 TB SATA 3.0 Hard Disk Drive (3.5")

7,200 rpm, 16MB cache, 6.0 GB/s, NCQ, Smart IV

#### Solid State Drives (2.5" Drives use a 3.5" drive cage adapter)

HP 32-GB 2.5" SSD

HP 64-GB 2.5" SSD

HP 120-GB 2.5" SSD



<sup>\*</sup> For CRU Removable storage in lieu of ODD

### Standard Features and Configurable Components (availability may vary by country)

HP 128-GB 2.5" SSD

HP 160-GB 2.5" SSD

HP 256-GB 2.5" SSD

#### **Optical Disc Drives**

HP DVD-ROM Drive1

HP SuperMulti DVD Writer Drive<sup>2</sup>

HP Blu-ray Writer Drive<sup>3</sup>

- <sup>1</sup> For playing DVDs
- <sup>2</sup> For writing CDs and DVDs, video editing and authoring DVDs, Roxio Business Creator 10
- <sup>3</sup> For writing CDs and DVDs, video editing and authoring DVDs, Corel WinDVD 8

#### **Media Card Readers**

HP 22-n-1 Media Card Reader

### **Security Solutions and Capabilities**

Trusted Platform Module (TPM) 1.21

Stringent security (via BIOS)<sup>2</sup>

SATA port disablement (via BIOS)

Drive lock

**RAID** configurations

HP ProtectTools Security Software Suite

Serial, parallel, USB enable/disable (via BIOS)

Optional USB Port Disable at factory (user configurable via BIOS)

Power Configurable Serial Ports (COM 1, 2, 3 and 4) via the HP BIOS

Removable media write/boot control

Power-On password (via BIOS)

Setup password (via BIOS)

**HP Hood Sensor** 

TPM 1.2 Embedded Security Chip\* integrated with Broadcom NIC

HP ProtectTools Security Software Suite with BIOS Configuration (serial (all 4), parallel, USB enable / disable), Credential Manager, Smart Card Manager (sold separately)

Three (3) port 12 Volt USB + PWR Card (sold separately)

Two (2) port Power Configurable RS232 Serial Card COM 3 & 4 (sold separately)

Wall Mount (sold separately)

HP Desktop Security Lock Kit (lock and cable) (sold separately)

Security Cable with Kensington lock (sold separately)

HP Rear Port/Cable Control Cover (sold separately)

<sup>&</sup>lt;sup>2</sup> This setting is defaulted to disable, but when enabled, the PW jumper will not clear the BIOS pre-boot authentication passwords. **NOTE:** TPM module disabled where use is restricted by law; for example, Russia.



<sup>&</sup>lt;sup>1</sup> TPM module disabled where use is restricted by law; for example, Russia.

### Standard Features and Configurable Components (availability may vary by country)

### I/O Ports

**USB 2.0** Front: Two (2), covered

Rear: Five (5)

USB 24V One (1) 24V powered USB

Serial Two (2) RS-232 (power configurable) ports standard

Parallel One port available as an option\*
eSATA One port available as an option\*

**RS-232** Two (2) RS-232 powered configurable ports optional (for a total of 4\*)

USB+PWR 12V Two (2) USB+PWR 12V cards optional (three (3) 12 Volt USB+ PWR per card) for a total of 6\*

**PS/2** One (1) color-coded support for keyboard (purple)

One (1) color-coded support for mouse (green)

**RJ-11** One (1) RJ-11 Cash Drawer port

Video One (1) VGA

One (1) DisplayPort v1.1a

Provides integrated dual independent monitor support

**DVI output** Available via optional DisplayPort to DVI Adapter

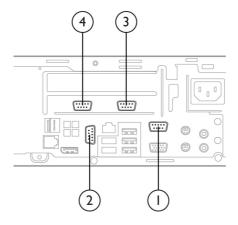
**Audio** Rear: Line input (supports microphone or line input) and line out

All ports are 3.5mm in diameter

NOTE: See Audio/Visual section for information on re-taskable audio ports

NIC One (1) Industry standard RJ-45 port accesses the integrated network interface controller

#### Serial Ports (Power Configurable in HP Bios) – detail



**1 and 2:** Powered Configurable serial port expansion card installation that supplies two additional serial ports (COM3 and COM4) **3 and 4:** Two Power Configurable serial ports, COM1 and COM 2, are standard on the POS System.

<sup>\*</sup>These options occupy slot openings so less slots will be available when the options are installed

Standard Features and Configurable Components (availability may vary by country)

Slots

**Full-Height** Total of Two (2) Full-Height Slots, with a **Choice of either**.

1.) PCI - Two (2) each: 4.2" full height, 6.6" length, 25W max. power

2.) PCIe x1 - Two (2) each: 4.2" full height, 6.6" length, 10W max. power

Half-Height Total of Two (2) Half-Height:

> PCI Express x1 - One (1) each: 2.5" low profile, 6.6" length, 10W max. power PCI Express x 16 - One (1) each: 2.5 low profile, 6.6" length, 25W max. power

**Bays** 

**External** 1 each 5.25", 5.7" depth

**Internal HDD** 2 each 3.5"

**Controllers** 

Hard drive SATA

Supports up to SATA 6.0 Gb/s

**SATA** interfaces One (1) SATA 2.0

Two (2) SATA 3.0

**Host SATA** Advanced Host Controller Interface (AHCI) Revision 1.2. The specification includes a description of the

hardware/software interface between system software and the host controller hardware

#### **Network Interface Connections**

Intel 82579LM (integrated) GbE Network Connection Intel PRO 1000 CT GbE NIC Card (PCIe x1) (optional)

**NOTE:** The integrated network connection is required to support Intel vPro Technology

#### **Communications**

HP WLAN NIC 802.11 a/b/g/n x1 PCle Card

2006 LSI PCIe x1 56K International SoftModem (optional)

Standard Features and Configurable Components (availability may vary by country)

# **Graphics**

Intel HD Graphics (integrated)

AMD FirePro 2270

NVIDIA Quadro NVS 300 Graphics (PCIe x16)

NVIDIA Quadro NVS 315 Graphics (PCIe x16)

HP DisplayPort to DVI-D Adapter

HP DisplayPort to HDMI Adapter

HP DisplayPort to VGA Adapter

#### Multi-Media

High Definition Audio (integrated) with Realtek ALC261 codec (all ports are stereo)

Line-out and Line-In rear Ports (3.5mm)

Internal Speaker (standard)

## **Input/Output Devices**

HP PS/2 Standard Keyboard

**HP USB Standard Keyboard** 

HP PS/2 Optical Mouse

**HP USB Optical Mouse** 

**HP USB Laser Mouse** 

# **Miscellaneous Devices and Configurations**

HP FireWire (IEEE 1394) PCIe x1 Card

**HP Parallel Port Adapter** 

HP eSATA Port Adapter

**HP Tower Stand** 

HP Rear Port/Cable Control Cover

rp5800 50C Thermal Kit

rp5800 PCI Riser Assembly

rp5800 PCIe Riser Assembly

Three (3) port 12 Volt USB + Pwr Card

Two (2) port RS232 Serial (power configurable) COM 3 & 4 port card



After-Market Options (availability may vary by region)

# **Communication Devices**

	Part #
Intel Gigabit CT Desktop NIC (PCIe x1)	FH969AA
Broadcom NetXtreme GbE Ethernet Plus NIC (PCIe x1)	FS215AA
HP Wireless 802.11 b/g/n NIC (PCIe x1)	FH971AA
Intel Ethernet I210-T1 GbE NIC	E0X95AA

#### **NOTE:**

The use of a discrete network interface connection card (wired or wireless) will disable the vPro Technology features.

# **Graphics Solutions**

	raitm
AMD FirePro 2270	D4S24AA
NVIDIA NVS 300 (512MB) PCIe x16	BV456AA
NVIDIA NVS 315 (1GB) PCIe x16	E1U66AA
HP DMS-59 to Dual DVI Adapter	
HP DMS-59 to Dual DisplayPort Adapter	XP688AA
HP DisplayPort Cable Kit	VN567AA
HP DisplayPort To Dual Link DVI-D Adapter	NR078AA
HP DisplayPort To DVI-D Adapter	FH973AA
HP DisplayPort to HDMI Adapter	BP937AA
HP DisplayPort to VGA Adapter	AS615AA

# **Hard Disk Storage Drives**

HP 500GB SATA (6.0Gb/s) Hard Disk Drive	QK554AA
HP 1TB SATA (6.0Gb/s) Hard Disk Drive	QK555AA
HP 128-GB Solid State Drive	QV063AA
HP eSATA Adapter	FH966AA
HP Removable SATA Hard Drive Enclosure (frame & carrier)	RY102AA
HP Removable SATA Hard Drive Enclosure (carrier only)	RY103AA



Part #

Part #

After-Market Options (availability may vary by region)

	Part #
HP PS/2 Standard Keyboard	DT527A
HP USB Standard Keyboard	DT528A
HP 2-port Powered Serial Port Card	QP906AA
HP 3-port 12 Volt Powered USB Port Card	QP905AA
HP USB and PS/2 Washable Keyboard and Mouse Kit	BU207AA
HP PS/2 Mouse	QY775AA
HP USB Mouse	QY777AA
HP rp5800 PCI Riser Assembly	QP907AA
HP rp5800 PCIe x1 Riser Assembly	QP908AA

# **System Memory**

	Part #
HP 2 GB DDR3-1600 MHz DIMM	B4U35AA
HP 4 GB DDR3-1600 MHz DIMM	B4U36AA
HP 8 GB DDR3-1600 MHz DIMM	B4U37AA

## **Multimedia Devices**

Part #
AR629AA
QS208AA
B4F70AA

# Removable Media Storage

HP 22-n-1 Media Card Reader	AR941AA

# **Security Devices**

	Part #
HP Chassis Security Kit	AR639AA
HP Business PC Security Lock	PV606AA
HP Wall Mount/Security Sleeve	VN570AA



Part #

After-Market Options (availability may vary by region)

# **Accessories**

	Part #
HP rp5800 Trim Bezel – with ODD Opening	QP910AA
HP Integrated Work Center Stand	GN783AA
HP Tower Stand	VN569AA
HP Parallel Port Adapter	KD061AA
HP FireWire (IEEE 1394) Card	PA997A
HP SuperSpeed USB 3.0 Card	BM867AA
HP Rear Port / Cable Control Cover	QP909AA

# **Retail Solutions Specific Accessories**

	Part #
HP Standard Duty Cash Drawer	QT457AA
HP Heavy Duty Cash Drawer	FK182AA
HP Till with Locking Cover	QT458AA
HP Flip-Top Cash Drawer	BW867AA
HP Flip-Top Till with Locking Cover	BZ335AA
HP Imaging Barcode Scanner	BW868AA
HP Linear Barcode Scanner	QY405AA
HP Presentation Barcode Scanner	QY439AA
HP POS Pole Display	FK225AA
HP Graphical Pole Display	QZ704AA
HP Mini MSR with Brackets	FK186AA
HP POS Keyboard without MSR	FK221AA
HP POS Keyboard with MSR	FK218AA
HP Powered USB Thermal Receipt Printer	FK224AA
HP Serial/USB Thermal Receipt Printer	BM476AA
HP Hybrid Printer with MICR	FK184AA
HP USB Y Cable (for Serial USB Receipt Printer)	BM477AA
HP Cable Pack for Dual Cash Drawers	QT538AA
HP L5006tm 15-inch LCD (SAW) Touchscreen Monitor	RB146AA
HP L5009tm 15-inch LCD (APR) Touchscreen Monitor	VK202AA
HP L1506x 15-inch LED Monitor (Non-Touchscreen)	LL543AA
HP L6010 10.4-inch Monitor (Non-Touchscreen)	A1X76AA
HP Dual Position Stand for L6010	A1X79AA
HP L6015tm 15-inch (PCAP) Touchscreen Monitor	A1X78AA
HP L6017tm 17-inch (PCAP) Touchscreen Monitor	A1X77AA
HP Height Adjusting Stand for L6015/17tm	A1X81AA
HP Retail Integrated Fingerprint Reader	QZ672AA
HP Retail Integrated Webcam	QZ673AA



# After-Market Options (availability may vary by region)

HP Retail Integrated Dual-Head MSR	QZ700AA
HP rp5800 Terminal Enclosure Assembly	QQ971AA
HP rp5800 Integration Tray Assembly	QQ972AA
HP Display Pole Mount Assembly	QQ973AA
HP Optional Display Arm Assembly	QQ974AA



### **Technical Specifications**

### **Weights & Dimensions**

(configured with 1 HDD & 1 ODD)

Chassis 3.95 x 13.3 x 14.9 in (H x W x D) 100 x 338 x 379 mm

System Volume 782.77 cu in

13.0 L

Tower Stand 1.1 x 7.0 x 7.9 in (H x W x D) 29 x 178 x 200 mm Packaging 9.0 x 19.7 x 23.4 in (H x W x D) 229 x 500 x 594 mm

System Weight\* 15.08 lb

6.84 kg

Shipping Weight\* 16.28 lb

7.34 kg

Max Supported Weight 77.0 lb (desktop orientation) 35.0 kg

#### Unit Environment and Operating Conditions

General Unit Operating Guidelines

- Keep the POS System away from excessive moisture, direct moisture and the extremes of heat and cold, to ensure that unit is operated within the specified operating range.
- Leave a 10.2-cm (4-in) clearance on front side and power supply side of the POS System to permit the required airflow.
- If within an enclosure, the front side should be 100% open. The clearance between the system and the cabinet must be at least 10 mm (0.4 inch) on the sides and top and at least 50-mm (2-inch) clearance in the rear with power supply venting area 100% open per the above bullet.
- Never restrict airflow into the POS System by blocking any vents or air intakes.
- Do not stack POS Systems on top of each other or place POS Systems so near each other that they are subject to each other's recirculated or preheated air.
- Occasionally clean the air vents on the front, back, and any other vented side of the POS System. Lint, dust and other foreign matter can block the vents and limit the airflow.

Temperature Range	Operating: 32° to 104° F (0° to 40° C)*	
	Non-operating: -22° to 149° F (-30° to 65° C)	
Relative Humidity	Operating: 10% to 90% (non-condensing at ambient)	
	Non-operating: 0% to 95% (non-condensing at ambient)	
Maximum Altitude	Operating: 10,000 ft (3048 m)	
(unpressurized)	Non-operating: 30,000 ft (9144 m)	

<sup>\*</sup> Operating temperature is de-rated 1.0 deg C per 300 m (1000 ft) to 3000 m (10,000 ft) above sea level, no direct sustained sunlight. Maximum rate of change is 10 deg C/Hr. The upper limit may be limited by the type and number of options installed.

NOTE: An optional thermal configuration is available to support 50C ambient temperatures. This is a factory configurable configuration only.



### **Technical Specifications**

Power Supply	240-watt – EPA90 power supply – Active PFC	
	*This power supply meets ENERGY STAR compliance in conjuncti	
	with a select range of processors and modules.	
Operating Voltage Range	90 to 264 VAC	
Rated Voltage Range	100 to 240VAC	
Rated Line Frequency	50/60 Hz	
Operating Line Frequency Range	47 – 63 Hz	
Rated Input Current	4A	
	Efficiency 87/90/87% at 20/50/100% load	
Power Supply Fan	80 mm variable speed fan	
ENERGY STAR Compliant	ENERGY STAR 5.0 compliant	
Power Cord Length	6.0ft (1.8 3m)	
Current Leakage (NFPA99)	< 275 μA	

#### **ROM BIOS Information**

Key features of the HP BIOS include:

- Deployment and manageability HP BIOS provides several technologies that help integrate the HP rp5800 Retail System into retail, such as PXE, remote configuration, remote control, and F10 Setup support for 12 languages.
- Select models feature either Intel Standard Manageability or vPro Technology.
- Stability HP BIOS supports the HP stable product roadmap by releasing only critical BIOS changes to the factory and advanced change notification.
- Computrace agent For tracking and tracing services, available in select countries, separate software and purchase of a subscription is required.
- Thermal and power management The HP BIOS provides and enables thermal and power management technologies so
  component temperatures are managed for high reliability and to assist in operating the HP rp5800 Retail System in any retail
  environment.
- Acoustic performance Industry leading acoustic emissions across the range of operating conditions.
- Serviceability HP BIOS provides diagnostic and detailed service information.
- Upgrades and recovery HP BIOS provides numerous ways to upgrade HP the HP rp5800 Retail Systems, including BIOS updates
  from within DOS (Flashbin), BIOS updates from within Windows (HPQFlash), HP Client Manager, and fail-safe recovery. In
  addition, the HP rp5800 Retail System BIOS Utilities tool enables replicated BIOS setup throughout the Enterprise; it is available
  from within the BIOS software and from the support website

#### Additional HP BIOS Features

- Power-On password Helps prevent an unauthorized user from powering on the system.
- Administrator password Also known as the setup password, this helps prevent unauthorized changes to the system
  configuration. If the administrator password is not known, the BIOS version cannot be changed and changes cannot be made to
  BIOS settings using F10 setup or under the OS.
- Advanced Configuration and Power Interface (ACPI) Represents a significant innovation in power and configuration
  management, allowing operating systems and applications to manage power based on activity and usage. HP rp5800 Retail
  Systems use ACPI to provide power conservation features.
- S5 Max Power Savings setting supports EU Lot6 requirement and allows the HP rp5800 Retail System to power down below 1W is S5 (when turned off). When S5 Max Power Savings feature is enabled power to slots is turned off along with WOL functionality.



### **Technical Specifications**

#### Other Features

- Advanced Configuration and Power Management Interface (ACPI). Allows the system to wake from a low power mode. Controls
  system power consumption, making it possible to place individual cards and peripherals in a low-power or powered-off state
  without affecting other elements of the system.
- System Management BIOS v2.6
- Intel Wired for Management support; industry wide initiative to make Intel architecture based Retail Systems, PCs, servers and mobile computers more inherently manageable out-of-the-box and over the network
- Dual State Power Button; acts as both an on/off button and a suspend-to-sleep button

## **Serviceability Features**

- Dual colored power LED on front of the HP rp5800 Retail System to indicate either normal or fault condition
- Indicator Lights on front of system:

Power / Diagnostic LED	Hard Drive LED
NIC Link LED	NIC Activity LED

- Diagnostic LED Explanation Table:
  - O Number of 1-second red LED blinks followed by a 2-second pause, then repeats:
    - 2 processor thermal protection activated
    - 3 processor not installed
    - 4 power supply failure
    - 5 memory error
    - 6 video error
    - 7 PCA failure (ROM detected failure prior to video)
    - 8 invalid ROM, bootblock recovery mode
    - 9 system not fetching code
    - 10 system hang while loading an option ROM
- System/Emergency ROM
- NIC Link and activity LED's on front bezel
- Flash ROM
- CMOS Battery Holder for easy replacement
- Flash Recovery with Video Configuration Record Software
- 5 Aux Power LED on System PCA
- Processor ZIF Socket for easy Upgrade
- Over-Temp Warning on Screen (Requires IM Agents)
- Clear Password Jumper
- DIMM Connectors for easy Upgrade
- Clear CMOS Button
- NIC LEDs (integrated) (Green & Amber) Rear
- Color coordinated cables and connectors
- Tool-less Hood Removal
- Front power button
- System memory can be upgraded without removing the system board or any internal components
- Tool-less Hard Drive, Optical Drive Removal

**NOTE:** thumb screw release mechanism is used with the Ultra-slim Desktop chassis cover.



Technical Specifications	
Additional Features	Description
Intel® Standard Manageability	<ul> <li>Requires the utilization of the integrated network connection</li> <li>Delivered with processors that are not part of the Intel Stable Intel Platform Program (SIPP)</li> <li>Intel Advanced Management Technology (AMT) v3.2</li> <li>Basic Retail SYSTEM management capabilities such as asset inventory, HW alerting, SOL/IDE-R, remote configuration, agent presence and system defense.</li> <li>DASH 1.1 compliance. Support for profile updates.</li> <li>Host VPN support for local management VPN tunneling</li> </ul>
	Intel Standard Manageability includes features of Intel Active Management Technology (Intel AMT). Intel AMT requires the Retail system to have an Intel AMT-enabled chipset, network hardware and software, as well as connection with a power source and a corporate network connection. Setup requires configuration by the purchaser and may require scripting with the management console or further integration into existing security frameworks to enable certain functionality. For more information, see <a href="http://www.intel.com/technology/platform-technology/intel-amt/">http://www.intel.com/technology/platform-technology/intel-amt/</a> .
DASH 1.1 support (Desktop and Mobile Architecture for System Hardware)	A standards initiative for representing out-of-band management capability for Retail Systems. It is a secure, web-services based successor to ASF.
ASF 2.0 support (Alert Standard Format)	Industry-standard specification for network alerting in operating system-absent environments
TXT (Trusted Execution Technology) and VT-d (Virtualized devices)	TXT allows for secure management (via TPM) and measured launch of VMM, as well as teardown of secrets in unexpected reset case. TXT support provided in select Intel processors  VT-d is a chipset technology that virtualizes directed I/O
	Together, TXT and VT-d may be used to support verified launch of a known trusted VMM that also may protect VMs from accessing each other's memory.
Computrace	Computrace agent support standard
Towerable Orientation	The chassis can be oriented as either a desktop or a tower.
	DPS Access through F10 Setup during Boot
	A diagnostic hard drive self test. It scans critical physical components and every sector of the hard drive for physical faults and then reports any faults to the user
Drive Protection System	Running independently of the operating system, it can be accessed through a Windows-based diagnostics utility or through the Retail System's setup procedure. It produces an evaluation on whether the hard drive is the source of the problem and needs to be replaced
	The system expands on the Self-Monitoring, Analysis, and Reporting Technology (SMART), a continuously running systems diagnostic that alerts the user to certain types of failures
SMART Technology (Self-Monitoring, Analysis and Reporting Technology)	Allows hard drives to monitor their own health and to raise flags if imminent failures were predicted
SMART I – Drive Failure Prediction	Predicts failures before they occur. Tracks fault prediction and failure indication parameters such as re-allocated sector count, spin retry count, calibration retry count



SMART II – Off-Line Data Collection

SMART III – Off-Line Read Scanning with

IOEDC: I/O Error Detection Circuitry

By avoiding actual hard drive failures, SMART hard drives act as "insurance" against

unplanned user downtime and potential data loss from hard drive failure

# **Technical Specifications**

**Detect Reallocation** 

Detects errors in Read/Write buffers on HDD cache RAM

SMART IV – End-to-End CRC for hard drives Interface in F10 setup provides confirmation of SMART IV support.



### **Technical Specifications - Audio**

# **High Definition Audio**

**Type** Integrated

HD Stereo Codec Realtek 2-channel ALC261 codec

**Audio I/O Ports** Rear Line-In/Microphone input (150-K ohm Input Impedance, function is configurable by audio

driver)

Rear Line-Out\* (190 ohms Output Impedance, expects at least a 10-K ohm load)

Line-in and Line-out, both on rear.
All ports are 3.5mm in diameter

Internal Speaker Amplifier 1.5W amplifier for the internal speaker only. External speakers must be powered externally. Rear

Line-in audio port is re-taskable as either Line-in or Microphone-In.

**Multi-streaming Capable** Multi-streaming can be enabled in the Realtek control panel to allow independent audio streams to

be sent to/from the front and rear jacks.

Sampling 8 kHz – 192 kHz

Wavetable Syntheses Yes – Uses OS soft wavetable

Yes

Yes

(software)

Analog Audio Yes

# of Channels on Line-Out

(mono/stereo)

Stereo (Left & Right channels)

Internal Speaker
External Speaker Jack

(Line-Out)



# **Technical Specifications - Communications**

### Intel 82579LM GbE Network Connection (integrated)

Connector RJ-45

System Interface Integrated on PCA

Controller Intel 82579LM gigabit platform LAN connect networking controller

**Memory** 24 KB FIFO packet buffer memory

**Data rates supported** 10/100/1000 Mbps

Compliance IEEE 802.1P, 802.1Q, 802.2, 802.3, 802.3 ab and 802.3u compliant

**Bus architecture** GLCI, LCI interface. Intel specific MAC to PHY interface

**Data transfer mode** At gigabit GLCI (Intel proprietary 802.3 series-based interface) is for Data, LCI (parallel bus) for MDIO.

at 10/100 LCI for both data and MDIO, GLCI is idle.

**Data rates supported** 10/100/1000 Mbps

Compliance IEEE 802.1P, 802.1Q, 802.2, 802.3, 802.3ab and 802.3u compliant

**Bus architecture** GLCI, LCI interface. Intel specific MAC to PHY interface

**Data transfer mode** At gigabit GLCI (Intel proprietary 802.3 series-based interface) is for Data, LCI (parallel bus) for MDIO,

at 10/100 LCI for both data and MDIO, GLCI is idle.

**Power requirement** Requires 3.3V,1.9/1.8V and 1.0V or just 3.3V with integrated regulators

Power consumption 1.3 Watts for 82567 whole LOM

ACBS Intel Auto Connect Battery Saving feature

**Boot ROM support** Yes

**Network transfer mode** Full-duplex

Half-duplex (not supported for the 1000BASE-T transceiver)

**Network transfer rate** 10BASE-T (half-duplex) 10 Mbps

10BASE-T (full-duplex)20 Mbps100BASE-TX (half-duplex)100 Mbps100BASE-TX (full-duplex)200 Mbps1000BASE-T (full-duplex)2000 Mbps

**Environmental** Operating Temperature: 32° to 131°F (0° to 55° C)

To 70° C for external regulator

Operating Humidity: 85% at 131° F (55° C)

**Management** WOL, auto MDI crossover, PXE, Muti-port teaming, RSS, Advanced cable diagnostic.

Alerting ASF 2.0 support, AMT 3.0 support

### **Technical Specifications - Communications**

### Intel Gigabit CT Desktop Network Interface Controller (AMO)

Connector RJ-45

System Interface PCI Express x1

Controller Intel WG82574L Gigabit Ethernet Controller

Memory Integrated Dual 48K configurable transmit receive FIFO Buffers

**Data rates supported** 10/100/1000 Mbps

Compliance IEEE 802.1P, 802,1Q, 802.2, 802.3, 802.3AB and 802.3u compliant, 802.3x flow control

**Bus architecture** PCI Express 1.0a

**Data path width** X1, 250 MB/s, Bi-directional interface

**Data transfer mode**Bus-master DMA

Hardware certifications FCC, B, CE, TUV- cTUVus Mark Canada and United States, TUV- GS Mark for European Union

Power requirement Aux 3.3V, 3.0 Watts in 1000base-T and 2.0 Watts in 100Base-T

**Boot ROM support** Yes

**Network Transfer Rate** 10BASE-T (half-duplex) 10 Mbps

10BASE-T (full-duplex)20 Mbps100BASE-TX (half-duplex)100 Mbps100BASE-TX (full-duplex)200 Mbps

1000BASE-T (full-duplex) 2000 Mbps (actual rate limited by PCI Bus)

**Environmental** Operating Temperature: 32° to 131°F (0° to 55° C)

Operating Humidity: 85% at 131° F (55° C)

**Dimensions** 4.75 x 2.25 x 0.8 in (12.1 x 5.7 x 2.0 cm)

Management WOL, PXE, DMI, WFM 2.0

# HP 802.11 b/g/n Wireless Network Connection

**Dimensions** (L  $\times$  H) 3.3  $\times$  4.7 in

8.5 x 12 cm

Weight 0.08 lbs

40 g

ControllerRalink RT2790System interfacePCI Express x1Network standard802.11 b/g/nFrequency band2.400 - 2.497 GHz

**Operating temperature** 14° to 149°F, operating (-10° to 65°C, operating)

**Storage temperature** -40° to 176°F, non-operating (-40° to 80°C, non-operating)

**Humidity** 10-90% operating

5-95% non-operating

Operating voltage 3.3V +/- 9%

12V +/- 8%

Power Consumption Platform/WLAN Mode Power Consumption

Maximum Power Consumption: 10 Watts



# **Technical Specifications - Communications**

	Transmit Only	4 Watts maximum averaged power over 1 second
	Transmit Packet or Active Scanning	1000 mA peak current for 100 microseconds or longer
	Receive Only Mode or Idle without IEEE PSP mode enabled	3 Watts maximum averaged over 1 second
	Idle, with IEEE PSP mode enabled	1.0 Watts maximum averaged over 1 second
	Transmit Disabled (turned off in software)	50 mW maximum, averaged over 1 second
	Platform in S3 or S4 (power removed from Low Profile PCI Express Card)	5 mW maximum, averaged over 1 second
Output Power	802.11b mode	+19 dBm +/- 1.0 dB maximum
(approximate)	802.11g mode	+17 dBm +/- 1.0 dB maximum
	EWC mode	+17 dBm +/- 1.0 dB maximum (total power in all transmit chains)

Receive Sensitivity	Mode	Data Rate	Sensitivity
	802.11b	1 Mbps	-94 dBm
	802.11b	11 Mbps	-85 dBm
	802.11g	6 Mbps	-91 dBm
	802.11g	18 Mbps	-85 dBm
	802.11g	48 Mbps	-75 dBm
	802.11g	54 Mbps	-72 dBm
	EWC (2.4 GHz)	6.5 Mbps	-87 dBm
	EWC (2.4 GHz)	54 Mbps	-82 dBm
	EWC (2.4 GHz)	81 Mbps	-78 dBm
	EWC (2.4 GHz)	162 Mbps	-74 dBm
	EWC (2.4 GHz)	270 Mbps	-68 dBm
	EWC (2.4 GHz)	300 Mbps	-64 dBm

Data Transfer Rate	Data Rate (MCS)	Minimum Throughput
	1 Mbps (802.11 b)	700 kbps
	2 Mbps (802.11 b)	1.4 Mbps
	5.5 Mbps (802.11 b)	3.5 Mbps
	11 Mbps (802.11 b)	5.9 Mbps
	12 Mbps (802.11 g)	6 Mbps
	18 Mbps (802.11 g)	9 Mbps
	24 Mbps (802.11 g)	12 Mbps
	36 Mbps (802.11 g)	18 Mbps
	48 Mbps (802.11 g)	21 Mbps
	54 Mbps (802.11 g)	22.5 Mbps
	6.5 Mbps (20 MHz EWC)	4.5 Mbps
	13 Mbps (20 MHz EWC)	9 Mbps
	19.5 Mbps (20 MHz EWC)	13.5 Mbps



# **Technical Specifications - Communications**

26 Mbps (20 MHz EWC)	18 Mbps
39 Mbps (20 MHz EWC)	27 Mbps
52 Mbps (20 MHz EWC)	36 Mbps
58.5 Mbps (20 MHz EWC)	40 Mbps
65 Mbps (20 MHz EWC)	45 Mbps
78 Mbps (20 MHz EWC)	54 Mbps
104 Mbps (20 MHz EWC)	72 Mbps
117 Mbps (20 MHz EWC)	81 Mbps
130 Mbps (20 MHz EWC)	91 Mbps
13.5 Mbps (40 MHz EWC)	8 Mbps
27 Mbps (40 MHz EWC)	16 Mbps
40.5 Mbps (40 MHz EWC)	24 Mbps
54 Mbps (40 MHz EWC)	32 Mbps
81 Mbps (40 MHz EWC)	48 Mbps
108 Mbps (40 MHz EWC)	64 Mbps
121.5 Mbps (40 MHz EWC)	72 Mbps
135 Mbps (40 MHz EWC)	81 Mbps

Security IEEE and WiFi compliant 64 / 128 bit WEP encryption

AES: CCM

802.1x authentication

WPA: 802.1x. WPA-PSK and TKIP

WPA2 certification IEEE 802.11i

Cisco Certified Extensions, all versions through V5

Antenna HP part number 497792-001

**Certifications** Wi-Fi certified

Certifications for use by

country

United States, Canada, Peru, Taiwan



### **Technical Specifications - Graphics**

## Intel HD Graphics (integrated)

**3D/2D Controller** Microsoft DirectX 10.1 based with support for Pixel Shader 4.1

VGA Controller Integrated

DisplayPort v1.1a; integrated, multimode capable; supports HDCP and audio over DisplayPort

Bus TypePCI Express x16RAMDACIntegrated, 350 MHz

**Memory** Graphics memory is shared with system memory. Graphics memory usage varies depending on the

amount of system memory installed, BIOS settings, operating system, and system load. 32 MB is pre-allocated for graphics use at system boot time. Additional memory can be allocated at boot time by the BIOS for PAVP (Protected Audio Video Playback) support for playback of protected video

content.

Additional memory is allocated for graphics as needed using Intel's Dynamic Video Memory Technology (DVMT), to provide an optimal balance between graphics and system memory use.

**HW Video Decode** Hardware Accelerated decode for MPEG2 encrypted video; support for PAVP

Maximum Color Depth 32 bits/pixel

Maximum Vertical Refresh Rate 85 Hz at up to 1920x1440, 75 Hz at 2048x1536. Varies with mode and configuration. See table

below.

Multi-display Support Integrated dual independent monitor support facilitated via one VGA port and one DisplayPort v1.1a

integrated on the back plane of the system board and presented as part of the rear I/O set of interfaces. Support for DVI, HDMI, dual link DVI or second VGA monitor provided by optional HP

DisplayPort adapters.

The system can support greater than two monitors with the addition of an optional discrete graphics

card. Both integrated graphics and discrete graphics can be utilized simultaneously.

**Graphics/Video API Support** Microsoft DirectX 10.1, OpenGL 3.0

Resolutions Supported Maximum Refresh Rate

Resolution	<b>Analog Connection</b>	<b>Digital Connection</b>
640x480	85	60
800x600	85	60
1024x768	85	60
1280x720	85	60
1280x1024	85	60
1440x900	75	60
1600x1200	85	60
1680x1050	75	60
1920x1080	85	60-R
1920x1200	85	60-R
1920x1440	85	N/A
2048x1536	75	N/A
2560x1600	N/A	60*

<sup>\*</sup> Only supported when using a DisplayPort connection



### **Technical Specifications - Graphics**

#### NOTE:

Other resolutions may be available but are not recommended as they may not have been tested and qualified by HP

#### NOTE:

60-R denotes reduced blanking timings are used on single-link DVI connections and may be used with other digital connections

### **NVIDIA NVS 300 PCIe Graphics Card**

**Form Factor** Dimensions Low-profile, 2.586 x 5.7 in (6.57 x 14.48 cm

**Graphics Controller** Nvidia GT218 GPU

PCle x16 **Bus Type** Memory **512 MB DDR3 DMS-59 Connector Connectors** 

**Board Display Options** Supports two displays via included DMS-59 to dual VGA cable or 2 DVI monitors via optional DMS-59

to dual single-link DVI-I connectors cable kit part number: DL139A

**Multi-monitor support** Dual analog or digital (Single Link DVI) monitors (DVI support requires optional DVI cable kit DL139A)

**Supported Graphics APIs** OpenGL 3.3 support in hardware for optimal performance with OpenGL applications DirectX 10.1 support in hardware for optimal performance in DX10 applications

**Analog Connection Digital Connection** Resolution 640x480 85 60 85 800x600 60 1024x768 85 60 85 1280x720 60 1280x1024 85 60 1440x900 75 60 1600x1200 85 60 1680x1050 75 60 1920x1080 85 60-R 1920x1200 85 60-R 85 N/A

#### **NOTE:**

2048x1536

1920x1440

60-R denotes reduced blanking timings are used on single-link DVI connections and may be used with other digital connections.

75



N/A

### **Technical Specifications - Graphics**

## **NVIDIA NVS 315 PCIe Graphics Card**

**Form Factor** Low Profile: 2.713 × 6.15 in

**Graphics Controller NVIDIA® NVS 315** 

**Bus Type** PCle x16

**512 MB DDR3** Memory

**DMS-59 Connector Connectors** 

**Display Max. Resolution** Up to 2048 x 1536 VGA; 1920 x 1200 DVI; 2560 x 1600 DisplayPort

**Display Output** Up to 2 displays in the following configurations

• Dual DVI:

O Drives two DVI displays using optional HP DMS59 DVI Dual-head Connector Cable **DL139A** 

Dual DisplayPort:

O Drives two DisplayPort using optional HP DMS-59 to Dual DisplayPort kit XP688AA

Dual VGA:

O Drives two analog using the included HP DMS-59 to Dual VGA Cable

#### Supported Display Resolutions NOTE: Other resolutions may be available but are not recommended as the may not have been and Refresh Rates tested and qualified by HP.

Resolution	Analog Connection	<b>Digital Connection</b>
640x480	85	60
720x480	85	60
720x576	85	60
800x600	85	60
1024x768	85	60
1280x720	85	60
1280x768	85	60
1280x1024	85	60
1440x900	75	60
1600x1024	85	60
1600x1200	85	60
1680x1050	75	60
1920x1080	85	60-R
1920x1200	85	60-R
1920x1440	85	N/A
2048x1536	75	N/A
2560x1440	N/A	60*
2560x1600	N/A	60*
	* D	isplay Port Only



### **Technical Specifications - Graphics**

### AMD FirePro 2270 512MB Graphics Card

**Form Factor** Low Profile, Half Length, 2.3" x 6.6"

**Graphics Controller** AMD FirePro™ 2270 Professional Graphics

Bus Type PCI Express™ x16 Generation 2.0

Memory 512MB DDR3

**Connectors** DMS-59 connector to support breakout cables for dual DisplayPort, DVI and VGA output.

DMS-59 to VGA adapter included.

(Dual Display Port and Dual DVI adapters sold separately)

Maximum Resolution Digital 2560x1600 (DisplayPort)

Analog 1920x1200 (DVI 60 Hz/ VGA 75Hz)

**RAMDAC** 400 MHz DAC, 10-bit per channel

**Display Output** Power two 30" high resolution displays

Supported Graphics APIs DirectX 11 and OpenGL 4.0

### **HP DisplayPort to DVI-D Adapter**

**Connectors** DisplayPort and DVI-D single link connector

Adapter length7.5 in (19.0 cm)Adapter weight.10 lbs (.05 kg)

# **HP DisplayPort to VGA Adapter**

**Connectors** DisplayPort and VGA connector

Adapter length8 in (20 cm)Adapter weight.1 lbs (.06 kg)

Max. vertical refresh rate 85 Hz

**Display support** 162 MHz RAMDAC **Display max resolution** 1600x1200

Resolutions Supported Resolution Max refresh rate

640x480	85
800x600	85
1024x768	85
1280x720	85
1280x1024	85
1440x900	75
1600x1200	60
1680x1050	60
1920x1080	60-R
1920x1200	60-R



# **Technical Specifications - Graphics**

#### **NOTE:**

Other resolutions may be available but are not recommended as they may not have been tested and qualified by HP. Using the HP DisplayPort to VGA Adapter may require an update to the graphics driver installed on your system. To install the most up-to-date graphics driver go to: www.hp.com.

#### **NOTE:**

60-R denotes reduced blanking timings are used. Not all monitors support reduced blanking timing.



### **Technical Specifications - Data Storage Drives**

#### Introduction:

HP Serial Advanced Technology Attachment (SATA) Hard Drives maximize the performance of HP Retail Systems by providing the technologies to meet your increasing storage demands with high-capacity drives offering superior reliability and performance.

SATA provides faster data transfer speeds, better system cooling airflow, more bandwidth, more headroom for speed increases in future generations and better data integrity. A next-generation technology, the SATA interface connects hard drives to the Retail System platform enabling easy aggregation of multiple hard drives into a single Retail System. This offers you the additional benefits of dedicated bandwidth, the ability to more easily identify device failures and scalability. The HP rp5800 Retail System supports the latest SATA 6.0Gb/s specification.

#### **HP Drive Lock**

HP Serial ATA Hard Drives offer enhanced security via a new Drive Lock. When enabled, this ATA security feature set prevents software access to user data on the drive until one or two user-defined passwords are provided.

#### **SMART IV Technology**

Self Monitoring Analysis and Reporting Technology (SMART) hard drive technology allows hard drives to monitor their own health and to raise flags if imminent failures are predicted. If the drive determines that a failure is imminent, the SMART hard drive technology enables the intelligent manageability or management software to generate a fault alert. While the current versions of SMART hard drives do a good job monitoring the data on the hard drive media, the ever increasing emphasis on reliability and quality has promoted HP to implement SMART IV technology which constantly checks that the data flow from host interface to media and media to host interface is not compromised. This is accomplished by inserting a 2 byte parity code into every 512 byte block in the data path of the hard drive's Cache RAM. This unique parity checking performed by HP's SMART IV technology hard drives, allows for more complete error detection coverage encompassing the entire data path between the host and the hard drive.

Smart IV is also known as IOEDC: I/O Error Detection Code.

#### **Native Command Queuing**

NCQ or Native Command Queuing is a SATA protocol extension that allows the hard drive to have several write or read commands outstanding at the same time. In contrast, normal non-queued operation requires each command to be completed before the next command is issued by the host system. Queuing allows the drive to complete the commands in the order that allows for best overall throughput. It also involves an advanced method of transferring data to or from the host, called First Party Direct Memory Access (FPDMA), which allows the hard drive and the host controller to manage the data transfers for multiple outstanding commands, without involving the host processor. NCQ can contribute to better performance but the results are dependent on many factors, including the access patterns of the various applications and operating system functions that are initiating drive accesses. Enabling NCQ features in the hard drive requires AHCI support from the host system BIOS, controller, and driver. AHCI support is typically implemented in RAID configurations.

**NOTE:** GB = 1 billion bytes. Actual available capacity is less.



## **Technical Specifications - Data Storage Drives**

### **HP Solid State Drives**

**Unformatted Capacities** 128-GB and 256-GB

Architecture Multi Level Cell (MLC) NAND Flash with wear leveling 10 channel controller

Interface Serial ATA (SATA)

**Dimensions** (W x H x D) 2.74 x 0.37 x 4 in/6.98 x 0.95 x 10.2 cm

**Weight** 0.18 lb/80 g

**Bandwidth Performance** Sustained Sequential Read: Up to 250 MB/s

Sustained Sequential Write: Up to 70 MB/s
Random Read: Up to 35K IOPs
Random Write: Up to 6.6K IOPs

**Latency** Read: 65-ms

Write: 85-ms

**Power DC power requirement:** 5 VDC 5%-100 mV ripple p-p

**Total power consumption:** 0.15W (active); 0.075W (idle)

**Useful Drive Life** 35TB written, up to 20GB/day for 5 years

**Environmental Operating Temperature:** 32° to 158° F (0° to 70° C)

(all conditions, non-condensing) **Relative Humidity:** 5% to 95%

Maximum Wet Bulb 84° F (29° C)

**Temperature** (operating):

**Shock:** 1,500 G/0.5-ms

#### NOTE:

For solid state disk drives, GB means 1 billion bytes. 16GB is the unformatted capacity of this drive before a portion of the drive is reserved for flash management features. Actual capacity varies by content and will be less than 15.8GB.

## HP 250-GB Hard Disk Drive (3.5")

**Capacity** 250,059,350,016 bytes

**Rotational Speed** 7,200 rpm

Interface Serial ATA (SATA) 3.0

Synchronous Transfer Rate

(maximum)

Buffer Size 8 MB

**Logical Blocks** 488,397,168

Seek Time (typical reads, includes controller overhead, including settling)

Single Track: 1.0 ms

Average: 8.5 ms

Full-Stroke: 18 ms

Up to 6 GB/s

**Height** (nominal) 1 in/2.54 cm

Width (nominal) Media diameter: 3.5 in/8.89 cm

Physical size: 4 in/10.2 cm

**Operating Temperature** 41° to 131° F (5° to 55° C)



### **Technical Specifications - Data Storage Drives**

### HP 500-GB Hard Disk Drive (3.5")

**Capacity** 500,107,862,016 bytes

**Rotational Speed** 7,200 rpm

Interface Serial ATA (SATA) 3.0

**Synchronous Transfer Rate** 

(maximum)

Up to 6 GB/s

Buffer Size 16 MB
Logical Blocks 976,773,168

Seek Time (typical reads, includes controller overhead, including settling)

Single Track: 2.0 ms

Average: 11 ms

Full-Stroke: 21 ms

Height (nominal) 1 in/2.54 cm

Width (nominal) Media diameter: 3.5 in/8.89 cm

Physical size: 4 in/10.2 cm

**Operating Temperature** 41° to 131° F

5° to 55° C

### HP 1-TB Hard Disk Drive (3.5")

Capacity 1,000,xxxxx bytes

**Rotational Speed** 7,200 rpm

Interface Serial ATA (SATA) 3.0

**Synchronous Transfer Rate** 

(maximum)

Up to 6 GB/s

**Buffer Size** 16 MB

**Logical Blocks** 976,773,168

Seek Time (typical reads, includes controller overhead, including settling)

Single Track: 2.0 ms

Average: 11 ms

Full-Stroke: 21 ms

**Height** (nominal) 1 in/2.54 cm

**Width** (nominal) Media diameter: 3.5 in/8.89 cm

Physical size: 4 in/10.2 cm

**Operating Temperature** 41° to 131° F

5° to 55° C



# Technical Specifications – Optical Drives and Storage

## **HP Blu-ray Writer Drive**

**Height** 5.25-inch, half-height, tray-load

**Orientation** Either horizontal or vertical

Interface type SATA/ATAPI

**Disc capacity** 128 GB QL, 100 GB TL, 50 GB DL or 25 GB standard

 Dimensions
 5.9 x 1.7 x 7.5 in

 (W x H x D)
 15.0 x 4.4 x 19.0 cm

Weight 2.0 lb (max) 907g

(IIIdX)	307 g		
Write Speeds		Single-layer	Double-layer
	BD-R	2x, 4x CLV, 6x CAV	2x, 4x CLV, 6x PCAV
	BD-RE	2.3x	2x CLV
	DVD-R	2x, 4x CLV, 8x ZCLV, 8x, 12x PCAV, 16x CAV	2x, 4x CLV, 8x PCAV
	DVD-RW	1x, 2x, 4x, 6x CLV	Not supported
	DVD+R	2.4x, 4x CLV, 8x ZCLV, 8x, 12x PCAV, 16x CAV	2.4x, 4x CLV, 8x PCAV
	DVD+RW	2.4x, 4x, 6x CLV, 8x ZCLV	Not supported
	DVD-RAM	2x, 3x, 5x CLV	
	CD-R	8x,16x CLV, 24x, 32x PCAV, 40x CAV	
	CD-RW	4x, 10x, 16x CLV, 24x ZCLV	

Read Speeds		Single-layer	Double-layer
	BD-ROM	8x CAV	8x CAV
	BD-R	8x CAV	8x CAV
	BD-RE (SL/DL)	6x CAV	6x CAV
	DVD-ROM	16x CAV	8x CAV
	DVD-R	16x CAV	8x CAV

 DVD-R
 16x CAV
 8x CAV

 DVD-RW
 10x CAV
 Not support

 DVD+R
 16x CAV
 8x CAV

**DVD+RW** 10x CAV Not support

**BDMV** (AACS Compliant Disc) 8x CAV



### Technical Specifications – Optical Drives and Storage

**DVD-RAM** 2x, 3x, 5x CLV

**DVD-Video** (CSS Compliant 8x CAV

Disc)

CD-R/RW/ROM 40x / 40x / 40x CAV

CD-DA (DAE) 32x CAV

80 mm CD 11.5x CAV

**Sustained Transfer rate BD-ROM** 35.977 MB/s (8x) max.

> **DVD-ROM** 22.16 MB/s (16x) max.

> CD-ROM 6,000 KB/s (40x) max.

**Buffer Transfer Rates** 1.5Gbps bits/s (10b side)

1.2Gbps bits/s (8b side)

Multimedia MPC-3 compliant Yes

**Access times** Random DVD: < 140 ms (typical), CD: < 125 ms (typical)

(typical reads, including setting)

**Full Stroke** DVD: < 250 ms (seek), CD: < 210 ms (seek)

**Power** Source SATA DC power receptacle

> **DC Power Requirement** 5 VDC ± 5%-100 mV ripple p-p

> > 12 VDC ± 5%-200 mV ripple p-p

**DC Current** 5 VDC -1000 mA typical, 1600 mA maximum

86° F (30° C)

12 VDC -600 mA typical, 1400 mA maximum

**Environmental Temperature** (operating) 41° to 122° F (5° to 50° C)

(all conditions **Relative Humidity** (operating)

10% to 90% non-condensing)

**Maximum Wet Bulb** 

**Temperature** (operating)

# **HP SuperMulti DVD Writer Drive**

Height 5.25-inch, half-height, tray-load

Orientation Either horizontal or vertical

SATA/ATAPI Interface type

Disc capacity 8.5 GB DL or 4.7 GB standard

**Dimensions** (W  $\times$  H  $\times$  D) 5.9 x 1.7 x 8.0 in (15.0 x 4.4 x 20.3 cm)

Weight (max) 2.6 lb (1.2 kg)

Write speeds **DVD-RAM** Up to 5X



### Technical Specifications – Optical Drives and Storage

DVD+R	Up to 16X
DVD+RW	Up to 8X
DVD+R DL	Up to 8X
DVD-R DL	Up to 8X
DVD-R	Up to 16X
DVD-RW	Up to 6X
CD-R	Up to 40X
CD-RW	Up to 24X
DVD-RAM	Up to 12X

Read speeds DVD-RAM Up to 12X

DVD+RW, DVD-RW, DVD+R DL, Up to 8X

**DVD-R DL** 

DVD-ROM DL Up to 8X

DVD-ROM, DVD+R, Up to 16X

DVD-R

CD-ROM, CD-R Up to 40X
CD-RW Up to 32X

**Access time** 

(typical reads, including

settling)

Random

DVD: < 140 ms (typical), CD: < 125 ms (typical)

Full Stroke DVD: < 250 ms (seek), CD: < 210 ms (seek)

**Power** Source SATA DC power receptacle

**DC Power Requirement** 5 VDC ± 5%-100 mV ripple p-p

12 VDC ± 5%-200 mV ripple p-p

**DC Current** 5 VDC (< 1000 mA typical, 1600 mA maximum)

12 VDC (< 600 mA typical, 1400 mA maximum)

**Environmental conditions** (operating - non-condensing)

Temperature

41° to 122° F (5° to 50° C)

**Relative Humidity** 10% to 90%

Maximum Wet Bulb

Either horizontal or vertical

86° F (30° C)

Temperature

### **HP DVD-ROM Drive**

**Height** 5.25-inch, half-height, tray-load



Orientation

### Technical Specifications – Optical Drives and Storage

SATA/ATAPI Interface type

Disc capacity Single layer: Up to 4.7 GB (6 times capacity of CD-ROM)

Double layer: Up to 8.5 GB (12 times capacity of CD-ROM)

**Dimensions** (W x H x D) 5.9 x 1.7 x 8.0 in (15.0 x 4.4 x 20.3 cm)

Weight (max) 2.6 lb (1.2 kg)

**Read speeds** DVD+R/-R/+RW/ Up to 8X

CD-RW

-RW/+R DL /-R DL

**DVD-ROM** Up to 16X **DVD-RAM** Up to 5X CD-ROM, CD-R Up to 40X

Removable Storage - Media **Compatibility - DVD-ROM** 

Media	Read	Write
CD-ROM	Yes	No
CD-R	Yes	No
CD-RW	Yes	No
DVD-ROM	Yes	No
DVD-ROM DL	Yes	No
DVD-RAM	Yes	No
DVD+R	Yes	No
DVD+R DL	Yes	No
DVD+RW	Yes	No
DVD-R	Yes	No
DVD-RW	Yes	No
DVD-R DL	Yes	No

Up to 32X

**Access times** 

DVD: < 140 ms (typical), CD: < 125 ms (typical) Random (typical reads, including setting)

**Full Stroke** DVD: < 250 ms (seek), CD: < 210 ms (seek)

**Cache Buffer** 2 MB (minimum)

**Data Transfer Modes** ATA PIO mode 4 (16.7 MB/s); ATA Multi-word DMA mode 2 (16.7

MB/s); ATA UltraDMA Mode 3 (44.4 MB/s -default)

Source SATA DC power receptacle Power

> **DC Power Requirement** 5 VDC ± 5%-100 mV ripple p-p

> > 12 VDC ± 5%-200 mV ripple p-p



Technical Specifications – Optical Drives and Storage

**DC Current** 5 VDC - <1000 mA typical, < 1600 mA maximum

12 VDC -< 600 mA typical, < 1400 mA maximum

**Environmental Temperature** 41° to 122° F (5° to 50° C)

(all conditions non-condensing) Relative Humidity 10% to 90%

Maximum Wet Bulb 86° F (30° C)

Temperature

#### HP 22-n-1 Media Card Reader

**USB Interface** USB 2.0 High-speed interface

**NOTE:** 

Requires the USB cable to be connected to the internal USB 2.0 port or a USB 2.0 PCI card.

**Advance protocol support** Supports hardware ECC (Error Correction Code) function

Supports hardware CRC (Cyclic Redundancy Check) function

Supports MS 4-bit parallel transfer mode

Supports MS-PRO 4-bit parallel transfer mode

Supports MS PRO-HG Duo 4-bit parallel transfer mode

Supports SD 4-bit parallel transfer mode

Supports high-speed 50Mhz SD 4-bit card (version 2.0)

Supports high-speed 52Mhz MultiMediaCard 8-bit card (version 4.2)

Supports CF v4.0 with PIO mode 6 and Ultra DMA mode

Supported media type CompactFlash Type I

CompactFlash Type II

Microdrive

MultiMediaCard

Reduced Size MultiMediaCard (RS MultiMediaCard)

MultiMediaCard 4.2 (MultiMediaCard Plus, including MultiMediaCard Plus HC)

Reduced Size MultiMediaCard 4.2 (MultiMediaCard Mobile, including MultiMediaCard Mobile HC)

Secure Digital Card (SD)

Secure Digital High Capacity (SDHC)

miniSD

miniSD High Capacity



### Technical Specifications – Optical Drives and Storage

Micro SD (T-Flash)

Micro SD HC

**Memory Stick** 

Memory Stick Select

Memory Stick Duo (MS Duo)

Memory Stick PRO (MS PRO)

Memory Stick PRO Duo (MS PRO Duo)

Memory Stick PRO-HG Duo

MagicGate Memory Stick (MG)

MagicGate Memory Stick Duo

**Picture Card** 

Supported media type with card adapter

Memory Stick Micro (M2)

MultiMediaCard Micro



Technical Specifications - Input/Output Devices

### **HP USB Standard Keyboard**

Physical characteristics Keys 104, 105, 106, 107, 109 layout (depending upon country)

**Dimensions** 18.0 x 6.4 x 0.98 in

(L x W x H) 45.8 x 16.3 x 2.5 cm

Weight 2 lb

0.9 kg

Electrical Operating voltage  $+ 5VDC \pm 5\%$ 

**Power consumption** 50-mA maximum (with three LEDs ON)

System interface USB Type A plug connector

**ESD** CE level 4, 15-kV air discharge

**EMI - RFI** Conforms to FCC rules for a Class B computing device

Microsoft® PC 99 - 2001 Functionally compliant

**Mechanical Languages** 38 available

**Keycaps** Low-profile design

**Switch actuation** 55-g nominal peak force with tactile feedback

**Switch life** 20 million keystrokes (using Hasco modified tester)

**Switch type** Contamination-resistant switch membrane

**Key-leveling mechanisms** For all double-wide and greater-length keys

Cable length 6 ft (1.8 m)

Microsoft PC 99 - 2001 Mechanically compliant

**Acoustics** 43-dBA maximum sound pressure level

**Environmental Operating temperature** 50° to 122° F (10° to 50° C)

Non-operating temperature -22° to 140° F (-30° to 60° C)

**Operating humidity** 10% to 90% (non-condensing at ambient)

**Non-operating humidity** 20% to 80% (non-condensing at ambient)

**Operating shock** 40 g, six surfaces

Non-operating shock 80 g, six surfaces

**Operating vibration** 2-g peak acceleration

**Non-operating vibration** 4-g peak acceleration

**Drop** (out of box) 26 in (66 cm) on carpet, six-drop sequence

Technical Specifications - Input/Output Devices

**Drop** (in box) 42 in (107 cm) on concrete, 16-drop sequence

**Approvals** UL, CSA, FCC, CE Mark, TUV, TUV GS, VCCI, BSMI, C-Tick, MIC

**Ergonomic compliance** ANSI HFS 100, ISO 9241-4, and TUVGS

**Kit contents Keyboard** Installation Guide

Warranty Card Safety and Comfort Guide

**HP PS/2 Standard Keyboard** 

Physical characteristics Keys 104, 105, 106, 107, 109 layout (depending upon country)

**Dimensions** 18.0 x 6.4 x 0.98 in (45.8 x 16.3 x 2.5 cm)

(L x W x H)

Weight 2 lb (0.9 kg) minimum

Electrical Operating voltage  $\pm 5$ VDC  $\pm 5$ %

**Power consumption** 50-mA maximum (with three LEDs ON)

**System interface** PS/2 6-pin mini din connector

**ESD** CE level 4, 15-kV air discharge

**EMI - RFI** Conforms to FCC rules for a Class B computing device

Microsoft® PC 99 - 2001 Functionally compliant

**Mechanical** Languages 38 available

Keycaps Low-profile design

**Switch actuation** 55-g nominal peak force with tactile feedback

**Switch life** 20 million keystrokes (using Hasco modified tester)

**Switch type** Contamination-resistant switch membrane

**Key-leveling mechanisms** For all double-wide and greater-length keys

**Cable length** 6 ft

1.8 m

Microsoft PC 99 - 2001 Mechanically compliant

**Acoustics** 43-dBA maximum sound pressure level

**Environmental Operating temperature** 50° to 122° F (10° to 50° C)

Non-operating temperature -22° to 140° F (-30° to 60° C)

**Operating humidity** 10% to 90% (non-condensing at ambient)



Technical Specifications - Input/Output Devices

**Non-operating humidity** 20% to 80% (non-condensing at ambient)

**Operating shock** 40 g, six surfaces

**Non-operating shock** 80 g, six surfaces

**Operating vibration** 2-g peak acceleration

**Non-operating vibration** 4-g peak acceleration

**Drop** (out of box) 26 in (66 cm) on carpet, six-drop sequence

**Drop** (in box) 42 in (107 cm) on concrete, 16-drop sequence

**Approvals** UL, CSA, FCC, CE Mark, TUV, TUV GS, VCCI, BSMI, C-Tick, MIC

**Ergonomic compliance** ANSI HFS 100, ISO 9241-4, and TUVGS

### **HP USB & PS2 Washable Keyboard**

**Physical characteristics** Keys 104, 105, 106, 107, 109 layout (depending upon country)

 Dimensions
 18.0 x 6.4 x 0.98 in

 (L x W x H)
 45.8 x 16.3 x 2.5 cm

Weight 2 lb (0.9 kg) minimum

Electrical Operating voltage + 5VDC ±5%

**Power consumption** 50-mA maximum (with three LEDs ON)

System interface USB Type A plug connector

**ESD** CE level 4, 15-kV air discharge

**EMI - RFI** Conforms to FCC rules for a Class B computing device

Microsoft® PC 99 - 2001 Functionally compliant

Mechanical Keycaps Stepped -profile design

**Switch actuation** 55-g nominal peak force with tactile feedback

**Switch life** 20 million keystrokes

**Switch type** Contamination-resistant switch membrane

**Key-leveling mechanisms** For all double-wide and greater-length keys

Cable length 7 ft

2.2 m

Microsoft PC 99 - 2001 Mechanically compliant

**Acoustics** 43-dBA maximum sound pressure level

**Environmental Operating temperature** 50° to 122° F



Technical Specifications - Input/Output Devices

10° to 50° C

Non-operating temperature -4° to 149° F

-20° to 65° C

**Operating humidity** 10% to 95% (non-condensing at ambient)

**Non-operating humidity** 0% to 95% (non-condensing at ambient)

**Operating shock** 40 g, six surfaces

Non-operating shock 80 g, six surfaces

**Operating vibration** 2-g peak acceleration

**Non-operating vibration** 4-g peak acceleration

**Drop** (out of box) 26 in (66 cm) on carpet, six-drop sequence

**Drop** (in box) 42 in (107 cm) on concrete, 16-drop sequence

**Approvals** UL, cUL, FCC, CE, TUV GS, VCCI, BSMI, C-Tick, KCC, USB-IF, WHQL, EN/IEC 60601-1, IP66/NEMA4X

**Ergonomic compliance** ANSI HFS 100, ISO 9241-4, and TUVGS

### **HP PS/2 Optical Mouse**

**Dimensions** 1.56 x 2.44 x 4.61 in (H x L x W) 3.95 x 6.21 x 11.7 cm

Weight 4.44 oz

126 g

**Environmental Operating temperature** -32° to 104°F

0° to 40° C

Non-operating temperature -4° to 140°F

-20° to 60° C

**Operating humidity** 10% to 90%

(non condensing at ambient)

Non-operating humidity 10% to 90%

(non condensing at ambient)

**Operating shock** 40 g, 6 surfaces

Non-operating shock 80 g, 6 surfaces

**Operating vibration** 2 g peak acceleration

**Non-operating vibration** 4 g peak acceleration

**Drop** 80 cm height onto asphalt tile over concrete or equivalent, 5-drop

(out of box) in 5 direction except the cable face

Operating voltage 5 VDC ± 10%



**Electrical** 

### Technical Specifications - Input/Output Devices

**Power consumption** 100mA

**System consumption** PS/2 mini-din connector

ESD CE level 4, 15 kV air discharge

**EMI-RFI** Conforms to FCC rules for a Class B computing device

Microsoft PC99 - 2001 Functionally compliant

**Mechanical Resolution**  $400 \pm 20\%$  DPI

**Tracking speed** 10 in/s (25.4 cm/s) maximum

Acceleration 100 in/s/s (2.54 m/s/s)

**Switch actuation** 61 g nominal peak force

**Switch life** 3,000,000 operations (using Hasco modified tester)

Switch type Low force micro-switches

**Tracking mechanism life** 155 mi (250 km) at average speed of 10 in/s

Cable length 6 ft (1.8 m)

Microsoft PC99 - 2001 Mechanically compliant

Scroll wheel Width 8 mm

**Diameter** 1.01 in (25.6 mm)

**Maximum rotation speed** 48 rats/sec

Switch type Light force micro-switch

Switch life 1 million operations

Mechanical life Minimum 200,000 revolutions

Regulatory Approvals UL, CSA, FCC, CE Mark, TUV, TUV GS, VCCI, BSMI, C-Tick, MIC



### Technical Specifications - Input/Output Devices

### **HP USB Optical Mouse**

 Dimensions
 1.5 x 4.5 x 2.5 in

 (H x L x W)
 3.8 x 11.6 x 6.3 cm

Weight 0.27 lb

0.12 kg

Cable length 72.8 in

185 cm

**System requirements** Microsoft Windows 95, 98, 2000, Me, XP and Vista

Available USB port

#### **HP USB Laser Mouse**

Scroll Wheel 24

**Maximum Rotation Speed** 48 rats/sec

Switch Type Wheel

Switch Life Button - 3,000,000

Wheel - 1,000,000 times

Tilt switch - 500,000 times

**Environmental Operating Temperature** 32° to 104° F

0° to 40° C

Non-operating Temperature -4° to 140° F

-20° to 60° C

**Operating Humidity** 10% to 90%

(non-condensing at ambient)

Non-operating Humidity 20% to 80%

(non-condensing at ambient)

**Operating Shock** 40 g, six surfaces

Non-operating Shock 80 g, six surfaces

**Operating Vibration** 2-g peak acceleration

**Non-operating Vibration** 4-g peak acceleration

**Electrical Operating Voltage** + 5VDC ± 5%

**Power Consumption** 

MTBF > 150,000 hrs

**ESD** IEC-61000-4-2 criteria B, Contact discharge: +/- 4kV, Air

discharge: +/- 8kV



### Technical Specifications - Input/Output Devices

**EMI-RFI** FCC Class B

PC98 PC 99 Compliant

Mechanical Resolution 800dpi

**Tracking Speed** 25 cm/sec

**Acceleration** 0.5mm

**Switch Actuation** 0.6N (60gf)

Switch Life Button - 3,000,000

Wheel - 1,000,000 times

Tilt switch - 500,000 times

Cable Length 1850mm

PC98-99 PC99 compliant

**Regulatory Approvals** UL60950-1, UL 94, UL 746 (A-E), UL 796

TUV/GS: EN 60950-1, EN 60825-1

FCC Class B, UL 1950, cUL, TUV GS, CE, C-tick, VCCI, BSMI, RRL



### **Technical Specifications - Environmental Data**

### Eco-Label Certifications & declarations

This product has received or is in the process of being certified to the following approvals and may be labeled with one or more of these marks:

- US ENERGY STAR ®
- IT ECO declaration
- EPEAT Gold registered in the United States. See <a href="http://www.epeat.net">http://www.epeat.net</a> for registration status in your country.

Energy Consumption	115 VAC	230 VAC	100 VAC
Normal Operation	38.55 W	38.62 W	38.42 W
Sleep (Energy Star low power mode)	2.65 W	2.90 W	2.70 W
Off	0.93 W	1.12 W	0.92 W

#### **NOTE:**

Energy efficiency data listed is for an ENERGY STAR® compliant product if offered within the model family. HP computers marked with the ENERGY STAR® Logo are compliant with the applicable U.S. Environmental Protection Agency (EPA) ENERGY STAR® specifications for computers. If a model family does not offer ENERGY STAR® compliant configurations, then energy efficiency data listed is for a typically configured model.

Heat Dissipation*	115 VAC	230 VAC	100 VAC
Normal Operation	132 BTU/hr	132 BTU/hr	131 BTU/hr
Sleep	9 BTU/hr	10 BTU/hr	9 BTU/hr
Off	3 BTU/hr	4 BTU/hr	3 BTU/hr

<sup>\*</sup> Heat dissipation is calculated based on the measured watts, assuming the service level is attained for one hour.

#### Declared Noise Emissions (in accordance with ISO 7779 and ISO 9296)

System Fan Off	Sound Power (LWAd, bels)	Sound Pressure (LpAm, decibels)
Idle	3.7	28
Fixed Disk (random writes)	3.8	29

#### Batteries This battery(s) in this product comply with EU Directive 2006/66/EC

Batteries used in the product do not contain:

- Mercury greater the 5ppm by weight
- Cadmium greater than 10ppm by weight

Battery size: CR2032 (coin cell)



### Technical Specifications - Environmental Data

#### Battery type: Lithium

#### **Additional formation**

- This product is in compliance with the Restrictions of Hazardous Substances (RoHS) directive – 2002/95/EC.
- This HP product is designed to comply with the Waste Electrical and Electronic Equipment (WEEE) Directive – 2002/96/EC.
- This product is in compliance with California Proposition 65 (State of California; Safe Drinking Water and Toxic Enforcement Act of 1986).
- This product is in compliance with the IEEE 1680 (EPEAT) standard at the Gold where HP registers commercial desktop products. See <a href="http://www.epeat.net">http://www.epeat.net</a> for registration status in your country.
- Plastics parts weighing over 25 grams used in the product are marked per ISO 11469 and ISO1043.
- This product contains 4.62% post consumer recycled plastic (by wt.)
- This product is 93.7% recyclable when properly disposed of at end of life.

#### **Packaging Materials**

- External:
  - Corrugated 1966 g
- Internal:
  - O Polyethylene low density foam 154 g
- The corrugated packaging material contains at least 38.38% recycled content.
- The Polyethylene low density Foam packaging material contains at least 60.42% recycled content.

#### **RoHS Compliance**

Hewlett-Packard is committed to compliance with all applicable environmental laws and regulations, including the European Union Restriction of Hazardous Substances (RoHS) Directive. HP's goal is to exceed compliance obligations by meeting the requirements of the RoHS Directive on a worldwide basis. By July 1, 2006, RoHS substances will be virtually eliminated (virtually = to levels below legal limits) for all HP electronic products subject to the RoHS Directive, except where it is widely recognized that there is no technically feasible alternative (as indicated by an exemption under the EU RoHS Directive).

#### **Material Usage**

This product does not contain any of the following substances in excess of regulatory limits (refer to the HP General Specification for the Environment at:

http://www.hp.com/hpinfo/globalcitizenship/environment/supplychain/gen\_specifications.html):

- Asbestos
- Certain Azo Colorants
- Certain Brominated Flame Retardants may not be used as flame retardants in plastics
- Cadmium
- Chlorinated Hydrocarbons
- Chlorinated Paraffins
- Formaldehyde
- Halogenated Diphenyl Methanes
- Lead carbonates and sulfates
- Lead and Lead compounds
- Mercuric Oxide Batteries
- Ozone Depleting Substances
- Polybrominated Biphenyls (PBBs)
- Polybrominated Biphenyl Ethers (PBBEs)
- Polybrominated Biphenyl Oxides (PBBOs)



### Technical Specifications - Environmental Data

- Polychlorinated Biphenyl (PCB)
- Polychlorinated Terphenyls (PCT)
- Polyvinyl Chloride (PVC) except for wires and cables, and certain retail packaging has been voluntarily removed from most applications.
- Radioactive Substances
- Tributyl Tin (TBT), Triphenyl Tin (TPT), Tributyl Tin Oxide (TBTO)
- Nickel finishes that release greater than 0.5 micro-grams/cm<sup>2</sup>/week, measured according to EN 1811:1998, are not used on any product surface designed to be frequently handled or touched by users.

#### **Packaging**

HP follows these guidelines to decrease the environmental impact of product packaging:

- Eliminate the use of heavy metals such as lead, chromium, mercury and cadmium in packaging materials.
- Eliminate the use of ozone-depleting substances (ODS) in packaging materials.
- Design packaging materials for ease of disassembly.
- Maximize the use of post-consumer recycled content materials in packaging materials.
- Use readily recyclable packaging materials such as paper and corrugated materials.
- Reduce size and weight of packages to improve transportation fuel efficiency.
- Plastic packaging materials are marked according to ISO 11469 and DIN 6120 standards.

## End-of-life Management and Recycling

Hewlett-Packard offers end-of-life HP product return and recycling programs in many geographic areas. To recycle your product, please go to: <a href="http://www.hp.com/go/reuse-recycle">http://www.hp.com/go/reuse-recycle</a> or contact your nearest HP sales office. Products returned to HP will be recycled, recovered or disposed of in a responsible manner.

The EU WEEE directive (2002/95/EC) requires manufacturers to provide treatment information for each product type for use by treatment facilities. This information (product disassembly instructions) is posted on the Hewlett Packard web site at: <a href="http://www.hp.com/go/recyclers">http://www.hp.com/go/recyclers</a>. These instructions may be used by recyclers and other WEEE treatment facilities as well as HP OEM customers who integrate and re-sell HP equipment.

#### Hewlett-Packard Corporate Environmental Information

For more information about HP's commitment to the environment:

Global Citizenship Report

http://www.hp.com/hpinfo/globalcitizenship/gcreport/index.html

Eco-label certifications

http://www.hp.com/hpinfo/globalcitizenship/environment/productdesign/ecolabels.html

ISO 14001 certificates:

http://www.hp.com/hpinfo/globalcitizenship/environment/operations/envmanagement.html

Copyright © 2012 Hewlett-Packard Development Company, L.P.

All rights reserved. Microsoft, Windows, Windows 7, and Windows Vista are registered trademarks or trademarks of Microsoft Corporation in the U.S. and/or other countries. Intel, Core, and Pentium are registered trademarks or trademarks of Intel Corporation in the U.S. and/or other countries. Bluetooth is a registered trademark of Bluetooth SIG, Inc., in the U.S. and other countries. All other product names mentioned herein may be trademarks of their respective companies.

The information contained herein is subject to change without notice and is provided "as is" without warranty of any kind. The warranties for HP products are set forth in the express limited warranty statements accompanying such products. Nothing herein should be construed as constituting an additional warranty. HP shall not be liable for technical or editorial errors or omissions contained herein.



**Technical Specifications - Environmental Data** 

